



Basin Oil Pty Ltd ABN 36 000 628 017 (A wholly owned subsidiary of OMV Australia Pty Ltd)

> Level 29, 44 St Georges Tce Perth WA 6000

> > Tel: (61 8) 9223 5000 Fax: (61 8) 9223 5004

PERMIT VIC/L21 OFFSHORE GIPPSLAND BASIN VICTORIA AUSTRALIA

PATRICIA-2

WELL COMPLETION REPORT INTERPRETIVE DATA

VOLUME 2

July, 2003

CONFIDENTIAL



PERMIT VIC/L21 OFFSHORE GIPPSLAND BASIN VICTORIA **AUSTRALIA**

PATRICIA-2

WELL COMPLETION REPORT **INTERPRETIVE DATA**

VOLUME 2

July, 2003

CONFIDENTIAL

DISTRIBUTION LIST

OMV Australia Pty Ltd Library, Perth OMV Australia Pty Ltd Exploration Department, Perth OMV Aktiengesellschaft Santos Ltd Diamond Gas Resources Pty Ltd Department of Primary Industries, Victoria Geoscience Australia

Reviewed by

Date

20/08/03

i

Operations Geologist

Approved by

Exploration Manager

Date

030819Patricia-2_WCR_Interp_Final_JR

PATRICIA-2

WELL	PATRICIA-2	SPUD	16:00 hrs, 20 th June 2002
WELL TYPE	Horizontal Development	TD REACHED	01:00 hrs, 28 th June 2002
BLOCK/LICENCE	VIC/L21	RIG RELEASE	00:45 hrs, 9 th July 2002
RIG	Ocean Bounty	COMPLETION	Sand screen from 896.9 mMDRT (-677.0 mTVDSS) to 1384.5 mMDRT (-676.5 mTVDSS)
WATER DEPTH	52.5 m (LAT)	STATUS	Suspended production well
RT	25.0 m	TRAP TYPE	Fault bounded anticline
TD	1385.0 mMDRT (-676.5 mTVDSS)	OPERATOR	Basin Oil Pty Ltd (A wholly owned subsidiary of OMV Australia Pty Ltd)
		•	
SURFACE LATITUDE	38° 01' 39.95" S	SURFACE Y coord	5 790 098.7 mN
SURFACE LONGITUDE	148° 26' 57.78" E	SURFACE X coord	627 207.7 mE
HEEL Y Co-ord	5 789 889.1 mN	TOE Y Co-ord	5 789 566.5 mN
HEEL X Co-ord	626 942.6 mE	TOE X Co-ord	626 533.0 mE
SEISMIC REFERENCE	Surface: Inline 403, Xline 3688 Objective: Inline 417, Xline 3552 (Baleen 3D 2000)	Spheroid/Datum ZONE	ANS/AGD66 AMG Zone 55 S (CM 147°East)

WELL CONSTRUCTION

HOLE SIZE	CASING SIZE	SHOE DEPTH	TYPE	LOT
mm (inch)	mm (inch)	mRT (mTVDSS)		sg
915 (36)	762x509 (30x20)	111.5 (-86.5)	X-52	N/A
444 (17 ½)	340 (13 3/8)	327.0 (-301.0)	K55	1.73 (FIT)
311 (12 ¼)	244 (9 5/8)	872.0 (-651.0)	L80	1.4 (FIT)
216 (8 ½)	168 (6 5/8)	1384.5 (-676.5)	Production liner (Excluder 2000 Sand Screen)	N/A

CORES

No cores were cut in Patricia-2.

MUD DATA

FEWD RUN	1	2	3
TYPE	Seawater/Hi vis	KCI/PHPA/GLYCOL	KCI/FLO-PRO
DENSITY (sg)	1.06	1.08	1.12
VISCOSITY(sec/qt)		54	60
FLUID LOSS(mptm)		5.6	4.8
рН		8.7	9.5
Rm (ohmm)		0.18/22.00 degC	0.10/19.4 degC
Rmf (ohmm_		0.12/22.00 degC	0.09/19.4 degC
Rmc (ohmm)		0.28/22.00 degC	0.06/19.4 degC
Chlorides (ppm)		35000	72000
KCI (%wt)		5	3
Glycol (%vol)		3	-

FEWD LOGS

LOG TYPE	RUN	INTERVAL mMDRT	HOLE SIZE
DGR/EWRP4/DM/DDS	1	111.5 – 334.0	444 mm (17 ½")
DGR/EWRP4/DM/DDS	2	334.0 - 884.0	311 mm (12 ¼")
DGR/EWRP4/SLD/CNP/PM	3	884.0 – 1385.0 (total depth)	216 mm (8 ½")

WIRELINE LOGS

No wireline logs were run in Patricia-2.

LWD LOG INTERPRETATION (Weighted Averages)

ZONE	INTERVAL (mRT)	THICKNESS (mMD)	NET PAY (mMD)	TOTAL POR AV (%)	AV Sw (%)
Gurnard	889.0 - 1363.0	474.0	404.4	39.0	Not calculated due to complex lithology
Formation					and severe gas effect

DRILL STEM TESTS

DST	Formation	Interval	Flow rate	Choke	GOR
1	Gurnard	Excluder 2000 Sand Screens from 896.9 mMDRT (-677 mTVDSS) to 1384.5 mMDRT (-676.5 mTVDSS)	28.2 MMscf/d	No choke, Max. Flow	N/A

FORMATION TOPS

AGE	FORMATION	MEASURED DEPTH mMDRT	SUBSEA mTVDSS	THICKNESS mTVT
Early Miocene	Gippsland Limestone - Seafloor	77.5	-52.5	575.7
Late Oligocene	Lakes Entrance Formation	721.4	-628.2	38.8
(Late) Middle Eocene	Latrobe Group – Gurnard Formation	819.4	-667.0	4.3
(Late) Middle Eocene	Top Subgrid 2 (Top porosity)	842.8	-671.3	3.8
(Late) Middle Eocene	Top Subgrid 3	958.6	-675.1	1.0
(Late) Middle Eocene	Top Subgrid 4 (down)	1060.8	-676.1	0.3
(Late) Middle Eocene	Top Subgrid 4 (up)	1168.2	-676.4	0.5
(Late) Middle Eocene	Top Subgrid 3 (up)	1290.8	-675.9	0.6
	Total Depth	1385.0	-676.5	-

BIOSTRATIGRAPHY

No biostratigraphic analysis was performed.

REMARKS

Patricia-2 was drilled as a horizontal Gurnard Formation gas development well within the Patricia gas field in permit VIC/L21. The main objectives of the well were to drill and complete a 500 m production interval. The well was tested over the interval 896.9 mMDRT (-677.0 mTVDSS) to 1384.5 mMDRT (-676.5 mTVDSS) and flowed 28.2 MMscf/d gas.

PATRICIA-2 INTERPRETIVE REPORT Volume 2

TABLE OF CONTENTS

WEI	LL INDEX CARD	ii
1.0	INTRODUCTION	1
	1.1 WELL SUMMARY	1
	1.2 VIC/L21 PRODUCTION LICENSE HISTORY	2
	1.3 REGIONAL STRUCTURE AND STRATIGRAPHY	3
2.0	STRATIGRAPHY	4
	Table 1 Predicted versus Actual Formation Tops	4
	Gippsland Limestone	5
3.0	STRUCTURE AND TRAP	14
4.0	HYDROCARBONS	15
	4.1 HYDROCARBON INDICATIONS WHILE DRILLING	15
	4.2 LOG ANALYSIS	15
	4.3 PRODUCTION TESTING	18
5.0	CONTRIBUTIONS TO GEOLOGICAL CONCEPTS	19
6.0	REFERENCES	20

List of Figures

	0	Following page
Figure 1	Patricia-2 Location Map	1
Figure 2	Completion Schematic – Subsurface	1
Figure 3	TRT Latched to Wellhead Connector Actuator	1
Figure 4	Hydraulic Piping Schematic	1
Figure 5	Regional Stratigraphy of the Gippsland Basin	4
Figure 6	Patricia-2 Predicted versus Actual Section	4
Figure 7	Top Gurnard Depth Structure Map	14
Figure 8	Gurnard Formation Reservoir Section	14

List of Tables

Table 1	Predicted vs Actual Formation Tops
Table 2	Summary of Petrophysical Analysis
Table 3	Summary of Core Data by Flow Unit, Patricia-Baleen Field

List of Appendices

Appendix 1	Stratigraphic Correlation Report – HSI (Horizontal Solutions International)
Appendix 2	Petrophysics Report
Annondur	DCT Internetation Depart (ONI)/

Appendix 3 DST Interpretation Report - OMV

List of Enclosures

- Enclosure 1 Patricia-2 Well Composite Log (1:500 scale) OMV
- Enclosure 2 Reservoir Cross Section (1:1000 scale) OMV
- Enclosure 3 1:500 Petrophysics Results Plot

1.0 INTRODUCTION

1.1 WELL SUMMARY

Patricia-2 was drilled in the offshore Gippsland Basin as a crestal horizontal gas development well on the Patricia gas field. The Patricia-Baleen development in permit VIC/L21 (Figure 1) lies approximately 570 km from Geelong and 280 km from Port Welshpool. The field is on the northern edge of the basin, between the Rosedale and Lake Wellington Faults. The offshore Patricia-Baleen gas production facilities are located in 50 to 60 m of water, 23 km south of the town of Orbost in south eastern Victoria. The Patricia-2 surface location was north west of Patricia-1 and the final bottom hole (toe) location was south west of Patricia-1.

The main objectives of the well were to drill and complete for commercial production, a 500 m section through the Gurnard Formation reservoir. The programme also called for the determination of well deliverability, pre-development reservoir pressures, flowing pressure data and the collection of representative gas samples. All of these requirements were achieved and the well was suspended as a gas producer, completing the planned subsurface development of the field. Completion schematics are included as Figures 2 to 4.

The Patricia-2 well was spudded at 16:00 hrs on the 20 June, 2002 in 52.5 m of water and was drilled to a total depth of 1385.0 mMDRT (-676.5 mTVDSS), which was reached at 01:00 hrs, 28 June, 2002. After the conductor had been installed and 444 mm (17 ½") hole had been drilled, the 340 mm (13 3/8") shoe was set at 327.0 mMDRT (-301.0 mTVDSS). A production well head was installed and successfully pressure tested before connecting the BOP's and marine riser. The 311 mm (12 ¼") hole was deviated from 334.0 mMDRT (-308.0 mTVDSS) to 884.0 mMDRT (-698.0 mTVDSS) (section TD). The last survey taken at 862.9 mMDRT (-675.3 mTVDSS) was 85.2 degrees with an azimuth of 229 degrees. The 244 mm (9 5/8") casing was installed with the casing shoe at 872.0 mMDRT (-651.0 mTVDSS). A 216 mm (8½") production section was drilled from 884.0 mMDRT (-698.0 mTVDSS) to a total depth of 1385.0 mMDRT (-676.5 mTVDSS). The average azimuth of the horizontal section is 232°.

The well penetrated the gas reservoir in the Middle to Late Eocene-aged Gurnard Formation at 819.4 mMDRT (-667.0 mTVDSS), some 4.7 m high to prognosis. Sub grid unit 2 (top porosity) was encountered 4.2 m high to prognosis and sub grid units 3 and 4 were intersected 4.4 m and 4.9 m high respectively. Sub grid unit 4 drilling up section was intersected 7.3 m high to prognosis and sub grid unit 3 (going up section) was drilled at 1290.8 mMDRT (-675.9 mTVDSS), 3.6 m high to prognosis.

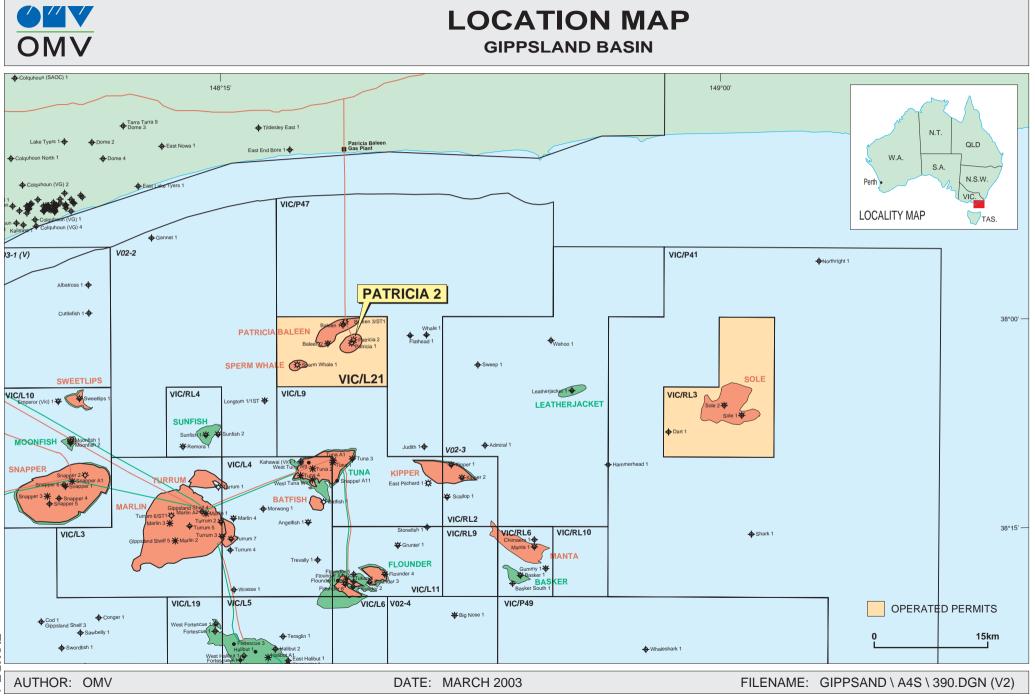
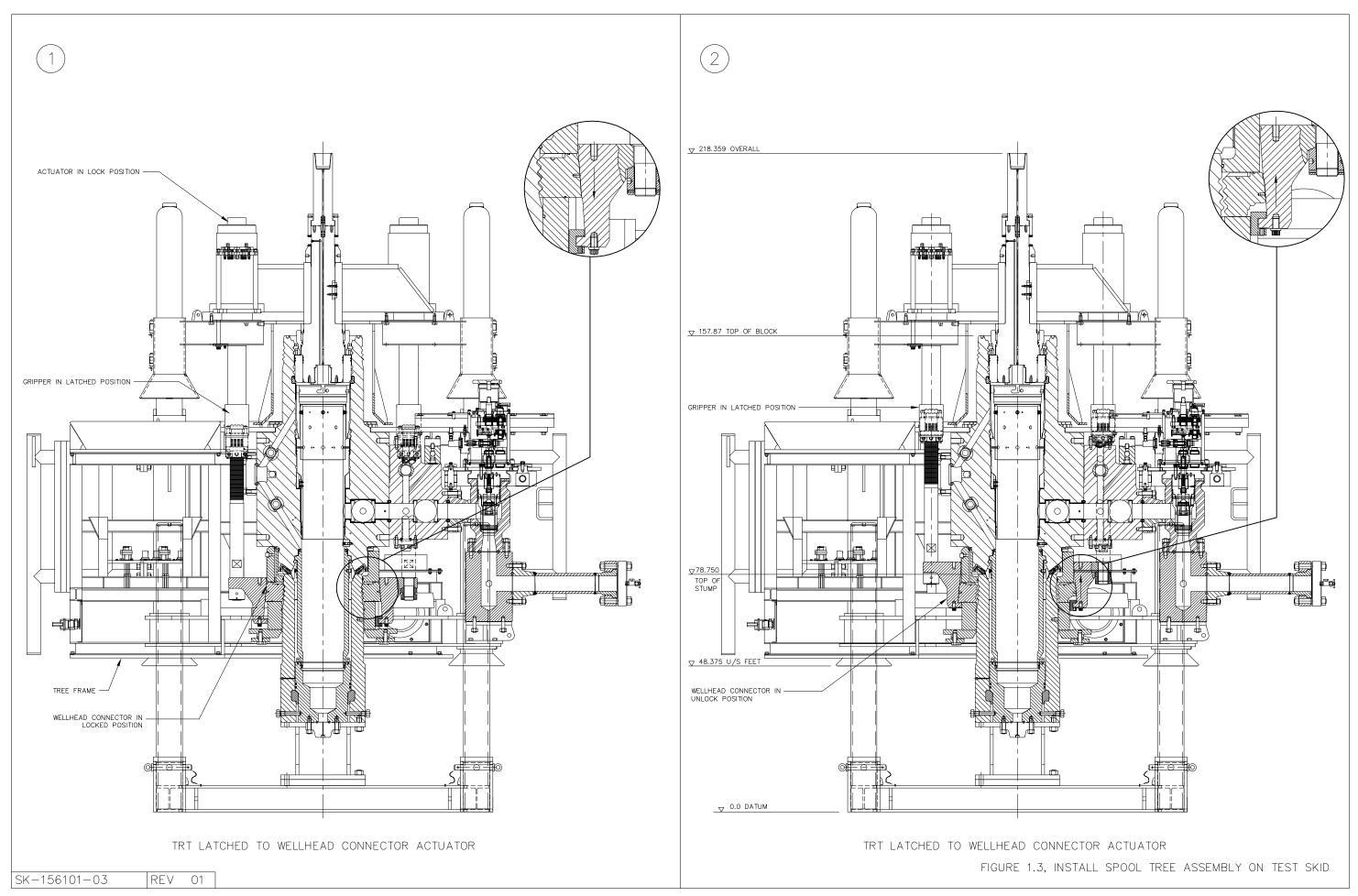


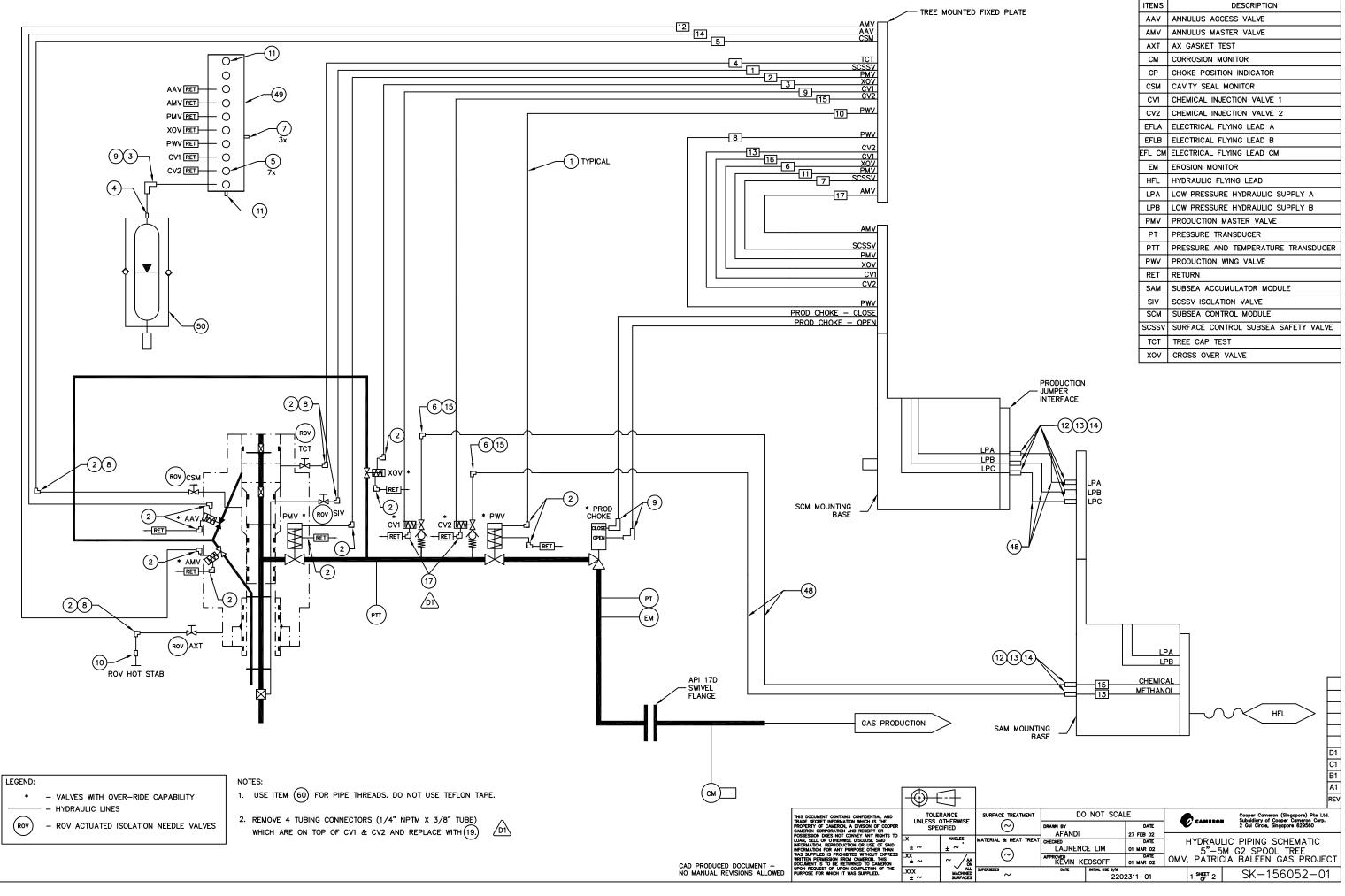
FIGURE -

Patricia 2 Final Well Completion.

				Elevation.
				0m Rotary Table
			LAT	25m MDRT
ID. Inches 4.795	OD. Inches 17.760	Part No		77.5m MDRT
4.795 4.892	5.500		Tubing hanger X/O pup joint 1.5m x 5-1/2* 17ppf 13or L-80. New vam pin x NK-3SB pin	
4.892	6.050		30" x 20" Casing shoe X/O pup joint 1.5m x 5-1/2" 17ppf 13cr L-80. NK-3SB box x New Vam pin	111.5m MDRT
4.892 4.562	6.075 8.375	H824834511	flow coupling 2.0m x 5-1/2" 17ppf 13cr L-80. New Vam box x pin TRSSV. 5-1/2" 17ppf 13cr L-80. New Vam box x pir	149.36m MDRT
4.892 12.415	6.075 13.375		flow coupling, 1.5m x 5-1/2" 17ppf 13cr L-80. New Vam pin x pin X/O pup joint 1.5m x 5-1/2" 17ppf 13cr L-80. New Vam box x NK-3SB pin	
4.892	6.050		5-1/2", 17ppf NK-3SB 13 Cr L-80 Tubing	
			Z 13-3/8" Casing Shoe	327m MDRT. 320m TVD
8.681	9.625		<9-5/8" x 47 ppf Casing	
0.001	0.020			
4.892	6.05	H45761	X/O pup joint 1.5m x 5-1/2" 17ppf 13cr L-80. NK-3SB box x New Vam pir	
4.892	6.75	H45750	flow coupling, 2.0m x 5-1/2" 17pp1 13ct E-80. New Van box x pir	
			20 ft Upper Polished bore receptical	842.76m MDRT, 701m TVD. Top of Liner
7.750 8.315	4.895 7.750	H297-50-1514	Seal assembly W/ 3 sets of seals.5-1/2" 17ppf 13cr L-80. New Vam bo:	845.54m. Bottom Seal unit
8.315	6.184	H296-35-0008	7" x 9-5/8" Liner hanger W/ integral packe	850.410m. Centre of Liner Element
		H441-69-7500	Indexing mule shoe Centre of Liner slips	851.41m. Centre of Liner slips
			X/O, Pup Joint.7" 29ppf 13Cr L-80 New Vam box x 29ppf Vam Top HT pir	
			7" x 29ppf Casing 13Cr L-80 Vam Top HT box x pin thread	
			9-5/8" Casing shoe.	872m MDRT @ 90 Deg.676mTVD
			X/O, Pup Joint x 2.9m.7" 29ppf 13Cr L-80 Vam Top HT box x 7" 29ppf New Vam pin X/O, 7" 29ppf 13Cr New Vam box x 6-5/8" Fox K pin (Top Sand Screen)	896.91m MDRT. 702m TVD. Top of SS
				636.9 m MDR1. 702m 1VD. 10p of 55
			6.625" OD. 24 ppf. 13Cr 110 Micron weave.Excluder Sand screens. Fox K box x pin	
			6.625° OD. 24 ppf. 13Cr 110 Micron weave.Excluder Sand screens. Fox K box x pin	
			0.023 OD. 24 ppl. 1301 FT0 microli weave. Excluder Sand Screens. For K box x pin	
			8-1/2" Open hole	
5.920	7.450	H486-90-6F27	6.625" OD. 24 ppf. Excluder Sand screens. Fox K box x pin	
0.007	0.007	11401 01 01	Pup joint 6-5/8" 24ppf Fox K box x pir	
2.992	6.625	H494-01-6142	X/O.13Cr 6.625", 24ppf Fox K box x 3-1/2" 9.2ppf SLHT pin O-ring seal sub for Slick stinger. 3-1/2" 9.2ppf, 13Cr SLHT box x pir	
2.992 2.992	3.500 3.500	H485-35-3566 H494-07-7487	Pup Joint. 3-1/2" 9.2ppf, 13Cr SLHT box x pin	
2.002	3.500	H487-36-3511	GPV set shoe.3-1/2" 9.2ppf SLHT box	1384.51m MDRT @90 Deg.701m TVD
2.500	0.000			







ΙΔ	TF
ᇅ	

ITEMS	DESCRIPTION
AAV	ANNULUS ACCESS VALVE
AMV	ANNULUS MASTER VALVE
AXT	AX GASKET TEST
СМ	CORROSION MONITOR
CP	CHOKE POSITION INDICATOR
CSM	CAVITY SEAL MONITOR
CV1	CHEMICAL INJECTION VALVE 1
CV2	CHEMICAL INJECTION VALVE 2
EFLA	ELECTRICAL FLYING LEAD A
EFLB	ELECTRICAL FLYING LEAD B
EFL CM	ELECTRICAL FLYING LEAD CM
EM	EROSION MONITOR
HFL	HYDRAULIC FLYING LEAD
LPA	LOW PRESSURE HYDRAULIC SUPPLY A
LPB	LOW PRESSURE HYDRAULIC SUPPLY B
PMV	PRODUCTION MASTER VALVE
PT	PRESSURE TRANSDUCER
PTT	PRESSURE AND TEMPERATURE TRANSDUCER
PWV	PRODUCTION WING VALVE
RET	RETURN
SAM	SUBSEA ACCUMULATOR MODULE
SIV	SCSSV ISOLATION VALVE
SCM	SUBSEA CONTROL MODULE
SCSSV	SURFACE CONTROL SUBSEA SAFETY VALVE
TCT	TREE CAP TEST
xov	CROSS OVER VALVE

Analysis of LWD gamma ray, resistivity, neutron and density logs indicated that Patricia-2 intersected a gross gas bearing interval from 889.0 to 1363.0 mMDRT (thickness 474.0 m) with net pay of 404.4 m (85.3%). Average log-derived total porosity in the intersected pay section (sub grids 2, 3 and 4) is 39.0%.

Structural dip interpretation and correlations from HSI (Horizontal Solutions International-Appendix 1 of this report) indicate the Lakes Entrance Formation has dips varying from 11 degrees north to 7 degrees south. The interpreted dip across the deepest 5 m of the Lakes Entrance Formation and top 2 m of Gurnard Formation is 2.3 degrees to the north. Dips in the Gurnard Formation sub grid units vary from 1.5 to 4.5 degree north to south and were close to expectations, confirming the robustness of reservoir geometry.

High gas readings were recorded while drilling through the reservoir from 819.4 to 1385.0 mRT with a maximum total gas of 12.5% occurring at 843.0 mMDRT. No hydrocarbon fluorescence was observed.

A 168 mm (6 5/8") production liner was installed, consisting of "Excluder 2000" sand screens and 140 mm (5 1/2") completion tubing was landed for the completion. The well was then tested at a maximum flow of 28.2 MMscf/d before being suspended. Anchors were pulled and the rig was released at 00:45 hrs, 9th July, 2002.

Analysis of pressure data indicates an effective horizontal permeability of 108 to 118 mD. Deliverability analysis yielded an estimated stabilised absolute open flow (AOF) potential of 157 MMscf/d, similar to Baleen-3 and better than the initial production performance predicted from the 2001 reservoir simulation modelling.

1.2 VIC/L21 PRODUCTION LICENSE HISTORY

A summary of the exploration history prior to the year 2000 may be referred to in the Baleen-2 Interpretive Well Completion Report.

In late 1999, OMV gained full control of Cultus Petroleum NL and acquired a 100% interest in the Patricia-Baleen retention lease VIC/RL5. The commerciality of the Patricia-Baleen development followed the drilling of the Baleen-2 appraisal well in October 1999.

A 3D seismic survey covering 85 square kilometres full fold data was recorded over the Patricia and Baleen fields in January 2000. Sail-line spacing is 12.5 metres with each 3D line having a

12.5 metre group spacing. After processing, a 3D migrated data set was generated with a 6.25 metre inline and 12.5 metre crossline grid spacing.

The recording of the 3D seismic survey provided confidence in determining the reserves for the Patricia Field as a clear gas/water contact; this is evident on seismic data across the field. A hydrocarbon/water contact had not been identified in the discovery well. Patricia-1 drilled in 1987 contained gas down to -718 mSS and mapping of the 2000 3D data indicated that gas extends down to some -728 mSS, the mapped spill point.

The VIC/RL5 retention lease was converted to a production license on 27th December 2001 when VIC/L21 was awarded. Santos Limited and Diamond Gas Resources Pty Ltd entered the license participation in April 2002 and May 2001 respectively. In May-June, 2002 the first development well, Baleen-3/ST1 was drilled and flowed 27.1 MMscf/d of gas from the Gurnard Formation Reservoir. Patricia-2 was the second development well and completed the combined development of the 2 fields.

1.3 REGIONAL STRUCTURE AND STRATIGRAPHY

Refer to the Baleen-2 Interpretive Well Completion Report for details on the regional structure and stratigraphy of this area.

2.0 STRATIGRAPHY

A generalised stratigraphic column for the basin is included as Figure 5.

Predicted vs actual stratigraphic tops are presented in Table 1 and Figure 6 and were defined using a combination of lithologic descriptions from cuttings (refer to Appendix 3 - Basic Data Report), LWD logs and drilling data from the well.

Three LWD runs were made in Patricia-2. The first and second comprised GR-Resistivity and were recorded from 111.5 mMDRT to 334.0 mMDRT and 334.0 to 884.0 mMDRT respectively. The last was a GR-Resistivity-Density-Neutron from 884.0 to 1385.0 mMDRT. These logs were used for correlation to nearby wells to select formation boundaries and interpret lithologies. Refer to the composite well log in Enclosure 1.

A geological model dividing the Gurnard Formation reservoir into a series of sub grids numbered from top to bottom and based on rock properties was established from the vertical offset wells prior to drilling the horizontal wells. This model provided the roadmap by which the horizontal sections were steered using a true stratigraphic position technique. The technique proved most effective with conformable layering, only very small scale faulting, consistent thicknesses and sufficient gamma character contrast allowing a detailed knowledge of true stratigraphic position at all times. The report providing details of the true stratigraphic position determination is provided as Appendix 1 of this report.

Most horizons were penetrated slightly higher than prognosed and well within the accuracy of prediction from seismic and the pre-drill geological model. The exception is the Lakes Entrance Formation, which usually has a gradational boundary with the Gippsland Limestone and is usually not a strong seismic reflector.

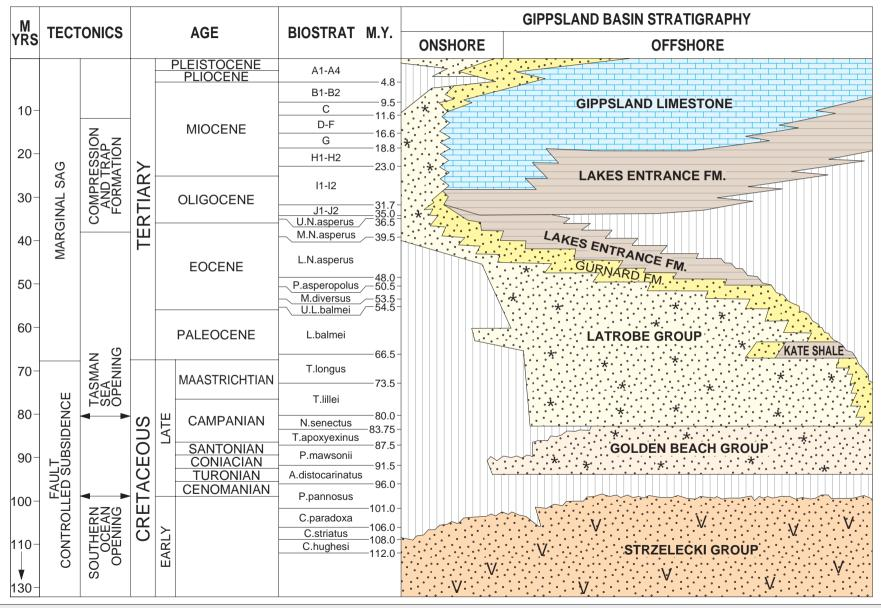
	PREDICTED		DIFFERENCE			
FORMATION TOPS	DEPTH (mTVDSS)	DEPTH (mRT)	DEPTH (mTVDSS)	THICKNESS (mTVT)	(m)	High/ Low
Gippsland Limestone - Seafloor	-51.0	77.5	-52.5	575.7	1.5	L
Lakes Entrance Formation	-611.0	721.4	-628.2	38.8	17.2	L
Latrobe Group – Gurnard Formation	-671.7	819.4	-667.0	4.3	4.7	Н
Top Subgrid 2 (Top porosity)	-676.5	842.8	-671.3	3.8	4.2	Н
Top Subgrid 3	-679.5	958.6	-675.1	1.0	4.4	Н
Top Subgrid 4 (down)	-681.0	1060.8	-676.1	0.3	4.9	Н
Top Subgrid 4 (up)	-683.7	1168.2	-676.4	0.5	7.3	Н
Top Subgrid 3 (up)	-679.5	1290.8	-675.9	0.6	3.6	Н
Total Depth	-685.0	1385.0	-676.5	-	8.5	Н

Table 1 Predicted versus Actual Formation Tops

Note: See Appendix 1 'Stratigraphic correlation report' for details of the sub grid zonation



GIPPSLAND BASIN GENERALISED STRATIGRAPHY



AUTHOR: OMV

DATE: JANUARY 2002

FILENAME: GIPPSLAND \ A4S \ 29.DGN



PATRICIA-2 PREDICTED vs ACTUAL SECTION

Predicted Section

Actual Section

DEPTH	A	GE	ST	TRATIGRAPHIC UNIT	TWT	DEPTH	LITHOLOGY	OBJ.	TWT	DEPTH	LITHOLOGY	OBJ.	DESCRIPTION	CASING
(mTVDSS)	SYSTEM	SERIES	GROUP	FORMATION	(msec)	mRT (mTVDSS)	LITHOLOGY	UBJ.	(msec)	mRT (mTVDSS)	LITHOLOGY	UBJ.	DESCRIPTION	CASING
				SEA FLOOR		51.0				52.5				
- 100 - 200 - 300	TERTIARY	MIOCENE	SEASPRAY GROUP	GIPPSLAND LIMESTONE									Calcarenite, Calcilutite, and Marl	762x609 mm csg @86.5m TVDSS 340mm csg @301m TVDSS
- 400 - 500 - 600	I		SEA			611.0							Calcareous Claystone, minor Marl	
_			~~~~~	LAKES ENTRANCE FM GURNARD FM	~~~~	(682.2) 671.7 (834.9)		~~~~~~~~~~~~~~~~~~~~~~~~~~~~~~~~~~~~~~~	~~~~~~~~~~~~~~~~~~~~~~~~~~~~~~~~~~~~~~~	628.2 (721.4) 667.0 (819.4)		~~~~	Calcareous Claystone, Marl and Glauconitic Sst Silty Sandstone,	244mm csg @655m TVDSS
- 700 		EOCENE	GROUP			685.0 (1396.5)				676.5 (1385.0)	TD		Silty Sandstone, Sandy Siltstone and Siderite	168mm production liner from 677 - 776.5n TVDSS
-800			LATROBE GROUP											
-900														
_ _1000														
	HOR:		IV		TE	JUNE	2003		FII F		GIPPSLA	ND \	VICL21 \ A4S \ 397.	DGN

Gippsland Limestone

Tertiary (Early Miocene)

77.5 (seafloor) to 721.4 mMDRT -52.5 (seafloor) to -628.2 mTVDSS Thickness: 643.9 m (576.1 mTVT)

Upper boundary pick: Seafloor

Lithology:

The shallowest ditch cuttings were collected at 334.0 mMDRT. Above this depth to the seafloor, based on gamma ray and drilling rate the Gippsland Limestone is expected to be similar to the cuttings described from 334.0 to 407.0 mMDRT.

From 334.0 mMDRT to 721.4 mMDRT the lithology comprises:

Argillaceous Calcilutite: white to very light grey, light bluish grey, light olive grey, very soft, amorphous, sticky in part, 10 to 15% fossil fragments, 10 to 25% siliceous clay content, 10 to 20% calcisilt, trace fine dark green glauconite.

with interbedded Argillaceous Calcisiltite: white to very light grey, light bluish grey, light olive grey, very soft to soft, amorphous, 10 to 15% fossil fragments (coral debris, bryozoa, spicules, shell fragments, forams), 15 to 30% siliceous clay content, trace to 10% very fine to fine calcite grains, trace fine dark green glauconite.

and interbedded Calcilutite: very light to light medium grey, light to medium olive grey, soft, dispersive in parts, amorphous, trace to 5% fossil fragments and forams, 15 to 20% siliceous clay content, 5 to 10% calcisilt, trace very fine dark green glauconite.

Becoming mainly Marl near the base of the interval: light grey, light to medium olive grey, minor dark grey, soft, amorphous to blocky, 5 to 10% fossil fragments and forams, 20 to 40% siliceous clay content, trace to 5% calcisilt, trace to 5% fine to medium dark green glauconite, trace disseminated and nodular pyrite. Grades to calcareous claystone.

Calcimetry: From 334.0 to 590.0 mMDRT calcite ranged from 49 to 89% and averaged 63%. Below 590.0 mMDRT the calcite content ranged from 46 to 72% and averaged 53%. No dolomite was recorded.

- Drilling characteristics: From 111.5 to 334.0 m the rate of penetration (ROP) was highly variable, (indicating the interbedded nature of the section), and ranged from 30 to 180 m/hr and averaged approximately 50 m/hr. From 334.0 to 496.0 m the drill rate ranged from 5 to 110 m/hr and averaged 20 m/hr. From 496.0 to 721.0 m the drill rate was 2 to 80 m/hr and averaged 17 m/hr.
- Hydrocarbon shows: No significant gas and no fluorescence were recorded over the interval 334.0 to 721.0 mMDRT.

Lakes Entrance Formation

Tertiary (Late Oligocene) 721.4 to 819.4 mMDRT -628.2 to -667.0 mTVDSS Thickness: 98.0 m (38.8 mTVT)

Upper boundary pick: The top of the Lakes Entrance Formation is marked by an increase in gamma ray from 60 to 80 API with no change in resistivity. The lithology becomes dominated by calcareous claystone with lesser marl and fine grained limestone.

Lithology: This unit is characterised by calcareous claystone with interbedded marl and rare argillaceous calcisiltite and "greensand" near the base of the interval

Calcareous Claystone: light to medium greyish brown, light grey, light brownish yellow in parts, soft, amorphous to blocky, 15 to 30% micrite, nil to 5% calcisilt, 1 to 10% fine to medium dark green glauconite, trace to 5% siderite (?) nodules.

Marl: light grey, light to medium olive grey, minor dark grey, soft, amorphous to blocky, trace to 5% fossil fragments and forams, 25 to 45% siliceous clay content, trace to 5% calcisilt, 1 to 3% fine to

medium dark green glauconite, trace disseminated and nodular pyrite. Grades to calcareous claystone.

Glauconitic Sandstone ("Greensand"): medium to very dark green, firm, soft in parts, very fine to medium glauconite grains.

Argillaceous Calcisiltite: very light to medium grey, light to medium olive grey, soft to occasionally firm, blocky, trace to 5% fossil fragments, 15 to 25% siliceous clay content, 10 to 15% fine grained calcite & recrystallised grains, trace very fine dark green glauconite, trace disseminated and nodular pyrite, grades to calcarenite.

- Calcimetry: Calcimetric values are lower than the Gippsland Limestone, ranging from 28 to 64% and averaging 36%.
- Drilling characteristics: The ROP is non diagnostic and varies from 10 to 50 m/hr.
- Hydrocarbon shows:No significant gas or fluorescence shows.Total gas ranged from0.06 to 0.26% and comprised entirely methane.

Latrobe Group Gurnard Formation Tertiary (Late Middle Eocene)

819.4 to 1385.0 mMDRT (TD) -667.0 to -676.5 mTVDSS Thickness: 565.6 m (9.5 mTVT)

The Gurnard Formation reservoir is subdivided into a number of OMV-named informal sub grid units:

Gurnard Formation	
(Upper Unit)	819.4 to 842.8 mMDRT
	-667.0 to -671.3 mTVDSS
	Thickness: 23.4 m (4.3 mTVT)
Upper boundary pick:	The top pick is an increase in resistivity from 2 to 3 ohmm and
	an initial decrease in gamma ray from 130 to 115 API. The

lithology changes to a mainly very fine grained silty sandstone and minor calcareous claystone

Lithology:The upper part of the Gurnard Formation is characterised by
silty sandstone with rare calcareous claystone at the top.

Silty Sandstone: light to dark yellowish brown, loose and friable, minor firm, clear to translucent quartz grains, very fine to fine, poorly to moderately sorted, 15 to 25% quartz silt, 5 to 15% argillaceous content, 1 to 3% glauconite, trace to 3% mica, trace to 5% siderite nodules, trace multicoloured lithics, fair to good inferred porosity.

Calcareous Claystone: light to medium greyish brown, light grey, light brownish yellow, soft, firm in parts, 10 to 25% micrite, 5 to 10% calcisilt, 5 to 15% fine to medium dark green glauconite. Grades to claystone.

Drilling characteristics: ROP decreased at the top of the Gurnard from approx. 60 to 10 m/hr, reflecting the low porosity nature of the upper section.

Hydrocarbon shows: No hydrocarbon fluorescence was observed in this section or any of the Gurnard Formation.

There were no significant total gas changes until near the base of this interval at the top of the highly porous SG2.

Sub grid Unit 2 (Top Porosity)

842.8 to 958.6 mMDRT -671.3 to -675.1 mTVDSS Thickness: 115.8 m (3.8 mTVT)

Upper boundary pick: The top is based on correlation with the Baleen-1 and Patricia-1 Roxar 3D modelling tops. The ROP increases significantly from 20 to 100 m/hr reflecting the highly porous nature of the top. Lithology:

This sub grid unit comprises silty sandstone with generally very good porosity.

Massive Silty Sandstone: light to dark yellowish brown, greyish brown, loose and friable to hard cemented (siderite?) aggregates, clear to translucent quartz grains, very fine to fine, trace medium, poorly to moderately sorted, 15 to 30% quartz silt, 5 to 15% clay content, trace to 2% glauconite, trace to 1% mica, trace to 8% siderite nodules, trace multicoloured lithics, nil to trace forams, good to very good inferred porosity.

Log properties: In the 311 mm (12 ¼") section the gamma ray is relatively high, but steady between 110 to 150 API. The clay content is not as high as indicated by the gamma ray and the sands are more porous. The resistivity ranges from 9 to 15 ohmm and high porosities are indicated in the 311 mm (12 ¼") hole section by the resistivity curve separation. Washouts from 873.0 to 876.0 mMDRT, below the 244 mm (9 5/8") casing shoe, affect the LWD curves. Deeper in the unit, the density and neutron curves are highly erratic due to the gas effect, horizontal borehole and interbedded nature of the porous and non porous lithologies.

In the 216 mm (8 $\frac{1}{2}$ ") section gamma ray ranges from 110 to 150 API and averages approximately 120 API. The resistivity is 15 to 20 ohmm with some rare highly resistive bands of probable siderite cementation. The density is generally very low, from 1.85 to 2.1 g/cc with occasional hard bands with densities of 2.6 to 2.7 g/cc.

- Drilling characteristics: At the top of SG2, drill rate increases to 100 m/hr reflecting the high porosity of the sand and then has wide variation due to the interbedded siderite and silty sand layers.
- Hydrocarbon shows:The total gas values ranged from 0.12 to 12.47% with the
maximum of 12.47% occurring at the top of sub grid unit 2 at
843.0 mMDRT. The gas was very dry with methane being the

only constituent. Values of methane ranged from 1583 to 99532 ppm.

Sub grid Unit 3

958.6 to 1060.8 mMDRT -675.1 to -676.1 mTVDSS Thickness: 102.2 m (1 mTVT)

Upper boundary pick: The top of SG3 is placed at the base of a highly resistive siderite band equivalent to a marker horizon in the Baleen-1 and Patricia-1 wells.

Lithology: Silty Sandstone: light to dark yellowish brown, greyish brown, loose and friable to rare hard cemented (siderite?) aggregates, clear to translucent quartz grains, very fine to fine, trace medium, poorly to moderately sorted, sub angular to sub rounded, 15 to 25% quartz silt, 5% clay content, trace to 1% glauconite, trace to 1% mica, trace to 10% siderite nodules, trace multicoloured lithics, nil to trace forams, fair to good inferred porosity. Grading to sandstone

Log properties: The gamma ray and density characteristics over this interval are similar to the overlying unit, however the resistivity is somewhat higher and ranges from 15 to 30 ohmm.

Drilling characteristics: ROP is variable from 10 to 80 m/hr.

Hydrocarbon shows: The total gas values averaged 3.7% with a maximum of 7.2% at 1000 mMDRT. Methane is the only constituent.

Sub grid Unit 4 (down)

1060.8 to 1168.2 mMDRT -676.1 to -676.4 mTVDSS Thickness: 107.4 m (0.3 mTVT)

Upper boundary pick: Top is based on correlation with the Baleen-1 and Patricia-1 Roxar 3D modelling tops. Lithology: Massive Argillaceous Sandstone / Silty Sandstone: light to dark yellowish brown, medium greyish brown, 5 to 10% friable to hard cemented siderite aggregates, clear to translucent quartz grains, very fine to fine, trace medium, poorly to moderately sorted, angular to sub rounded, 20 to 30% quartz silt, 15 to 25% clay content, trace to 1% glauconite, trace to 1% mica, trace multicoloured lithics, trace nodular pyrite, fair inferred porosity.

Log properties: The gamma ray ranges from 110 to 150 API and averages approx 120 API. The resistivity is 15 to 20 ohmm with some localised highly resistive areas of probable siderite cementation. The density is generally very low from 1.8 to 2.1 g/cc up to 2.6 to 2.7 g/cc in the hard areas.

Drilling characteristics: Drill rate is variable from 10 to 80 m/hr.

Hydrocarbon shows:The total gas values averaged 3.3% with a peak of 6% at
1108.0 mMDRT. Methane is the only constituent..

Sub grid Unit 4 (up)

1168.2 to 1290.8 mMDRT -676.4 to -675.9 mTVDSS Thickness: 122.6 m (0.5 mTVT)

- Upper boundary pick: Based on correlation with the Baleen-1 and Patricia-1 Roxar 3D modelling tops
- Lithology: *Silty Sandstone:* light to dark yellowish brown, medium greyish brown, dominantly loose and friable, trace hard cemented (siderite?) aggregates, clear to translucent quartz grains, very fine to fine, moderately sorted, angular to sub rounded, 15 to 25% quartz silt, 10% clay content (suspect clay content being dispersed into mud system), trace to 1% glauconite, trace to 2% mica, trace to 2% siderite nodules, trace multicoloured lithics, trace nodular pyrite, fair to good inferred porosity.

Grading in parts to Sideritic Sandstone / Argillaceous Sandstone: common hard cemented (siderite?) aggregates, clear to translucent quartz grains, very fine to fine, rare medium, poor to moderately sorted, angular to sub rounded, 15 to 20% quartz silt, 15 to 30% argillaceous content (suspect clay content being dispersed into mud system), trace to 1% glauconite, trace to 1% mica, 15 to 25% siderite nodules, trace multicoloured lithics, trace nodular pyrite, fair inferred porosity.

Log properties: The gamma ray ranges from 110 to 150 API and averages approx. 125 API. The resistivity ranges from 10 to 20 ohmm with some localised highly resistive bands of probable siderite cementation. The density is generally higher than above and is 1.95 to 2.2 g/cc with densities of 2.6 to 2.7 g/cc in the hard areas.

- Drilling characteristics: Variable drill rate from 10 to 100 m/hr. Slower areas are siderite and or pyrite cemented.
- Hydrocarbon shows:The total gas values peaked at 7.95% at 1256 mMDRT.Methane is the only constituent.
- Sub grid Unit 3 (up)
 1290.8 to 1385.0 mMDRT

 -675.9 to -676.5 mTVDSS
 Thickness: 94.2 m (0.6 mTVT)

Upper boundary pick: Based on correlation with the Baleen-1 and Patricia-1 Roxar 3D modelling tops.

Lithology: *Massive Sandstone:* light to medium yellowish brown, medium greyish brown, dominantly loose and friable, clear to translucent quartz grains, very fine to fine, moderately sorted, angular to sub rounded, 10 to 15% quartz silt, 10% clay content (suspect clay content being dispersed into mud system), trace to 1% glauconite, trace to 2% mica, trace siderite nodules, trace multicoloured lithics, trace nodular pyrite, nil to trace forams, good inferred porosity. Grading in parts to argillaceous sandstone with 15 to 30% clay content, trace to 5% dark yellowish brown siderite nodules, fair to good inferred porosity.

Log properties: Resistivity and gamma ray as for above unit. Generally a low density range from 1.85 to 2.0 g/cc, however near the top of this unit density values locally rise to 2.7 g/cc.

Drilling characteristics: Variable drill rate from 10 to 100 m/hr.

Hydrocarbon shows:The total gas values averaged 2.6% and peaked at 4.65% at
1374.0 mMDRT and comprised entirely methane.

3.0 STRUCTURE AND TRAP

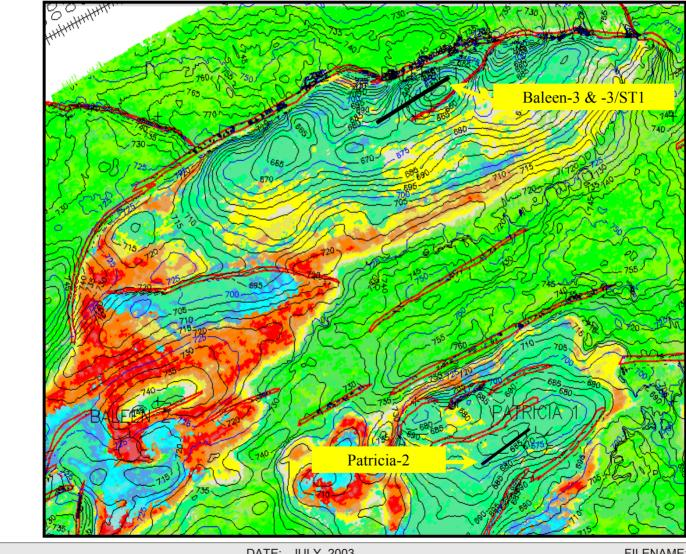
The Patricia and Baleen Gas Fields are located on the north eastern flank of the Gippsland Basin. The structure below the Lakes Entrance Formation is dominated by normal faults and tilted fault blocks. East-west wrench movement commenced during the Middle to Late Paleocene resulted in anticlinal structuring and reactivation of many of the normal faults as high angle reverse faults. The wrench movements continued into the Neogene when the Patricia and Baleen structures are interpreted to have developed. The gas accumulations are in elongate compressional anticlines with reverse fault closure to the north and are separated by a structural saddle. The Patricia-2 well was drilled on the crest of the south eastern culmination of the anticlinal structure (Figure 7).

Structural dip interpretations and correlations from HSI (Horizontal Solutions International), attached as Appendix 1, indicate the Lakes Entrance Formation to have dips varying from 11 degrees north to 7 degrees south. The dip in the basal 5 m of the Lakes Entrance Formation and top 2 m of the Gurnard Formation has been calculated to be 2.3 degrees north. Dips in the Gurnard Formation sub grid units varied from 1.5 to 4.5 degrees north to south as anticipated pre-drilling.

The top Gurnard and sub grid units 2, 3 and 4 of the Gurnard Formation were drilled as predicted and planned (Figure 8). The Gurnard was intersected 4.7 m high to prognosis. SG2, SG3 and SG4 were intersected 4.2 m, 4.4 m and 4.9 m higher respectively than prognosed. Drilling up section, the SG4 came in 7.3 m high and the SG3 was intersected 3.6 m high. Several possible small faults are interpreted across the wellbore (Appendix 1) but these are unlikely to have any significance with respect to reservoir performance. No significant changes to the pre-drill model for the Patricia structure are required as a result of the well intersections.

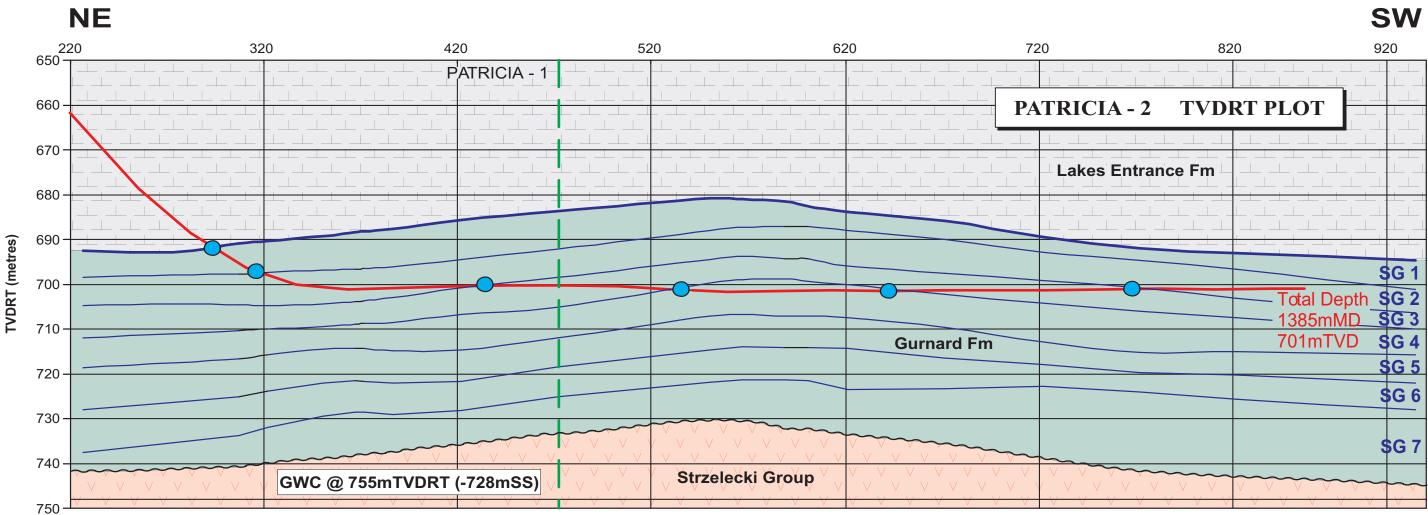



TOP GURNARD DEPTH STRUCTURE CONTOUR MAP & SEISMIC AMPLITUDES



DATE: JULY 2003

GURNARD FORMATION RESERVOIR (VERTICAL SECTION PLANE 235.62 DEGREES RELATIVE TO GRID NORTH))





4.0 HYDROCARBONS

4.1 HYDROCARBON INDICATIONS WHILE DRILLING

Low to moderate gas readings were recorded by BHI mudlogging equipment while drilling through the Gurnard Formation Reservoir. The variations were due to the mud overbalance and poor porosity encountered in low permeability zones.

The total gas values ranged from 0.12 to 12.47% with the maximum occurring at the top of sub grid unit 2 at 843.0 mMDRT. Methane was the only gas constituent and values ranged from 1583 to 99532 ppm.

No hydrocarbon fluorescence was observed during drilling of the Gurnard Formation. A strong gas effect is evident on the LWD neutron and density logs. No wireline pressures or sampling were attempted.

For details of gas detection, analysis and shows the Mudlog is available as Enclosure 1 of the Basic Data Volume and the final BHI Mudlogging Report comprises Appendix 4 of the Basic Data Volume.

4.2 LOG ANALYSIS

A petrophysical analysis was performed on LWD (recorded) logs from Patricia-2.

Due to the presence of severe gas effect on the density and neutron logs, the complex lithology (mica, glauconite, pyrite, siderite etc.) present within the formation, the basic nature of the logging tools and bedding effects in the horizontal section, a standard deterministic analysis was not possible. This was anticipated before the well was drilled and baseline resisitivity curves were recorded for future reference. The "quicklook" analysis graded the Gurnard Formation into sections of poor, average and good reservoir quality. See Appendix 2 for the Petrophysical Evaluation Report.

Apparent porosity (PHIX) was calculated from the density-neutron cross plot using the Bateman and Konen method and intervals were assigned a pay quality according to their position on the cross plot (Appendix 2). Samples showing strong gas effect were assigned "good pay" status, samples which showed a high density response indicative of siderite cemented horizons were assigned "non pay" status and the remainder were assigned "pay".

Between the interval 889.0 to 1363.0 mMDRT there was "good pay" net sand of 302.5 m (net to gross ratio of 63.8%) and average porosity of 40.4%. Other net sand considered "pay" was 102 m (net to gross ratio of 21.7%) and had an average apparent (total) porosity of 34.7%. Thus the total pay was 404.4 m and average apparent (total) porosity of 39% as detailed in Table 2 below.

Table 2	Summary of Petrophysical Analysis
---------	-----------------------------------

Top Interval	889.0 mMDRT
Bottom Interval	1363.0 mMDRT
Interval	Gurnard Formation
Gross Interval	474.0 mMD
Net pay	404.4 mMD
Average Apparent (total) porosity (%)	39
Average water saturation (%)	N/A due to complex mineralogy,severe gas effect and basic logging suite in horizontal hole with bedding effects.
Net / Gross ratio (%)	85.3

These results exceeded expectations as the average ambient core porosity for the entire Baleen-2 and Patricia-1 core is 32.1% (std dev 6.8%) and 33.9% (std dev 6.8%), respectively.

Prior to the 2002 development drilling program on the Baleen and Patricia fields, water saturations had been determined from Elan-plus log interpretations conducted on the Gurnard reservoir by Schlumberger and saturation/height functions determined during special core analysis.

Pre-development summary of core data by flow unit for calibration wells is shown below in Table 3.

Table 3 Summary of Core Data by Flow Unit, Patricia-Baleen Fleid					
	POROSITY		PERME	ABILITY	
	Baleen-2	Patricia-1	Baleen-2	Patricia-1	
GFU1 mean	na	na	na	na	
GFU2 mean	31.3	35.5	94.0	191.0	
GFU3 mean	36.0	36.0	251.0	379.0	
GFU4 mean	35.2	38.4	249.0	319.0	
GFU5 mean	24.9	28.8	28.0	135.0	
GFU6 mean	29.4	32.8	85.0	124.0	
GFU7 mean	35.7	35.6	167.0	51.0	
GFU8 mean	36.4	32.3	355.0	129.0	
GFU9 mean	na	32.6	na	101.0	
BZC mean	na	25.7	na	25.0	
Overal mean	32.1	33.9	162.0	42.0	
OverStandard	6.8	6.8	136.0	165.0	
Deviation					
BZC mean Overal mean OverStandard	na 32.1	25.7 33.9	na 162.0	25.0 42.0	

Table 3 Summary of Core Data by Flow Unit, Patricia-Baleen Field

Notes

Baleen-2 plugged with bias to reservoir rock

Patricia-1 plugged on rigid spacing - explains larger std. Dev observed for most P-1 GFU's

Of the total Gurnard Fm penetrated (143.5 m) there is 62.9 m (48.2%) recovered as core.

Upper part of GFU6 in B-2 more heavily cemented w/ siderite than at P-1

GFU's 3,4,7&8 are apparently the best quality, GFU6 improves at P-1 and B-1 (from logs)

The calibration of reservoir parameters for the Gurnard Formation had most recently been provided by the Elan-plus log interpretation of Baleen-2 with 11.2 m gross (10.6 m net) gas pay having 26% effective (29.7% total) porosity and 93.0 mD average log calculated permeability (N/G 86%) in the proven gas column (Patricia Baleen Geology and Petrophysics Review, August 2000).

Prior to the development of Patricia and Baleen, reservoir permeability was identified as the key parameter influencing both the quantum and rate of gas recovery. Significant variation in permeability values estimated from core, log and DST data suggested that it is one of the reservoir parameters known with least confidence. An estimation of permeability in Patricia-2 is provided in the following section, 4.3 Production Testing.

4.3 PRODUCTION TESTING

The gas reservoir was drilled and production testing was undertaken as planned (see Appendix 5 of the Patricia-2 Well Completion Report (Basic Data) for gas analyses).

The Patricia-2 well was production-tested between 3 and 5 July 2002 to clean the well up prior to suspension and to determine key well and reservoir parameters from the bottom hole pressure response. The test duration was 58 hours (excluding operational downtime and time waiting on daylight), compared with the pre-test programme of 52 hours. A short initial flow and pressure build-up was conducted to determine the static reservoir pressure prior to testing.

Extrapolation of the shut-in trend yielded an initial reservoir pressure of 7321.1 kPa (1,061.8 psia) at gauge reference depth of 892.0 mMDRT (-676.1 mTVDSS), some 37.9 kPa (5.5 psi) lower than the pressure regime established from wireline formation pressure testing of the Baleen-2 appraisal well in 1999. The pressure data tied exactly with the reservoir pressure gradient established from the Baleen-3 production test. The depletion is believed to be due to the effect on the regional aquifer pressure from continued production from the Bass Strait oil/gas fields. The well was beaned-up to maximum choke to promote effective clean-up of the entire horizontal production interval. A coiled tubing-conveyed temperature logging pass was conducted to investigate any potential flow anomalies within the horizontal section.

At maximum choke, a maximum flow rate of 28.2 MMscf/d was measured (upstream choke pressure of 4357.6 kPa (632 psia)) through the test separator. Well production was limited by both the restrictive presence of the coiled tubing string (maximum outer diameter 56 mm (2.2") at the gauges) inside the 140 mm (5.5") tubing (inner diameter 124 mm (4.892")) and the circuitous pipework route between the flowhead and the test separator. In addition, prevailing wind conditions required flow to the aft flare-boom, located on the opposite side of the rig to the test area and this caused additional pressure drops within the surface pipework.

Analysis of the final pressure build-up period yielded an estimated horizontal effective permeability of 118 mD, assuming the presence of a single fault close to the wellbore. Total skin of -1 was interpreted. Whilst high skin was expected due to brine losses to the formation and pressure drop through the sand-screens, it was interpreted that the negative pseudo-radial skin associated with horizontal well geometry offset this effect. Continuous completion brine production throughout the test indicated that clean-up had not finished prior to termination of the test. A pressure match of the entire test yielded an estimated horizontal effective permeability of 108 mD, in good agreement with the value derived from pressure build-up analysis. This estimate was used as a basis for deliverability calculations.

Deliverability analysis yielded stabilised absolute open-flow potential of 157 MMscf/d, similar to analysis of the Baleen-3 development well. Deliverability analysis indicated that the well should exceed initial production performance predicted from the 2001 reservoir simulation modelling study. The drawdown performance on test suggested that the reservoir pressure (and flowrate) may decline faster than Baleen-3 due to the smaller drainage volume associated with the interpreted near-wellbore fault.

Removing the effect of the coiled tubing from vertical lift performance, it was estimated that the well would flow at a maximum initial rate of 69 MMscf/d through the installed 140 mm (5.5") production tubing, assuming a minimum initial tubing-head pressure of 1723.8 KPa (250 psia).

For details of the production test please refer to the OMV DST interpretation report in Appendix 3.

5.0 CONTRIBUTIONS TO GEOLOGICAL CONCEPTS

The sequence encountered was as expected with only the top of the Lakes Entrance Formation significantly low to prognosis (17.4 m).

The top Gurnard was intersected 4.7 m high to prognosis and sub grid units 2, 3 and 4 of the Gurnard Formation were intersected 3.6 to 7.3 m higher than prognosed. These variations are not considered significant.

Log analysis confirmed that Patricia-2 intersected high quality gas sands in the Gurnard Formation. The interval 889.0 and 1363.0 m comprises "good pay" net sand of 302.4 m (N/G = 63.8%) with average apparent (total) porosity of 40.4% and poorer quality rock considered as "pay" comprised 102 m (N/G = 21.7%) and had an average apparent (total) porosity of 34.7%.

When both pay classifications are considered together, the interval from 889.0 to 1363.0 mMDRT (474.0 m) comprises net pay of 404.4 m (85.3%). Average apparent (total) log porosity in the pay interval is 39.0%. These results met or exceeded expectations as the average ambient core porosity for the Patricia-1 discovery well was 33.9%.

Structural dip interpretations and correlations from HSI (Horizontal Solutions International) indicate the Lakes Entrance Formation to have dips varying from 11 degrees north to 7 degrees south. The interpreted dip overlying the Gurnard Formation was 2.3 degrees north at 5 m above top Gurnard to 2 m below the Gurnard. Dips in the Gurnard Formation sub grid units varied from 1.5 to 4.5 degrees north to south and were according to expectations.

A 168 mm (6 5/8") production liner consisting of "Excluder 2000" sand screens and a 140 mm (5 1/2") completion tubing was landed. The well was tested over the interval 896.9 mMDRT to 1385.0 mMDRT and a maximum flow of 28.2 MMscf/d was recorded.

6.0 REFERENCES

PATRICIA-BALEEN GURNARD SEDIMENTOLOGICAL MODEL, BARBER, P.B., 2000: *Unpublished.*

BALEEN-2 WELL COMPLETION REPORT, 2002: Unpublished

PATRICIA BALEEN GEOLOGY AND PETROPHYSICS REVIEW, 2000: Unpublished.

PATRICIA-2 BASIS FOR WELL DESIGN AND EVALUATION PROGRAMME, 2002: Unpublished.

PATRICIA-2 DRILLING PROGRAMME, 2002: Unpublished



OMV Patricia #2 Gamma Ray/Resistivity/Bulk Density Log Interpretation Summary Horizontal Solutions International Richard A. Leach, Geologist

Intermediate Casing Interval

Gippsland Limestone:

Well interpretation of Gamma Ray (GR) and Resistivity data began at 140m MD, in the Gippsland Limestone, using the Patricia #1 log for correlation. Correlation of individual units in the Gippland Limestone interval was difficult, if not impossible due to stratigraphic variation, as supported by the differences seen between the Baleen #1 and Patricia #1 GR logs. However, there were a few good marker beds that provided good correlation at several levels within the formation, and the general character of the logs provided placement of the Patricia #2 section in a reasonable position, as seen on the Gamma Full Scale Chart. Amplitudes of both the GR and Resistivity responses compared favorably with the Patricia #1 offset logs throughout the section. While trying to accommodate some of the GR "markers", I was forced to use significant dips, but that is not unusual at inclinations less than 60° due to the trigonometry involved in calculations. Additionally, three intervals of missing section were interpreted within this interval. Stratigraphic variation can account for much of the interpreted high dips and the intervals of missing section.

Lakes Entrance Formation:

The Top of the Lakes Entrance Formation was encountered at 721.4m MD (653.2m TVD; 205.6m VS). The Lakes Entrance formation appears to be more consistent than the interval above and provided a good correlation throughout. Interpreted dips varied from 11.0° North to 7.0° South. The interpreted dip was 2.3° North from 5.0 meters above the top to 2.0 meters below the top of the Gurnard Formation.

Gurnard Formation:

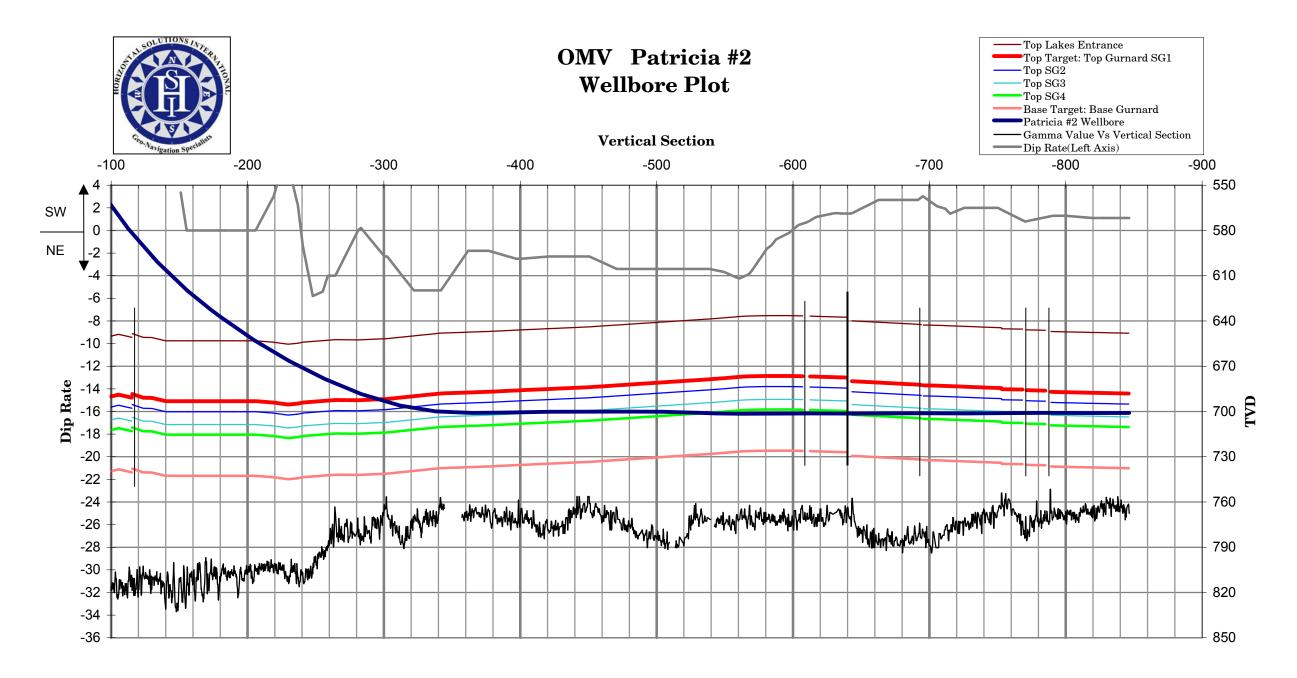
The Top of the Gurnard Formation, SG1 member, was encountered at 819.4m MD (692.04m TVD; 295.3m VS). The Patricia #1 logs were provided very good correlation with both the GR and Resistivity data. The dip increased to 5.3° North at a True Stratigraphic Position (TSP) of 2.0 meters below the Top of the Gurnard Formation. The dip remained at that rate until the casing point at 872.4m MD, at a position 12.0m TSP below the Top of the Gurnard Formation, in the SG2 interval. The Top of the SG2 was encountered at 842.8m MD (697.3m TVD; 318.03m VS). The last GR data before casing point was at 862m MD; the last Resistivity data was at 853m MD. At the Last Survey depth before casing point (862.88m MD), the inclination was 85.19°.

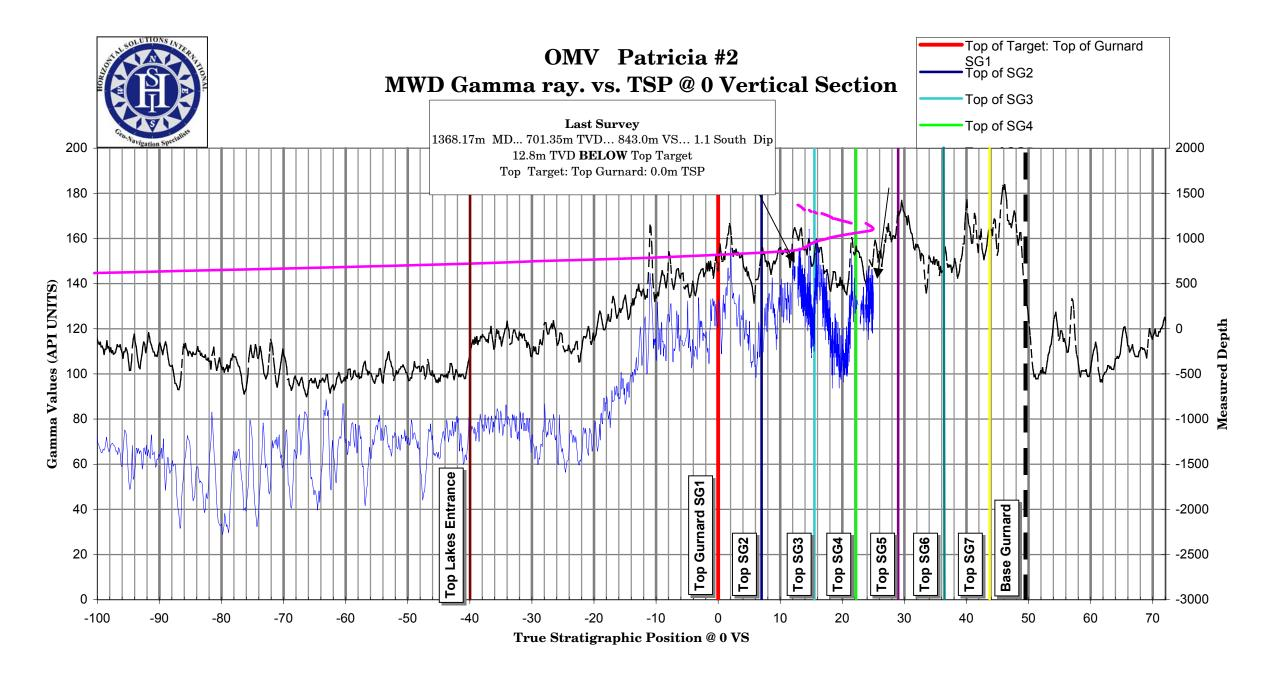
Horizontal Section

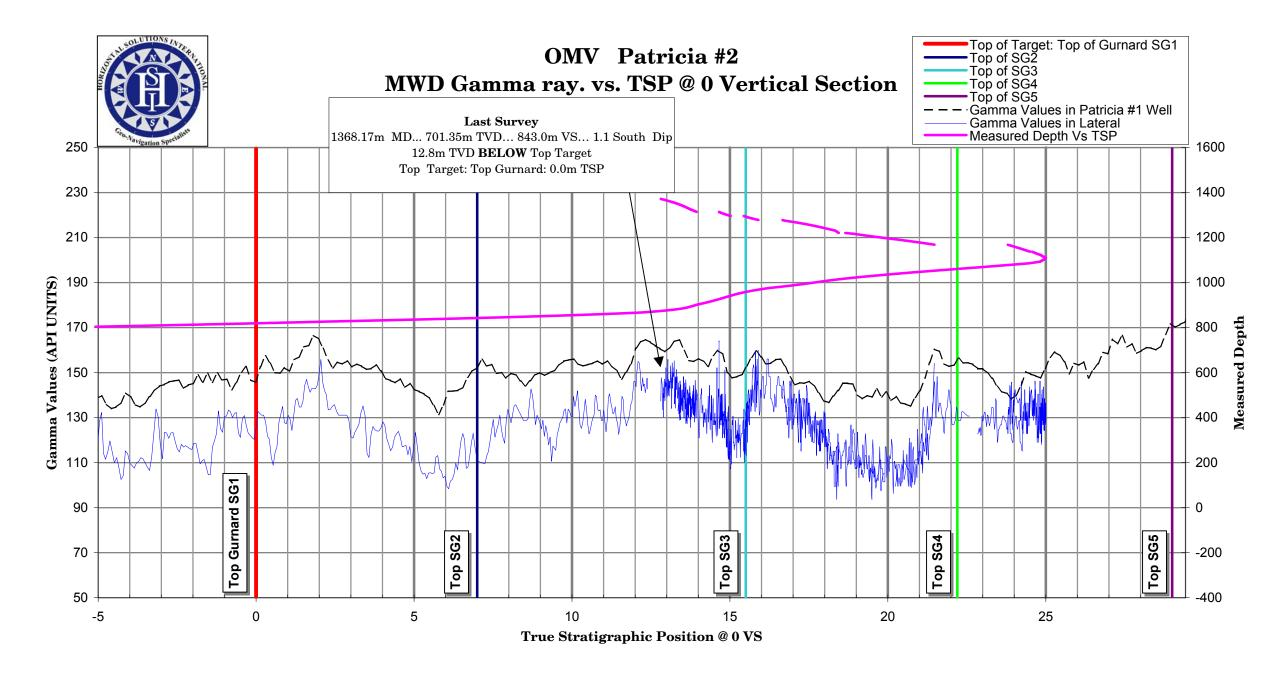
Upon drilling out the cement at the casing shoe, the wellbore proceeded down-section, encountering the top of the SG3 at a depth of 958.6m MD (700.09m TVD; 433.5m VS). Gamma Ray, Resistivity, and Bulk Density curves were all utilized to generate a very

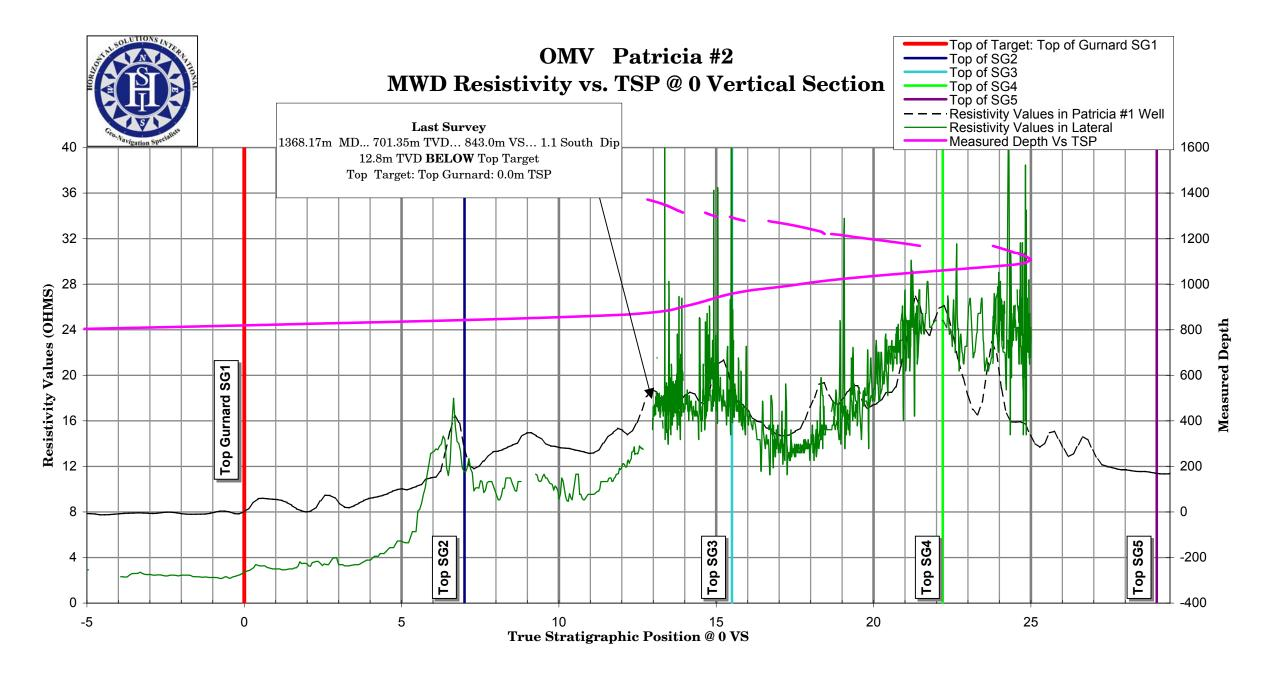
good correlation with the Patricia #1 logs. At a depth of 867.0m MD, the dip decreased to 1.8° North. From that point until a depth of 1086m MD, 2.3 meters TVD below the top of the SG4 (24.5m TSP), the dip steadily increased to 4.5° North. At 1086m MD, the dip began to decrease, resulting in the wellbore turning back up-section at 1109.2m MD (25.0m TSP), 2.8m TVD below the top of the SG4. The wellbore proceeded up-section, encountering a 2.3-meter fault at 1168.2m MD (701.4m TVD; 693.1m VS) that put the wellbore up-section in the SG3. Subsequently, the wellbore continued up-section, with dips varying from 1.5° to 4.5° South until it encountered a small, 0.2-meter fault at 1220.6m MD (701.1m TVD; 695.4m VS). After the wellbore crossed the fault, the dip decreased again, varying from 2.0° to 0.7° South until the Total Depth of the well was reached at 1385m MD (701.9m TVD; 849.8m VS). The top of the SG3 was encountered at 1292.8m MD (700.92m TVD; 767.6m VS). The well reached total depth in the SG2, with the Last Gamma Ray data recorded at a depth of 1371.8m MD (700.9m TVD; 846.6m VS), at a TSP of 11.4 meters below the top of the Gurnard Formation. The Last Resistivity and Bulk Density data were recorded at 1365.8m and 1368.2m MD, respectively.

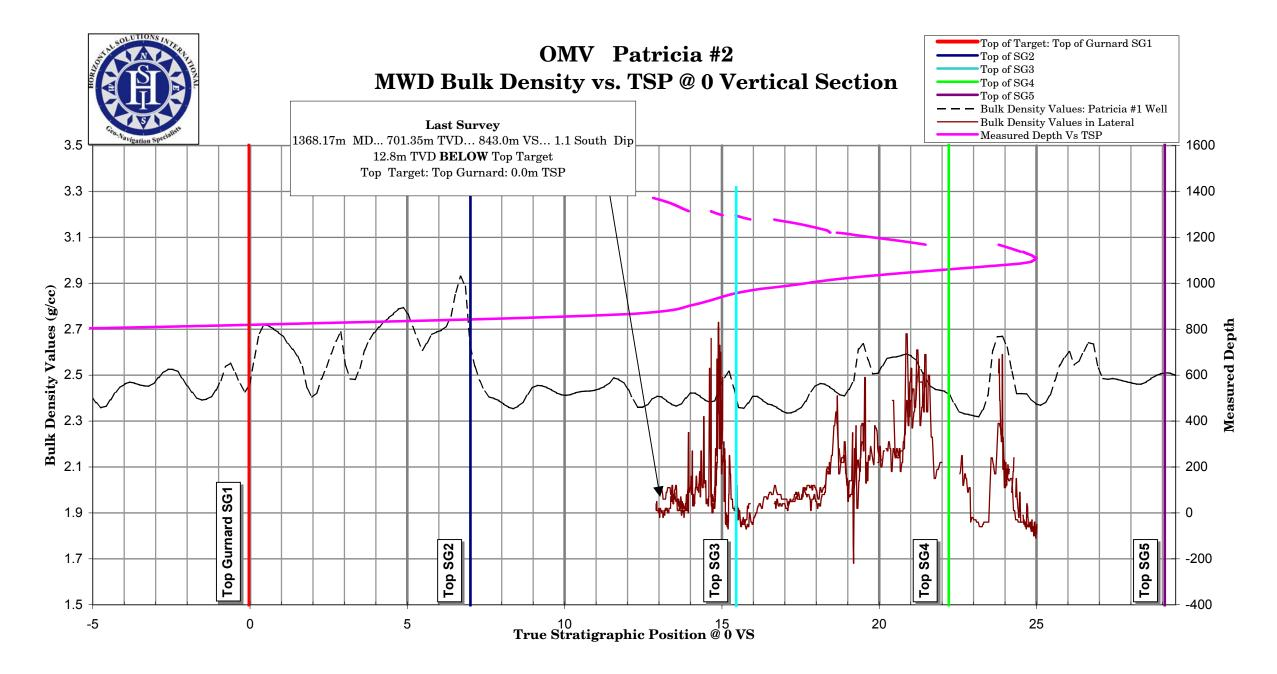
* "Faults" picked in this, and any other interpretation by Horizontal Solutions International utilizing the Latnav geonavigation software, should be read as an indication of missing section. They may be interpreted by the client as actual faults encountered in the wellbore, unconformities in the section, or simply as localized stratigraphic variations relative to the offset well provided for correlation (in this case, the Patricia #1).













Quicklook Petrophysical Analysis – Gurnard Formation

2nd July, 2002

A quicklook analysis was performed on FEWD (recorded) logs from Patricia-2. The available FEWD logs were:

DGR/EWR/SLD/CNP

Due to the presence of severe gas effect on the density and neutron responses, and the complex lithology present within the formation a standard deterministic analysis is not possible. The purpose of this quicklook is to grade the formation into regions of poor average and good reservoir quality.

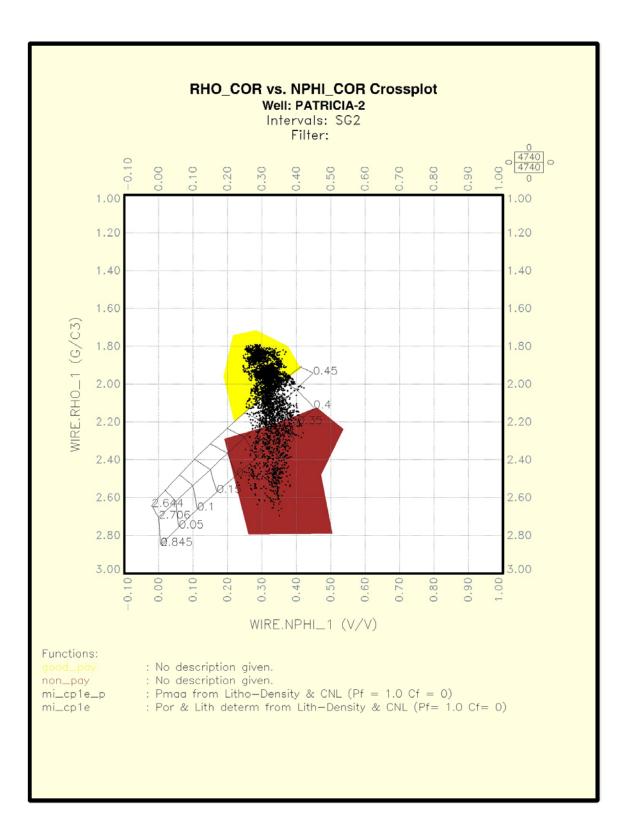
Intervals were assigned a pay quality according to their position on the density-neutron Xplot. Samples showing strong gas effect were assigned "Good Pay", samples which showed a high density response indicative of siderite cemented horizons were assigned "Non Pay" and the remainder were assigned "Pay".

The polygons shown on the attached crossplots indicate the regions on the D-N crossplot that were used to assign the pay type. This methods is a qualitative means of determining relative pay quality and will only work for wells located above the gas-water contact, and assumes that no significant invasion by mud filtrate has taken place.

Apparent porosity (PHIX) was calculated from the density-neutron crossplot using the bateman & konen method. This porosity was chosen as the effects of varying matrix mineralogy and gas are minimised. It is recognised that this will not be the true porosity but will generally be close to but greater than the true total porosity.

Рау Туре	Interval (mRT)	Gross (mRT)	Net (mRT)	NTG	Phix (%)
Good Pay	889.0-1363.0	474.0	302.45	0.638	40.4
Pay			102	0.217	34.7
Both			404.35	0.855	39.0

Patricia-2







VIC / L21

PATRICIA-2 DEVELOPMENT WELL PRODUCTION TEST REPORT & PRESSURE TRANSIENT ANALYSIS



Andy Ion July 2002



ABN 94 082 932 027

Basin Oil Pty Ltd (ABN 36 000 628 017) Level 29 44 St Georges Terrace Perth WA 6000

Tel: 61 8 9223 5000 Fax 61 8 9223 5004

VIC / L21

PATRICIA-BALEEN FIELD

PATRICIA-2 DEVELOPMENT WELL

PRODUCTION TEST REPORT & PRESSURE TRANSIENT ANALYSIS

Prepared by

Andy Ion Senior Reservoir Engineer OMV Australia Ltd.

July 2002

CONTENTS

1	EXEC	MMARY	5								
2	PROD		EST OBJECTIVES & PROGRAMME	6							
3	GAUG	E/TOOLS	TRING CONFIGURATION	7							
4	OPER	OPERATIONAL SUMMARY									
	4.1 4.2 4.3 4.4 4.5 4.6	Initial S Second Second Third F	low Period hut-In Period Flow Period (Clean-Up) Shut-In Period ow Period (Main Flow) hut-In Period	8 8 8 9 9							
5	DATA	DATA ANALYSIS - INPUT DATA ASSUMPTIONS									
	5.1 5.2 5.3	Fluid Pi	oir Model & Properties operties operties	10 11 11							
6	DATA ANALYSIS - INTERPRETATION										
	6.1 6.2 6.3 6.4 6.5	Pressu Total Te	verview eservoir Pressure re Build-Up Analysis est Pressure Match eliverability Analysis	12 12 12 13 14							
		6.5.1 6.5.2 6.5.3 6.5.4	Flow-After-Flow Transient Analysis Flow-After-Flow 'LIT' Analysis Flow-After-Flow 'C&n' Analysis Vertical Lift Performance	14 15 15 15							
	6.6	Temper	rature Logging	16							
7	FIGUR	RES		17							
8	APPENDICES										
	A B		Surface Test Data hole Pressure/Temperature Gauge Data (digita	al format)							

LIST OF FIGURES

- 1. Well Schematic (wellbore overlaid on interpreted reservoir section)
- 2. Completion Schematic
- 3. Test Overview : Gauge Data Comparison
- 4. Test Overview : Master Dataset Cartesian Plot
- 5. Test Overview : THP v. BHP
- 6. Test Overview : Surface Choke Pressures/Position
- 7. Initial Flow & Shut-In : Cartesian Plot
- 8. Initial Flow & Shut-In : Determination of Initial Reservoir Pressure
- 9. Field Pressure History
- 10. Pressure Build-Up #2 (Infinite-Acting) : Log-Log Plot
- 11. Pressure Build-Up #2 (Single Fault) : Log-Log Plot
- 12. Pressure Build-Up #2 (Single Fault) : Semi-Log (Radial Flow) Plot
- 13. 3D Seismic Map : Interpreted Location of Wellbore/Fault
- 14. Pressure Build-Up #3 (Infinite-Acting) : Log-Log Plot
- 15. Pressure Build-Up #3 (Single Fault) : Log-Log Plot
- 16. Pressure Build-Up #3 (Single Fault) : Semi-Log (Radial Flow) Plot
- 17. Total Test Pressure Match : Interpretation #1 (Infinite-Acting)
- 18. Total Test Pressure Match : Interpretation #2 (Infinite-Acting)
- 19. Total Test Pressure Match : Interpretation #3 (Single Fault)
- 20. Total Test Pressure Match : Interpretation #4 (Closed System)
- 21. Multi-Rate Flow : Cartesian Plot
- 22. Multi-Rate Flow : Radial Flow Plot
- 23. Multi-Rate Flow : Skin Calculation
- 24. Multi-Rate Flow : Radial Flow Plot (inc. Non-Darcy skin)
- 25. Deliverability Analysis (LIT) : Transient (Deliverability Plot)
- 26. Deliverability Analysis (C&n) : Transient (Sandface C&n Plot)
- 27. Deliverability Analysis (C&n) : Transient (Deliverability Plot)
- 28. Deliverability Analysis (C&n) : Transient (Sandface AOF Plot)
- 29. Deliverability Analysis : Total System (IPR vs.VLP)
- 30. Patricia-2 Production Log : Clean-Up Flow Period
- 31. Patricia-2 Production Log : Comparison of Datasets with Wellbore Overlay

ACKNOWLEDGEMENTS

Thanks to Mr Peter Zehetleitner (OMV-AG) for provision of front cover photograph.

1 EXECUTIVE SUMMARY

The Patricia-2 well was production-tested between $3^{rd} - 5^{th}$ July 2002 in order to clean the well up prior to suspension and to determine key well and reservoir parameters from the bottomhole pressure response. The actual test duration was 58 hours (excluding operational downtime and time waiting on daylight), as compared to the pre-test programme of 52 hours.

A short initial flow and pressure build-up was conducted to determine the static reservoir pressure prior to testing. Extrapolation of the shut-in trend yielded an initial reservoir pressure of 1,061.8 psia at gauge reference depth of 892mMDRT (676.1 mTVDMSL), some 5.5 psi lower than the pressure regime established from wireline formation pressure testing of the Baleen-2 appraisal well in 1999. The pressure data tied exactly with the reservoir pressure gradient established from the Baleen-3 production test. The depletion is believed to be due to the effect of production from the Bass Strait oil/gas fields on the regional aquifer pressure.

The well was beaned-up to maximum choke to promote effective clean-up of the entire horizontal production interval. A coiled tubing-conveyed temperature logging pass was conducted to investigate any potential flow anomalies within the horizontal section.

At maximum choke, a maximum flowrate of 28.2 MMscf/d was measured (upstream choke pressure of 632 psia) through the test separator. Well production was limited by both the restrictive presence of the coiled tubing string (maximum OD 2.2" at the gauges) inside the 5.5" tubing (ID 4.892") and the circuitous pipework route between the flowhead and the test separator. In addition, prevailing wind conditions required flow to the aft flare-boom, located on the opposite side of the rig to the test area, which caused additional pressure drops within the surface pipework.

Analysis of the final pressure build-up period yielded an estimated horizontal effective permeability of 118 mD, assuming the presence of a single fault close to the wellbore. Total skin of -1 was interpreted. Whilst high skin was expected due to brine losses to the formation and pressure drop through the sand-screens, it was interpreted that the negative pseudo-radial skin associated with horizontal well geometry offset this effect. Continuous completion brine production throughout the test indicated that clean-up had not finished prior to termination of the test.

A pressure match of the entire test yielded an estimated horizontal effective permeability of 108 mD, in good agreement with the value derived from pressure build-up analysis. This estimate was used as a basis for deliverability calculations.

Deliverability analysis yielded stabilised absolute open-flow (AOF) potential of 157 MMscf/d, similar to analysis of the Baleen-3 development well. Deliverability analysis indicated that the well should exceed initial production performance predicted from the 2001 reservoir simulation modelling study, however the drawdown performance on test suggested that the reservoir pressure (and flowrate) may decline faster than Baleen-3 due to the smaller drainage volume associated with the interpreted near-wellbore fault.

Removing the effect of the coiled tubing from vertical lift performance, it was estimated that the well would flow at a maximum initial rate of 69 MMscf/d through the installed 5.5" production tubing, assuming a minimum initial tubing-head pressure of 250 psia.

2 PRODUCTION TEST OBJECTIVES & PROGRAMME

The well test programme was designed to provide the maximum amount of reservoir/well information for the minimum rig time. At the completion of testing operations, the well had to be secured for suspension as a future production well.

The following specific objectives were listed in the Completion & Testing Programme :

- > Determine initial static reservoir pressure.
- Clean up well to remove residual mud/filtrate and promote flow contribution from total length, whilst minimising skin damage and plugging of sand screens.
- > Determine rate-dependent wellbore skin factor.
- > Determine well deliverability.
- Estimate average formation permeability.
- Estimate static & flowing pressure gradients.
- Obtain valid separator fluid samples.
- Secure well for future production.

Each of these objectives was addressed in the test programme, which comprised the following flow and shut-in periods :

	Test Period Duration (hrs)				
	Programmed	Actual			
Initial Flow	0.2	1.5			
Initial Shut-In	2.0	2.3			
Clean-Up Flow	24.0	27.7			
Second Shut-In	4.0	4.6			
Main Flow : Rate 'A'	5.0	4.5			
Main Flow : Rate 'B'	5.0	6.0			
Main Flow : Rate 'C'	8.0	8.0			
Third Shut-In	4.0	3.5			
	52	58			

Table 2.1

Programmed test periods were reduced significantly (by 20 hours) in light of experiences on the Baleen-3 well. Actual test periods exceeded programme by 6 hours, primarily due to an extension of clean-up flow necessitated by the large brine volume lost to the reservoir during well completion operations.

Brine production continued throughout the programmed duration of the clean-up flow due to the volume of losses suffered during the drilling/completion phases. In addition to an estimated 20 bbls fluid lost during drilling, 410 bbls of brine were lost when the upper completion had to be pulled due to an incorrect space-out (an enzyme breaker had been pumped when displacing mud from the hole, to promote break-down of the filter-cake).

With an estimated total hole volume of 170 bbls, the total liquid volume below rotary table was approximately 600 bbls. The clean-up was therefore conducted at full-open choke with the objective to remove as much brine from the wellbore as possible, within time constraints, prior to deliverability testing.

Figure 1 shows a cross-sectional view of the well trajectory through the reservoir interval.

3 GAUGE/TOOLSTRING CONFIGURATION

Due to the requirement for unloading of completion brine using nitrogen, downhole surface read-out (SRO) and memory gauges were run on coiled tubing to provide pressure and temperature data close to reservoir Datum depth. In addition to the standard pressure/temperature gauges, a temperature logging tool was also run to investigate potential flow anomalies within the horizontal production interval.

The gauges were attached to the bottom of the coiled tubing using a conventional ropesocket assembly. SRO data was transmitted to surface via electric-line run inside the coiled tubing.

Three separate pressure/temperature measurements were recorded :

- SRO gauge data transmitted to surface.
- SRO interface gauge back-up to SRO, memory data mode only.
- Memory gauge primary recorded data source.

The pressure gauges were all sapphire type model SS-2500, as supplied by Spartek Systems. The stated specifications of these gauges were as follows :

- Sensor type Sapphire (1004)
- Accuracy 0.022% full scale (full scale 6,000 psi --> accuracy = 1.32 psi).
- Resolution 0.0003% full scale (full scale 6,000 psi --> resolution = 0.02 psi).

The SRO gauge was located directly beneath the rope-socket with the temperature logging tool in the middle of the toolstring and the memory gauge on the bottom. A suitable bull-nose profile was added to mitigate against tool hang-up whilst running in hole.

The length of each gauge was approximately two feet (0.61 metres), making the entire gauge-string approximately six feet (1.83 metres) in length. The top-gauge was located approximately five feet (1.52 metres) below the rope-socket.

Figure 2 shows a schematic view of the proposed completion configuration (pre-drill).

4 OPERATIONAL SUMMARY

4.1 Initial Flow Period (FP #1)

The objective of this flow period was to create a pressure reduction within the wellbore, resulting in a short inflow from the reservoir and an associated pressure drawdown. A subsequent pressure build-up would then establish the initial reservoir pressure by extrapolation of the pressure trend.

At 03:22 on 3rd July, the well was opened up to the surge-tank and coiled tubing run in hole to the reference gauge depth of 892 mMDRT (676.1 mTVDSS). Nitrogen was pumped whilst running in hole and a total of 119 barrels of brine unloaded to the surge-tank during the initial flow period.

4.2 Initial Shut-In Period (PBU #1)

The well was shut-in at 04:54 on 3rd July for pressure build-up. The well was shut-in with gauges at reference depth for a period of two hours and twenty minutes, in order to provide sufficient time for pressure build-up to occur.

4.3 <u>Second Flow Period : Clean-Up Flow</u> (FP #2)

The well was opened at 07:14 on 3rd July on a 20/64" choke and gradually beaned-up to 128/64" prior to being diverted to the test separator.

Stable separator conditions were rapidly established, although brine production of 500 bbls/day was initially reported due to back-production of lost fluid. Brine production had decreased to 40 bbls/day when the 'clean-up' flow period was terminated.

At 07:30 on 4th July, the coiled tubing was run in hole to TD to evaluate any potential pressure/ temperature anomalies within the wellbore prior to commencing the second shut-in period

Clean-up flow continued until 10:55, when the well was shut-in at the choke for the second pressure build-up period. Total brine production through the separator was estimated to be 123 bbls (excluding liquid directed to flare prior to diverting well to separator – estimated 50 bbls).

During clean-up flow, Draeger measurements of 1.5% CO₂ and nil H₂S were recorded. This contrasted with measured CO₂ content of 0.1% from the Baleen-3 production test. Water analysis indicated all produced liquid was completion brine.

4.4 <u>Second Shut-In Period</u> (PBU #2)

The pressure build-up response was monitored at both the downhole gauge and on the upstream side of the choke. Once sufficient data had been acquired to meet test objectives, the shut-in period was terminated.

4.5 <u>Third Flow Period : Main Flow</u> (FP #3-#4-#5)

The well was opened up at 15:30 on 4th July for the main flow period, which comprised three sequential flow periods at increasing choke settings. Flow was stabilised before switching to a fixed 40/64" choke.

Three PVT gas samples were acquired after one hour of stable flow. No condensate production was noted. Flow continued until a stable pressure point was determined for deliverability analysis.

At 20:00, the well was beaned-up gradually using an adjustable choke before switching to a fixed 64/64" choke. Flow continued until a further pressure point was determined for deliverability analysis.

At 02:00 on 5th July, the well was beaned-up gradually using an adjustable choke before switching to a fixed 128/64" choke. Flow was continued until a pressure point was achieved for deliverability analysis.

At 10:00, the well was shut-in for the third pressure build-up.

4.6 <u>Third Shut-In Period</u> (PBU #3)

The pressure build-up response was monitored at both the downhole gauge and on the upstream side of the choke. Once sufficient data had been acquired to meet test objectives, the shut-in period was terminated at 13:24.

In summary, key flowing parameters during the test sequence were as follows :

	ChokeGas Rate(64ths)(MMscf/d)		U/S choke (psia)	D/S choke (psia)	Critical Flow ?	Sep Press (psia)
FP #2	192	24.8	604	546	No	384
FP #3	40	9.5	939	384	Yes	364
FP #4	64	20.3	797	423	Yes	294
FP #5	128	28.2	632	578	No	402

5 DATA ANALYSIS – INPUT DATA ASSUMPTIONS

In order to perform analysis of the bottomhole pressure data, a number of assumptions were required.

5.1 <u>Reservoir Model & Properties</u>

Based on analysis of the high-quality 3D seismic dataset and data from offset vertical wells, the reservoir geometry was assumed to be known with some degree of certainty. The preferred reservoir model was assumed to comprise a single horizontal homogeneous layer bounded above and below by horizontal no-flow boundaries.

Difficulties were experienced in matching the observed late-time PBU trends. A number of alternative boundary models were investigated in an attempt to identify the optimal interpretation :

- Vertical well located between two parallel vertical faults.
- Single sealing fault close to wellbore
- Closed compartment

Based on the quality of the data match obtained from pressure transient analysis, a boundary model including a single sealing fault was applied. This assumption was supported by high-quality 3D seismic data.

A uniform reservoir thickness of 40 metres was applied based on stratigraphic information acquired from the Patricia-1 exploration well. Analyses were conducted assuming thinner intervals (simulating the effect of a continuous intra-reservoir impermeable layer restricting vertical flow) in an effort to improve match quality, but this did not yield better-quality results.

The following input data was also applied, either estimated from known/analogous reservoir data or calculated from an equation-of-state relationship :

Formation Porosity (%)	35
Initial Reservoir Pressure (psia)	1,060.8
Reservoir Temperature (°F)	117
Water Saturation (%)	35
Water/Gas Ratio (bbls/MMscf)	4 (water of condensation + completion brine)
Gas Z Constant	0.9173
Gas Compressibility (1/psi)	1.024 E-03
Water Compressibility (1/psi)	2.839 E-06
Rock Compressibility (1/psi)	7.500 E-05 *
Total Compressibility (1/psi)	7.419 E-04
Gas Viscosity (cP)	0.0132
Water Viscosity (cP)	0.5994

Table 5.1

* The rock compressibility value was an estimate, based on experience from the Stag Field, which is also a shallow, glauconitic, high porosity (micro-porosity), silty reservoir of similar geological age and depositional environment.

5.2 Fluid Properties

Gas composition data used to calculate gas compressibility was based on the analysis of a separator gas sample obtained from the Patricia-1 well. Whilst on-site analysis of produced gas from the Patricia-2 test indicated a different proportion of methane and carbon dioxide, application of this data was not considered appropriate until final PVT analysis of the preserved separator samples was available.

The assumed gas composition was as follows, based on the analysis of a DST separator sample recovered from the Patricia-1 exploration well (% mol):

CO2	N2	C1 C2		C3	C4	C5	C6+	Total	
1.32	0.66	97.72	0.28	0.005	0.003	0.003	0.005	100.00	

Table 5.2

5.3 <u>Well Properties</u>

A wellbore radius of 4.25 inches was assumed based on the bit-size used to drill the production interval. Indications of good hole conditions during drilling and from acoustic caliper measurements supported this assumption.

6 DATA ANALYSIS – INTERPRETATION

6.1 <u>Test Overview</u>

Figure 3 shows the pressure data recorded by the SRO/interface/memory gauges during the production test.

Figure 4 shows the master pressure dataset used for test analysis (interface gauge) – flow anomalies and fluctuations associated with slugging and minor choke adjustments have been manually omitted for ease of analysis.

Figure 5 shows the downhole gauge and surface pressures during the test, whilst Figure 6 highlights the differential pressure across the choke at each choke setting.

6.2 Initial Reservoir Pressure

The analysable portion of the pressure build-up is shown in Figure 7. The initial reservoir pressure was estimated to be 1,061.8 psia at the reference gauge depth of 892 mMDRT (676.1 mTVDSS), based on extrapolation of the pressure build-up trend (Figure 8). Since the gauges were located within the reservoir interval, no pressure corrections were required between gauge depth and reservoir depth.

Figure 9 shows the Patricia-2 initial reservoir pressure superimposed on historical pressure data obtained from the Patricia-Baleen exploration/appraisal wells and the Baleen-3 development well. This plot indicates that the level of pressure depletion observed was similar to data obtained from Baleen-3, ie. approximately 5-6 psi lower than Baleen-2 data obtained in 1999. This loss in pressure is believed to be due to depletion of the regional aquifer by production from the Bass Strait oil/gas fields.

No additional analysis of the initial pressure build-up data was possible (or expected) due to uncertainty in the data quality resulting from pumping of nitrogen and gauge movement during the build-up period.

6.3 Pressure Build-Up Analysis

The primary interpretation of reservoir quality data derived from analysis of the second and third pressure build-up periods. Both periods yielded analysable data of high quality. Given the number of different reservoir/boundary models considered, PBU analysis was conducted assuming both : a) infinite-acting (IA) model, and b) single fault (SF) model.

6.3.1 Second Pressure Build-Up Period

Figures 10 & 11 show the pressure build-up data and match quality obtained from the IA & SF models. Radial flow behaviour was clearly apparent once the effects of wellbore storage had diminished (wellbore storage due to surface shut-in). Analysis of the radial flow data components of both models yielded an effective horizontal permeability in the range 61 to 114 mD and total wellbore skin of -0.2 to -0.9.

Semi-log analysis of the SF model data (best match) confirmed these results (Figure 12). Extrapolation of the late-time pressure trend yielded an infinite-time build-up pressure of 1,055.6 psia, 6.2 psi less than the initial reservoir pressure determined from the initial flow/shut-in. This was not interpreted to be due to depletion, but related to limited drainage

volume in the immediate vicinity of the horizontal well within a relatively thin reservoir interval with flow constrained by the interpreted nearby fault.

Figure 13 shows the location of the wellbore in relation to faults interpreted from 3D seismic data. The high-quality match of the late-time pressure build-up yields a distance-to-fault of ~160 feet (~50 metres), which is in reasonable agreement with the seismic data. Whilst the faults are of low, vertical normal throw (ten metres and less), there is a strike-slip component and the lateral movement can result in a reduction in transmissibility by clay-smearing. Based on the match quality, the SF model was preferred.

6.3.2 Third Pressure Build-Up Period

Figures 14 & 15 show the pressure build-up data and match quality obtained from the IA & SF models. Radial flow behaviour was clearly apparent once the effects of wellbore storage had diminished (wellbore storage due to surface shut-in). Analysis of the radial flow data components of both models yielded an effective horizontal permeability in the range 90 to 118 mD and total wellbore skin of -1.4 to -1.6.

Semi-log analysis of the SF model data (best match) confirmed these results (Figure 16). Extrapolation of the late-time pressure trend yielded an infinite-time build-up pressure of 1,053.3 psia, 2.3 psi less than the pressure determined from the second pressure build-up. This was not interpreted to be due to depletion, but related to limited drainage volume in the immediate vicinity of the horizontal well within a relatively thin reservoir interval with flow constrained by the interpreted nearby fault.

Based on the match quality, the SF model was preferred. Due to the more advanced level of clean-up and more accurate flow metering during the preceding flow period, interpretation from the third PBU was confirmed as the preferred analysis, ie. horizontal permeability (SF model) of 118 mD and total skin of –1.4.

6.4 <u>Total Test Pressure Match</u>

Estimation of key parameters was achieved using regression analysis.

Figures 17, 18, 19 & 20 show the four best pressure matches achieved with each reservoir model with the calculated well/reservoir results overlaid. Whilst the quality of all matches is reasonable, Interpretation #3 was considered the best due to the superior match of the pressure build-up trends.

Accurate matching of the clean-up flow was not considered to be important due to the uncertainty in production rate whilst well effluent was diverted directly to the burners. Since well clean-up continued throughout the production test, the determination of single 'best-fit' parameters to match the entire test was somewhat approximate.

The 'most-likely' analysis, Interpretation #3, yielded the following 'most-likely' results :

Effective Horizontal Permeability (Kh)	108 mD
Effective Vertical Permeability (Kv)	0.4 mD (Kv/Kh = 0.4%)
Total Wellbore Skin factor (S)	- 1.0
Horizontal Production Length (L)	1,636 feet (500 metres) – 97% of gross interval
Vertical Well Position (Zwd)	0.91 (heel close to top-porosity surface)
Non-Darcy Rate-Dependent Skin (D)	1.56 E-05 /Mscf

Table 6.4

The low value of rate-dependent skin was attributed to low frictional losses due to horizontal well geometry and the relatively low production rates.

It should be noted that reasonable pressure matches were obtained using three different reservoir/boundary models. The interpretation of slightly higher permeability than Baleen-3 was supported by initial wellsite reports and LWD log comparisons of the two wells. The much lower skin factor, however, could not be fully explained, other than suggesting a higher geometric (horizontal well) component to the total wellbore skin.

Due to the relatively consistent reservoir quality interpreted along the wellbore, and confirmation from production logging that the toe of the well was flowing gas, the interpretation of almost 100% contribution from the wellbore length was not considered unrealistic. The results from Interpretation #3 were used as a basis for subsequent deliverability modelling.

6.5 <u>Well Deliverability Analysis</u>

6.5.1 Flow-After-Flow Transient Analysis

Stabilised flow was attempted at three different choke settings (Flow Periods #3-#4-#5) in order to determine a deliverability curve that could be used for the prediction of well productivity with declining reservoir pressure. The three flow periods, A - C, are highlighted in Figure 3.

Figure 21 shows a Cartesian plot of the three flow periods superimposed. Data anomalies relating to coiled tubing logging and liquid slugging were manually omitted to facilitate analysis of the valid data.

The pressure trend corresponding to Rate 'A' stabilised relatively quickly, whilst Rates 'B' & 'C' failed to stabilise within the programmed flow period duration; this was interpreted to be due to the limited near-wellbore drainage volume (as discussed in Section 6.3.1).

Figure 22 illustrates the semilog (radial flow) analyses of the three individual pressure responses simultaneously. Due to differences in the interpreted gradient of the radial flow portions of each dataset, a single line of averaged gradient was fitted through one dataset, then two lines of equal gradient fitted to the remaining datasets. The assigned gradient indicated a spherical permeability of 6.0 mD (this analysis is subordinate to the results of PBU interpretations).

Figure 23 shows the relationship derived between skin and flowrate. Using a calculated non-Darcy flow coefficient (F) of 0.0049, the semilog trends were collapsed on to a single line by removing the effect of rate-dependency (Figure 24).

Some iteration in the value of 'F' was required to achieve an acceptable overlay of all three semilog trends. This was not considered to be unreasonable given the added complication of completion brine losses affecting the rate of well clean-up.

6.5.2 Flow-After-Flow 'LIT' Analysis

	Choke (64ths)	BHP @ Start (psia)	BHP @ End (psia)	Gas Flowrate (MMscf/d)		
Rate 'A'	40	1,040.9	1,029.2	9.3		
Rate 'B'	64	1,029.4	1,011.1	20.8		
Rate 'C'	128	1,011.1	994.4	27.8		

The following pressures and rates were used as a basis for this theoretical analysis :

Table 6.5

LIT (laminar-inertial-turbulent) analysis of the 'transient' data yielded an AOF (production at 14.7 psia FBHP) estimate of 148 MMscf/d. The drainage area was assumed to be 400 acres with a Dietz shape factor of 0.12 (well located close to fault within 5x1 rectangular geometry). Figure 25 illustrates the LIT deliverability curve resulting from this analysis.

6.5.3 Flow-After-Flow 'C&n' Analysis

An empirical analysis of deliverability was conducted to derive the C-coefficient and nexponent that form the basis of the deliverability equation :

 $Q = C * (P_r^2 - P_{wf}^2)^n$

where : Q = gas flowrate $P_r = average reservoir pressure$ $P_{wf} = bottomhole flowing pressure$

The flowing rates and pressures presented in Table 6.5 were used in the analysis. Figure 26 shows the sandface C&n plot. Due to the lack of a linear relationship between the three points, the line was placed through the stabilised point #1 (Rate 'A') and parallel to the line between the unstabilised points #2 (Rate 'B') and #3 (Rate 'C').

AOF using the input data ('extended') was estimated to be 158 MMscf/d, whereas the stabilised AOF (using calculated stabilised rate at last flowing pressure) was estimated to be 163 MMscf/d. Figures 27 & 28 show the AOF and deliverability plots derived from this analysis.

Given the better quality of match of all four points using the 'C&n' technique, it was concluded that the best estimate of stabilised AOF (at 15 psia bottomhole flowing pressure) for the well was 158 MMscf/d (C=0.1727 Mscf/d/psi2, n=0.9853).

6.5.4 Vertical Lift Performance

A vertical lift performance curve for the test equipment was generated based on the THP-BHP data obtained during each flow period. The tubing component was most accurately modelled using the 'PetroleumExperts3' annular flow correlation, whilst the pressure drop within the surface pipework (standard process pipe ID 2.3" plus Coflexip pipe ID 2.5") was approximated by a pressure drop across a single choke (notional 1.3" size determined by iteration).

A second vertical lift performance curve was then generated, omitting the surface choke and assuming tubing flow with no coiled tubing in hole, to model lift behaviour when flowing direct to the 12" subsea flowline in full production mode. Further hydraulic modelling, including pressure losses along the subsea flowline to the onshore process plant, was conducted to define total network flow potential including the Patricia-2 well, but the results of this work was considered to be outwith the scope of this document.

Figure 29 shows the well IPR and the calculated VLP, assuming a range of initial THP from 250 psia (estimated minimum initial THP) to 1,000 psia. The intersection of the IPR/VLP curves defines the operating point of the well and indicates a maximum potential flowrate (at initial reservoir pressure) of 69 MMscf/d. This figures compares closely with results from Baleen-3, which was drilled in reservoir of similar quality.

It should be noted that, based on the lack of pressure stabilisation at higher flowrates during production-testing (due to the limited near-wellbore drainage area), it should be expected that the reservoir pressure (and flowrate) will decline more rapidly in Patricia-2 relative to Baleen-3.

6.6 <u>Temperature Logging</u>

The temperature logging tool was run across the horizontal production interval at the end of the clean-up flow. The gauges were run to a depth ten metres short of the completion mule shoe and then pulled back through the sand screens to the 9-5/8" casing shoe at a constant rate of 10 metres/minute.

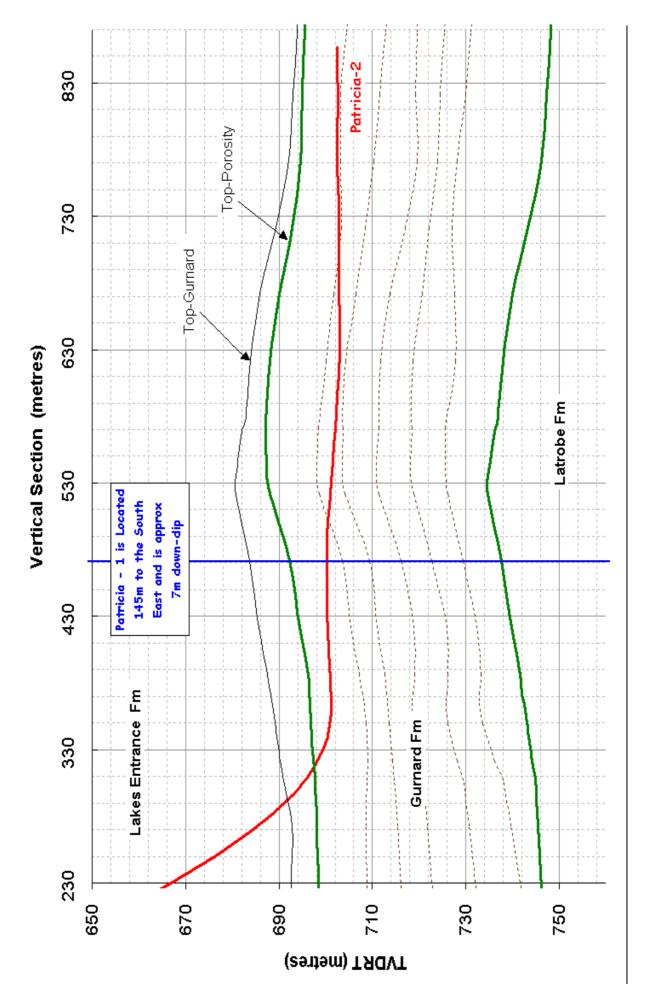
Figure 30 shows the raw data obtained during this logging run. Figure 31 focusses on the time interval where the gauges were being pulled out of hole and shows the wellbore trajectory superimposed to highlight the position of the gauge during the logging runs.

The effect of free water on the temperature response is not as marked as was observed at Baleen-3 due to the less tortuous well trajectory. The data suggests greater flow contribution from the heel of the well (as expected). Interpretation of the two pressure build-up periods indicates a possible increase of productive interval length during the test (interpreted value of Lw from Figures 15 & 19) as the well continued to clean-up.

No reliable data was obtained with respect to identifying gas ingress to the wellbore from expansion-cooling (Joule-Thomson Effect).

7 FIGURES





Patricia-2 Wellbore Schematic

18

Figure 1

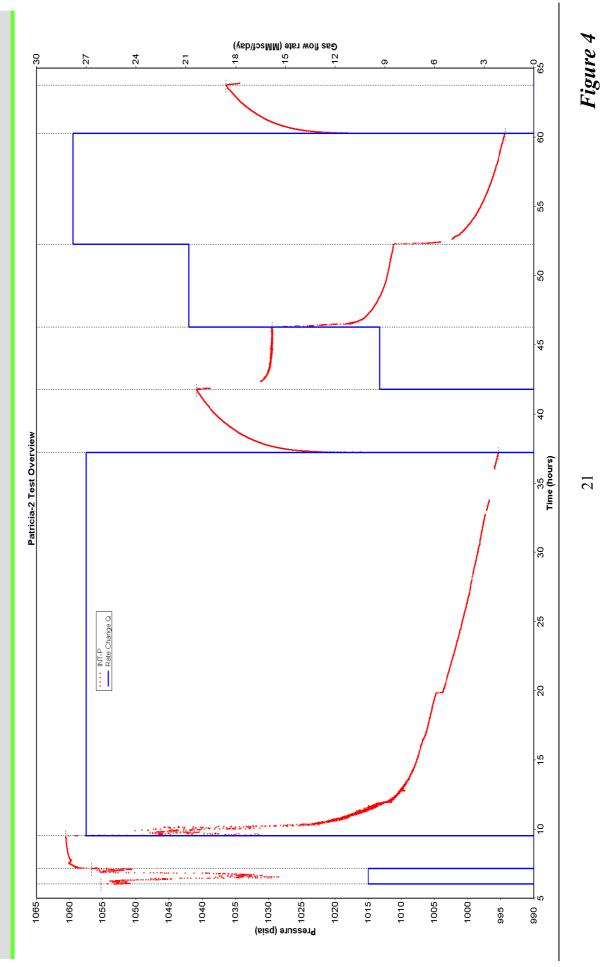


			+ -	\square		$+ \Pi$							Elevatio	n	
													Om	Rotary Ta	ble
									MSL				25m MDR	F	
1D. Inches 4.795	0D. Inches 17.760	Part No				-	-	Tubing hanger					77m MDR	Г	
4.892	5.500					<		X/O pup joint 1	5m x 5-1/2" 17ppf 13	8cr L-80. 1	Vew vam pi	n x NK-3SB pin			
			4					30" x 20" Casi	ng shoe				114m MDF	ιT	
4.892 4.892	6.050 6.075					5	-	 X/O pup joint 1 flow coupling 2 	5m x 5-1/2" 17ppf 13 0m x 5-1/2" 17ppf 13	3cr L-80. 1 3cr L-80. 1	VK-3SB bo: vlew Vam h	(x New Vam pin ox x pin			
4.562	8.375	H824834511						TRSSV. 5-1/2	Om x 5-1/2" 17ppf 13 17ppf 13cr L-80. Nev .5m x 5-1/2" 17ppf 1	v Vam bo	x x pin		155m MDI	RT	
4.892 12.415	6.075 13.375					<pre>k</pre>		flow coupling, '	.5m x 5-1/2" 17ppf 1 .5m x 5-1/2" 17ppf 13	3cr L-80.	New Vam p	nin x pin ov x NK/3SB pin			
12.413	10.010			-				vo pap joint i			ten van b				
4.892	6.050					<			IK-3SB 13 Cr L-80 Tu	ubing					
				1			∖←	13-3/8"" Casin	g Shoe				320m MDF	RT. 320m 1	VD
8.681	9.625					<	<	9-5/8" x 47 ppf	Casing						
					·										
4.892 4.892	6.05 6.75	H45761 H45750				ŧ		— X/O pup joint 1 — flow coupling, 2	.5m x 5-1/2" 17ppf 13 2.0m x :5-1/2" 17ppf 1	3cr L-80. 1 13cr L-80.	NK-3SB bo: New Vam	∢x New Vam pin box x pin			
				- h	1	ΉL		20 ft Unner Pol	ished bore receptical						
								20 h Opper r of	ished bore receptical						
7.750	4.895	H297-50-1514			-	4		- Seal assembly	W/3 sets of seals.5	-1/2" 17p	of 13cr L-80	. New Vam box			
8.315 8.315	7.750 6.184	H296-35-0008		e		e<			er hanger W/ integral	packer			887m MDI	RT @ 87 D	eg. 677m TVD
		H441-69-7500								/					.,,
		H441-69-7500		Ħ	L	1月		Indexing mule	snoe						
					\rightarrow			X/O. Pun Joint	7" 29ppf 13Cr L-80 N	ew Vam	nov v 29nnt	Vam Ton HT nin			
						-			ing 13Cr L-80 Vam To						
				4			> <-	X/O, Pup Joint 9-5/8" Casing :		r L-80 Va	n Top HT b	ox x 7" 29ppf New ∨an		T @ 88 D	eg. 679 TVD
							***		3Cr New Vam box x	6-5/8" Fo	x K pin		502111 WD1		eg. 075 190
					-										
							N								
					i 👘			Gai	ide Ref	ere	ence	Depth			
									-			-	、		
								892 m	MDRI(676	mI	VDMSL)		
								- 6.625" OD. 24	ppf. Excluder Sand s	creens. F	ox K box x	pin			
								0.000 00. 21	ppri Exorador Carra o						
					i										
					į.										
								8-1/2" Open ho	le						
								6.625" OD. 24	ppf. Excluder Sand s	creens. F	ох К box x	pin			
5.920 2.992	7.450 6.625	H486-90-6F27 H494-01-6142						X/0 130x6 626	", 24ppf Fox K box x	3-1/2" 9	2nnf SLHT	nin			
2.992	4.250	H485-35-3566			<u> </u>							T box x pin.			
2.992	4.250	H494-07-7487						Pup Joint. 3-1/	2" 9.2ppf, 13Cr SLHT	box x pir	l.				
2.500	4.500	H487-36-3511) 🚛		GPV set shoe	3-1/2" 9.2ppf SLHT b	ox			1549m ME	RT @90 D	eg. 699m TVE
	1	1						TD					1559m		

Patricia-2 Completion Schematic (proposed)




Patricia-2 Test Overview : Master Dataset





Patricia-2 Test Overview : BHP v. THP Data





Patricia-2 Test Overview : Expro Surface Data

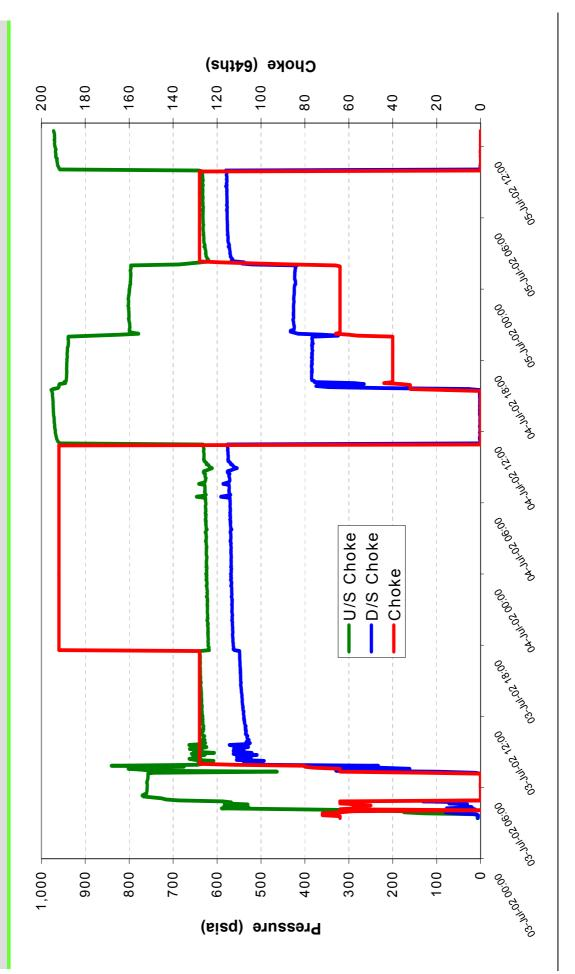


Figure 6

23



Initial Shut-In Period : Cartesian Plot

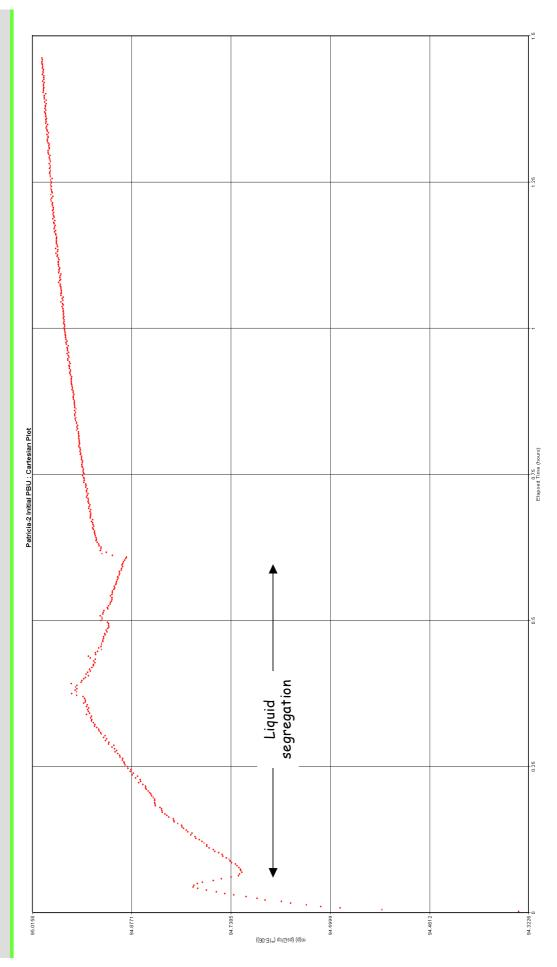


Figure 7

24

OMV Australia

Initial Pressure Build-Up Analysis

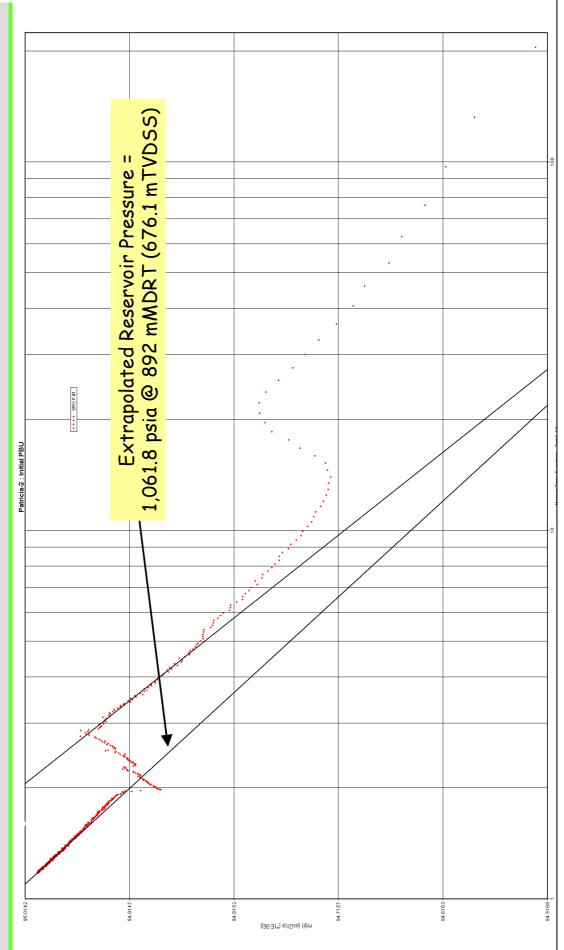


Figure 8

25



Patricia-Baleen Reservoir Pressure v. Historical Trend

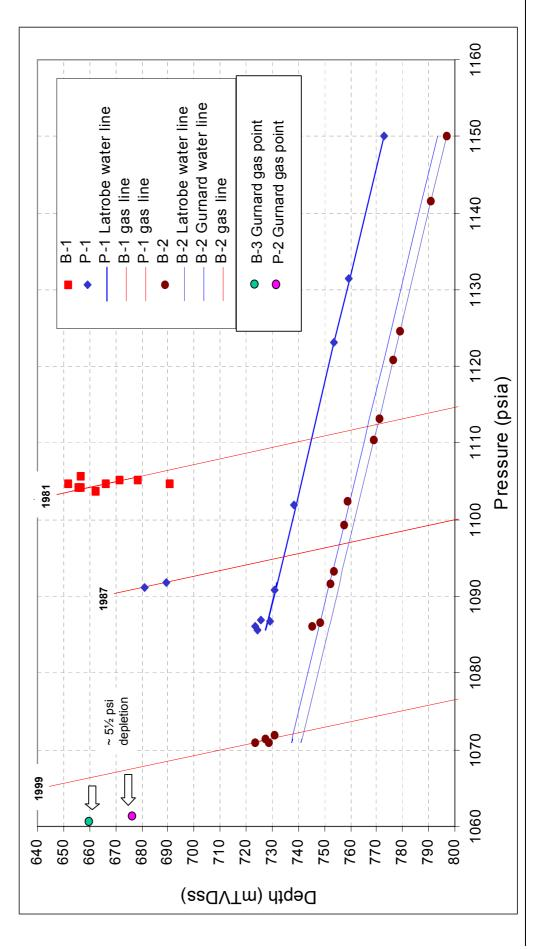


Figure 9





PBU #2 : Log-Log Pressure Match (Infinite Layer)

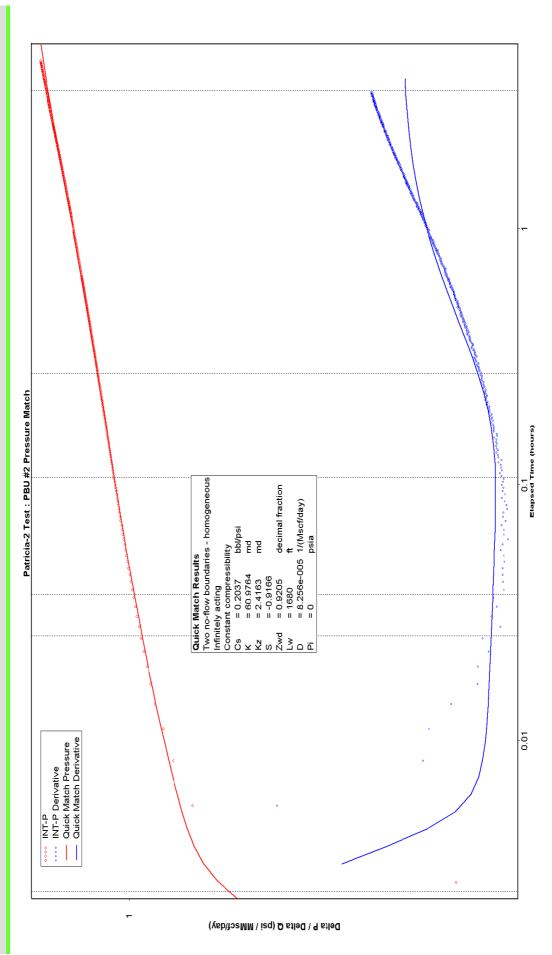


Figure 10



PBU #2 : Log-Log Pressure Match (Single Fault)

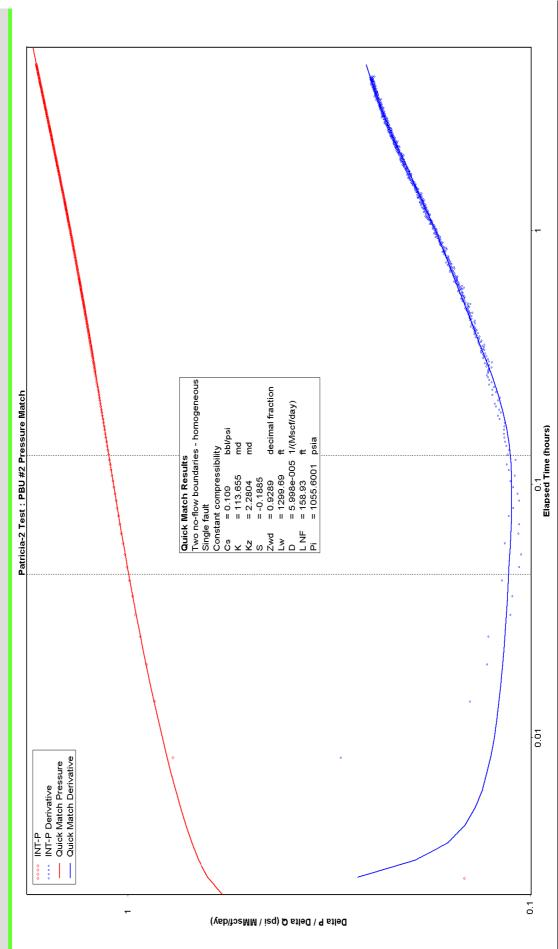


Figure 11



PBU #2 : Radial Flow Plot (Single Fault)

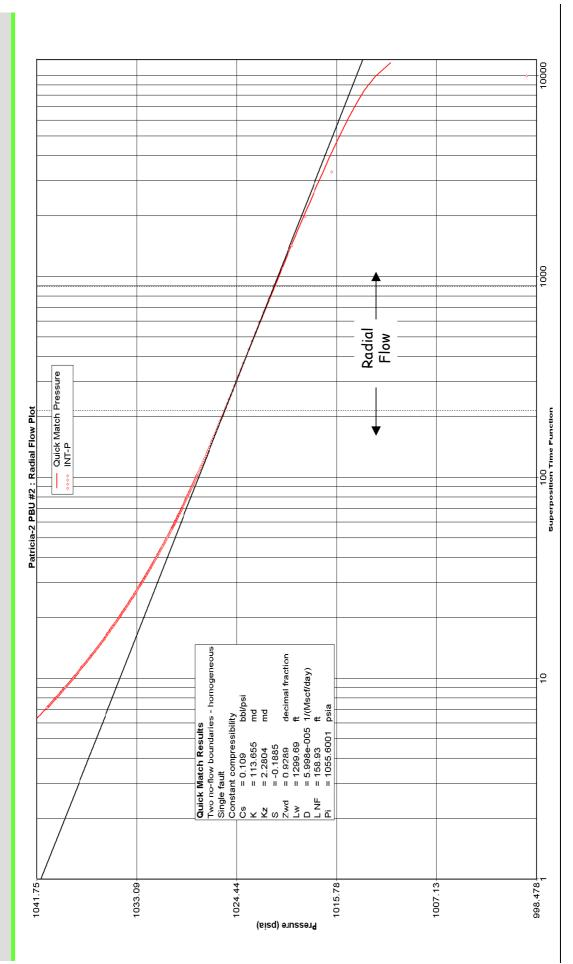
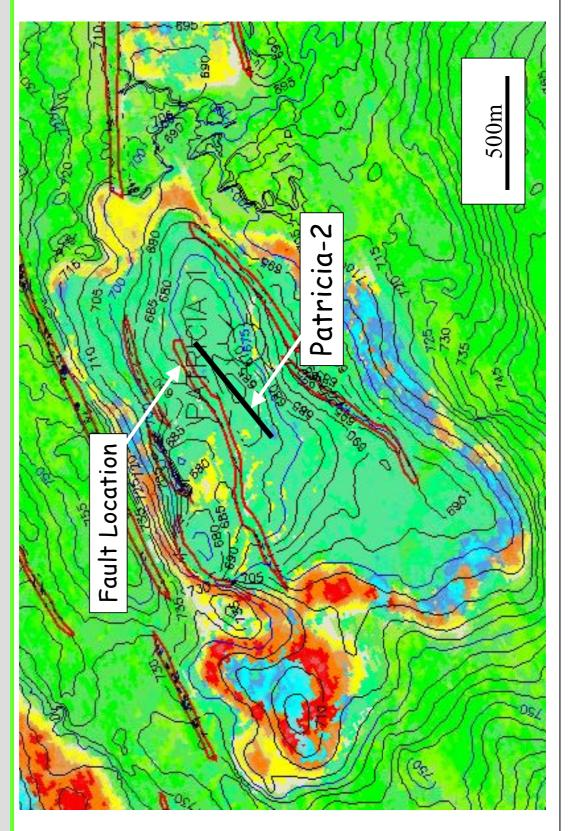


Figure 12





3D Seismic Interpretation : Wellbore/Fault Locations







PBU #3 : Pressure Match (Infinite Layer)

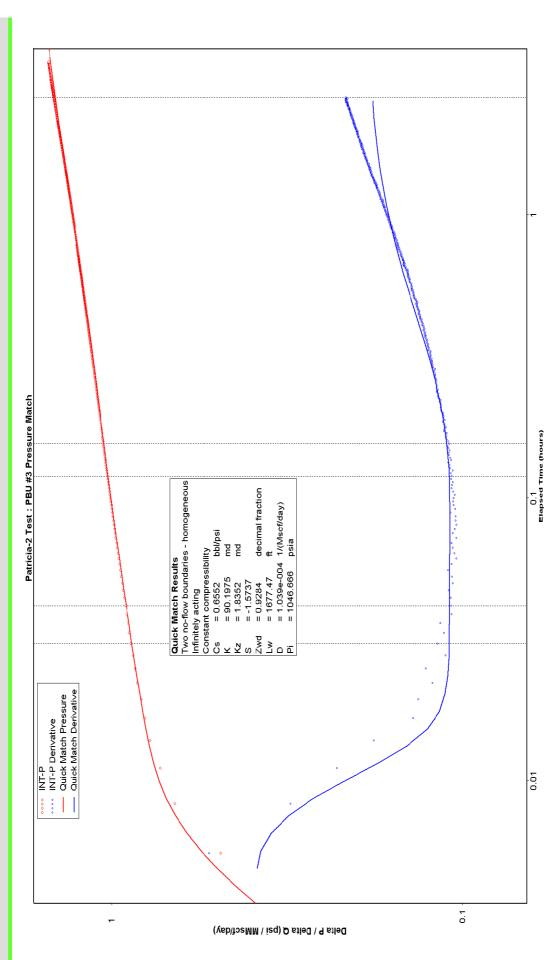
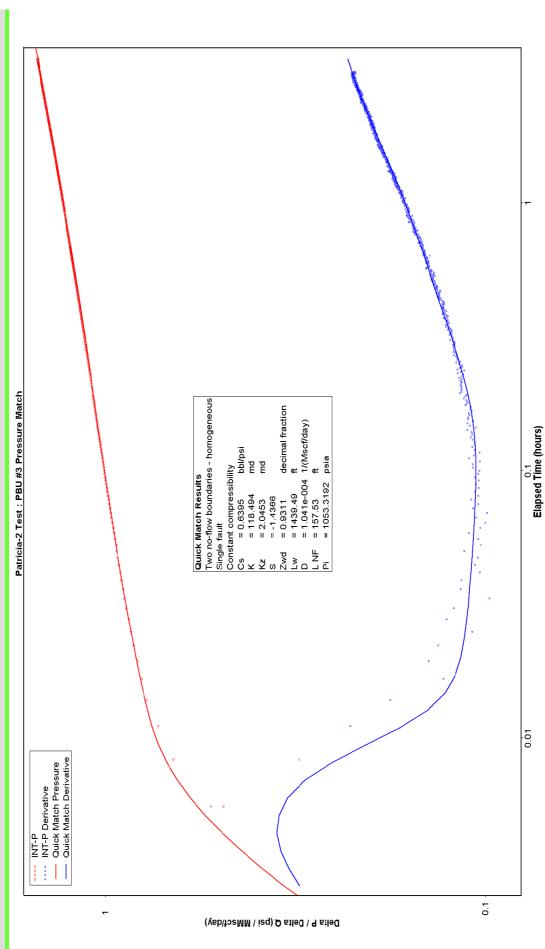


Figure 14





PBU #3 : Log-Log Pressure Match (Single Fault)





PBU #3 : Radial Flow Plot (Single Fault)

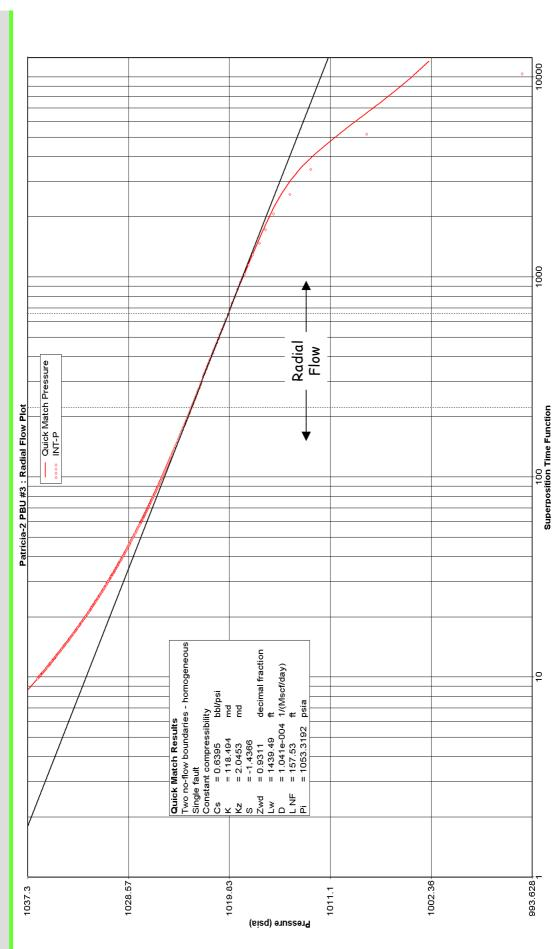


Figure 16



Pressure Match : Interpretation #1 (Infinite Layer)

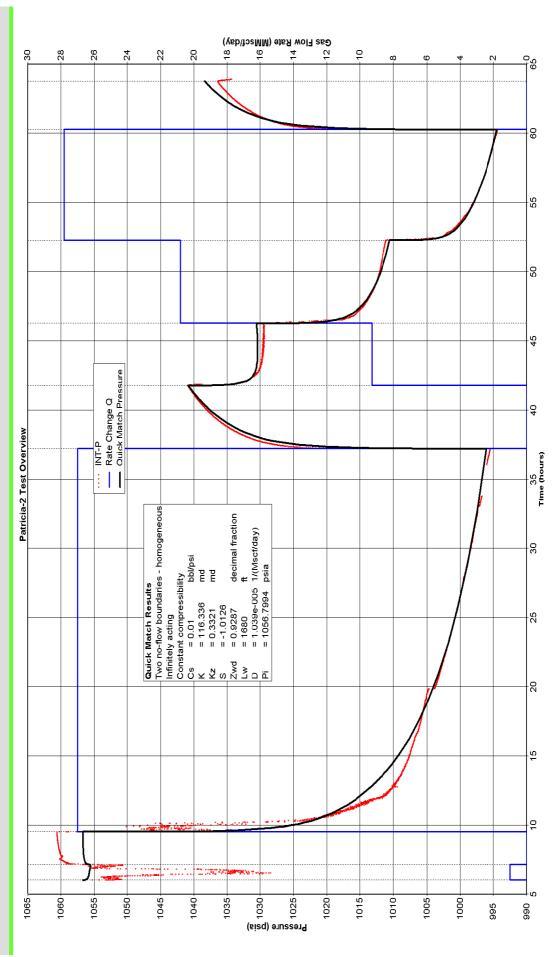


Figure 17



Pressure Match : Interpretation #2 (Infinite Layer)

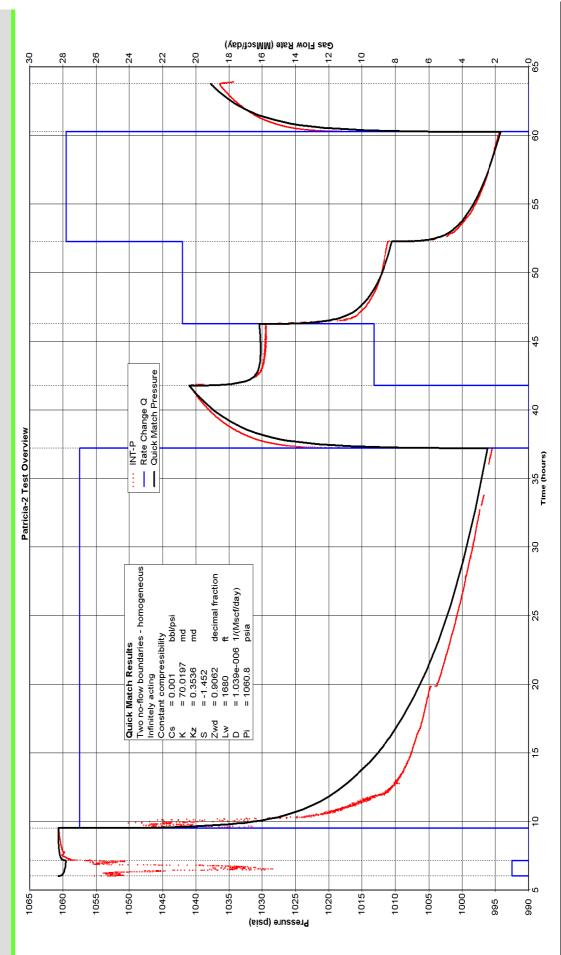


Figure 18



Pressure Match : Interpretation #3 (Single Fault)

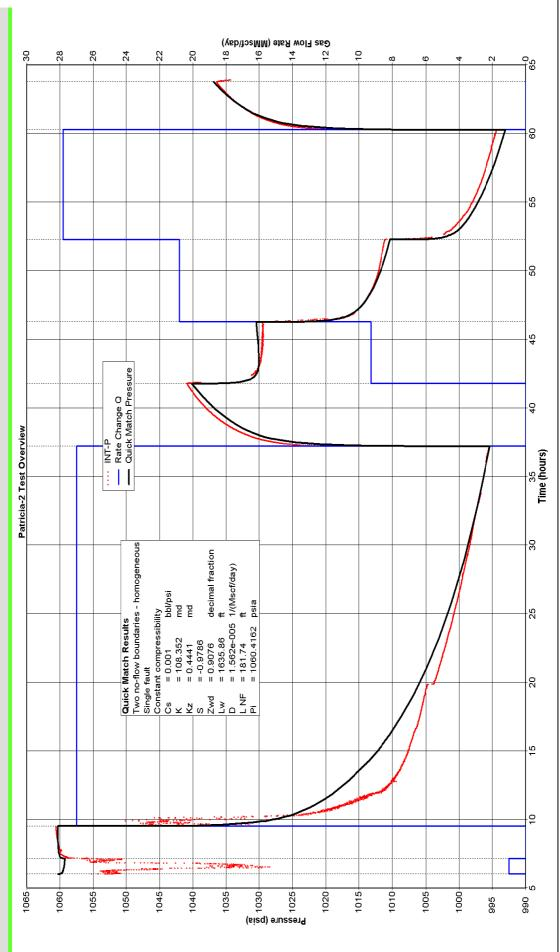


Figure 19



Pressure Match : Interpretation #4 (Closed System)

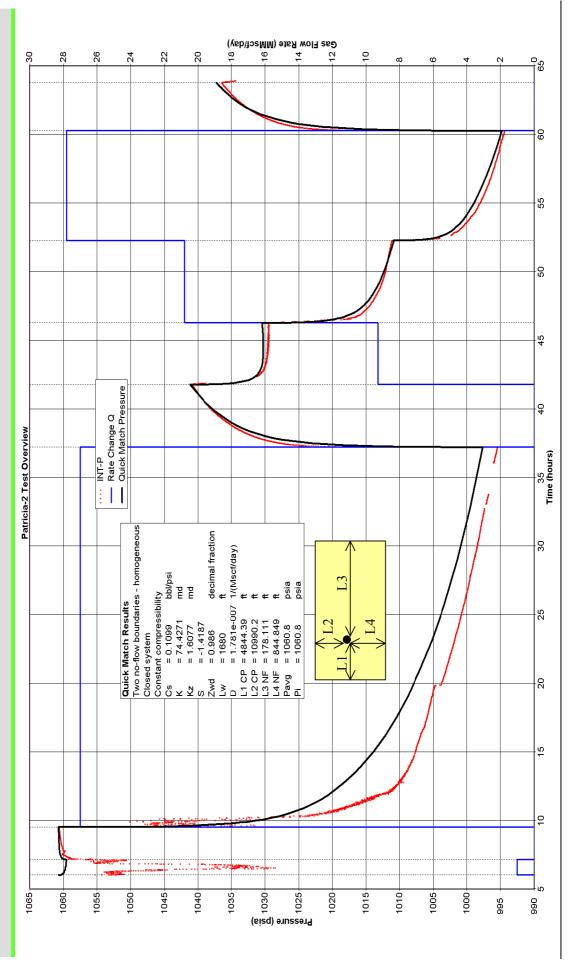


Figure 20



Patricia-2 Multi-Rate Flow Test : Cartesian Plot

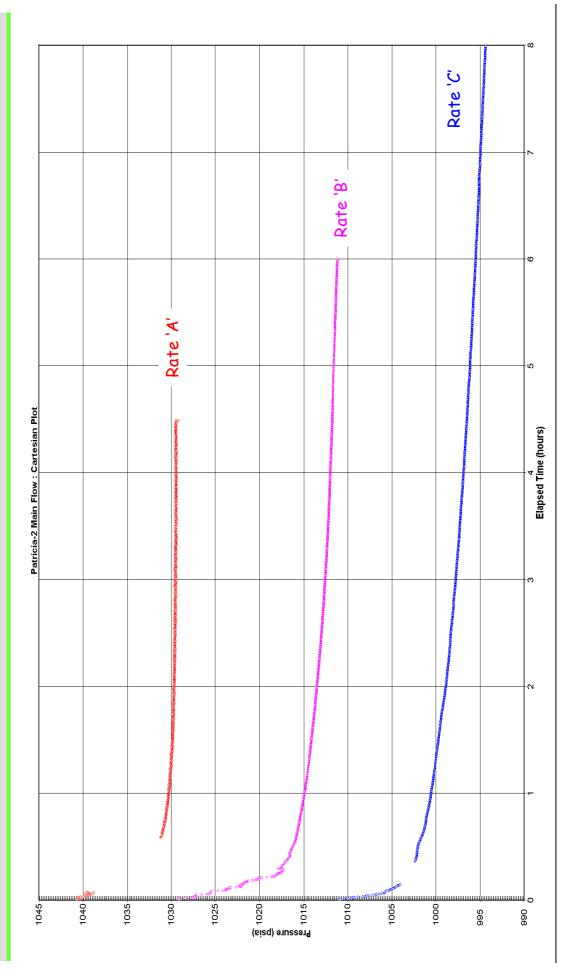


Figure 21



Patricia-2 Multi-Rate Flow : Radial Flow Plot

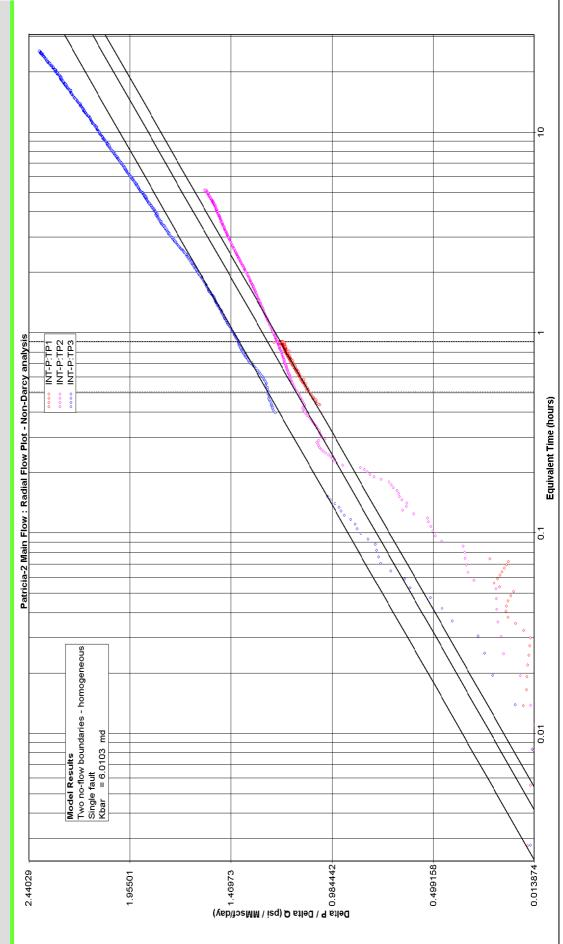


Figure 22



Multi-Rate Flow : Skin Calculation

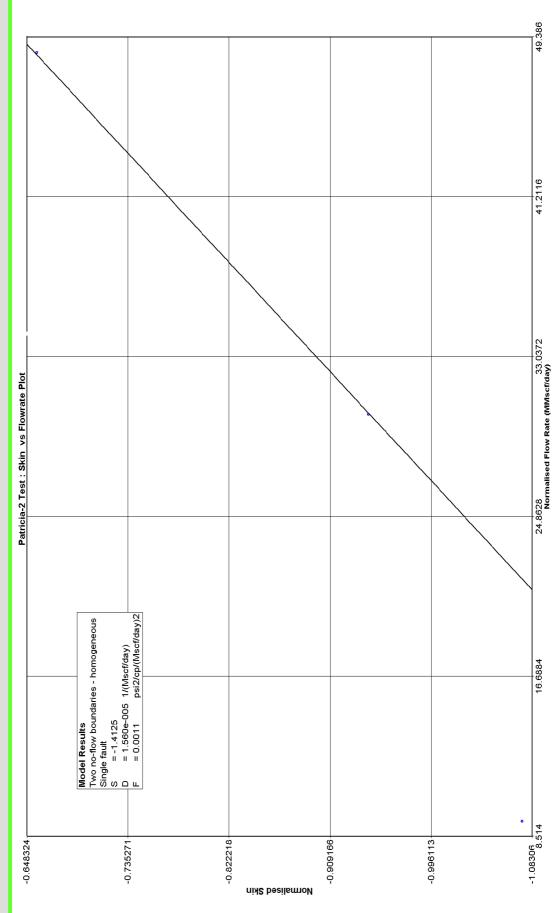
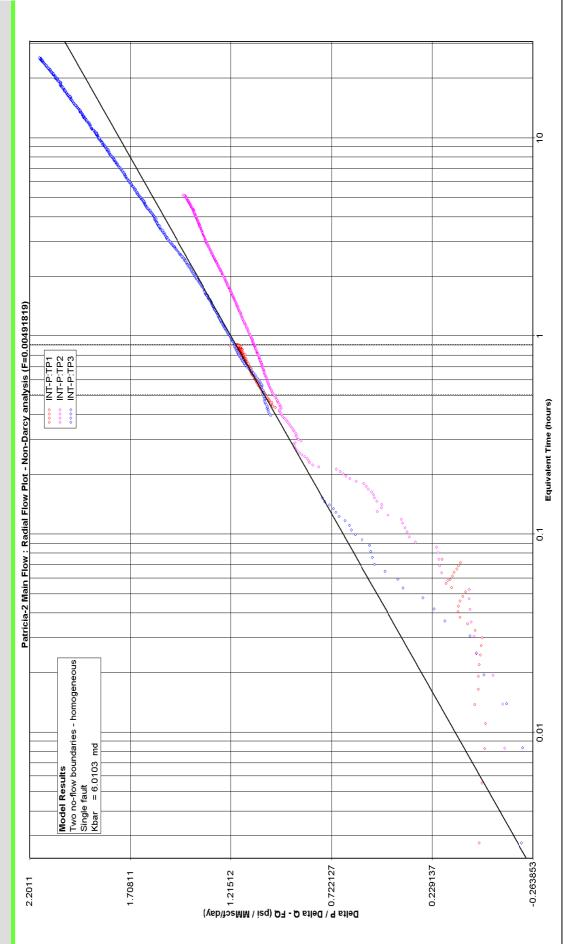


Figure 23



Multi-Rate Flow : Radial Flow Plot (inc. non-Darcy Skin)







Deliverability Analysis : 'LIT' Analysis

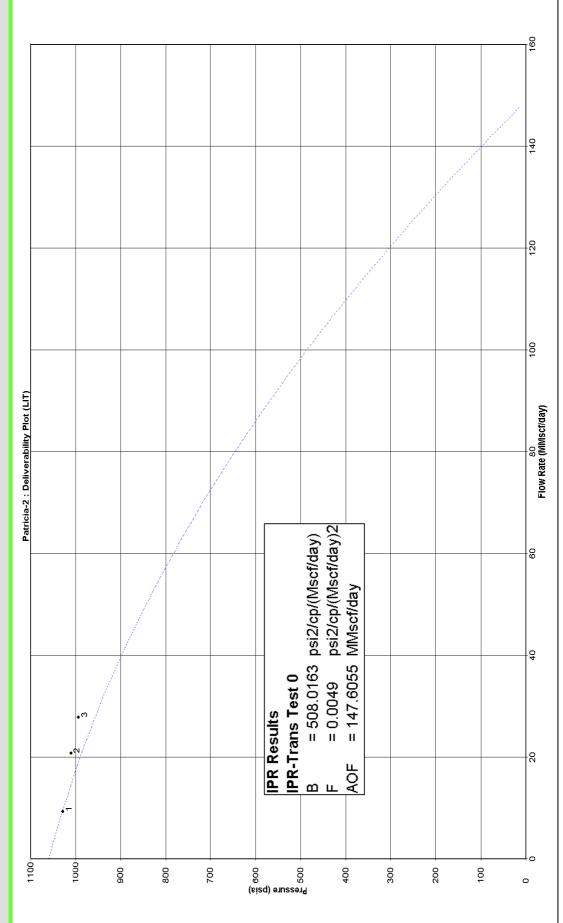


Figure 25





Deliverability Analysis : 'C & n' Analysis

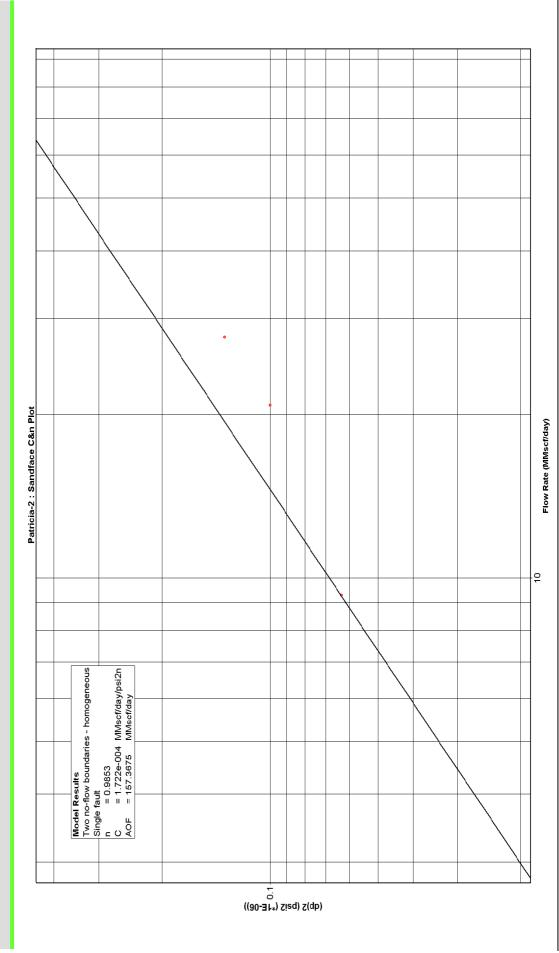


Figure 26

OMV Australia

Deliverability Analysis : 'C & n' Analysis

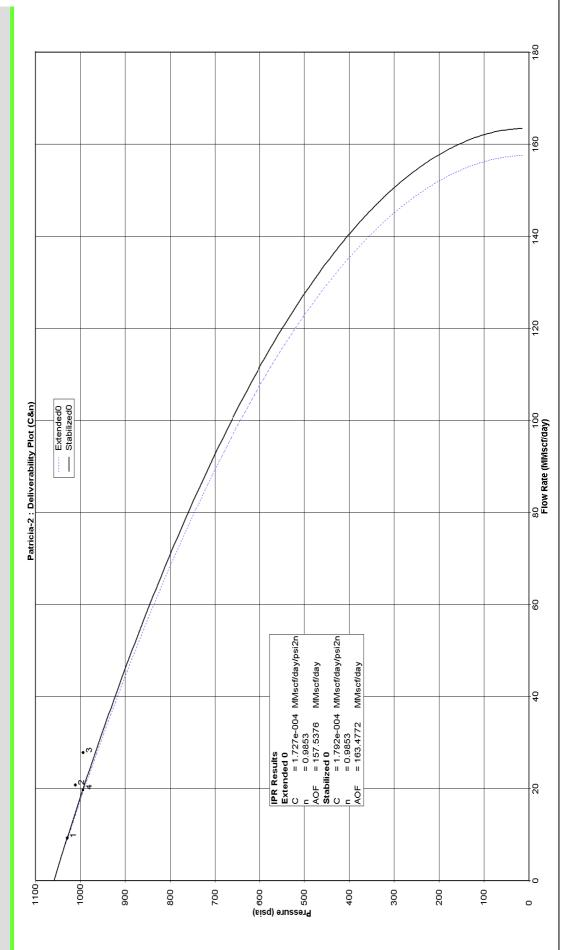


Figure 27



Deliverability Analysis : 'C & n' AOF Plot

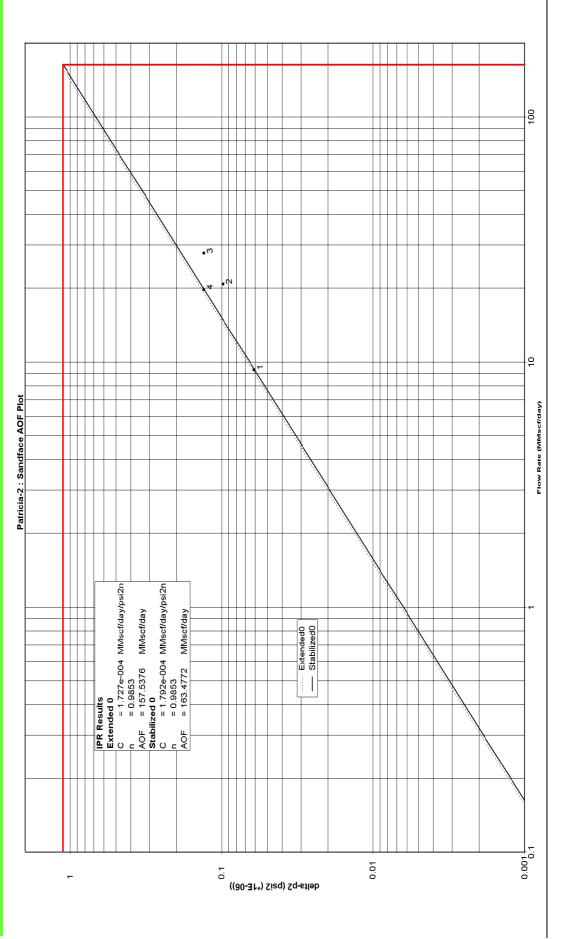


Figure 28



IPR/VLP Analysis

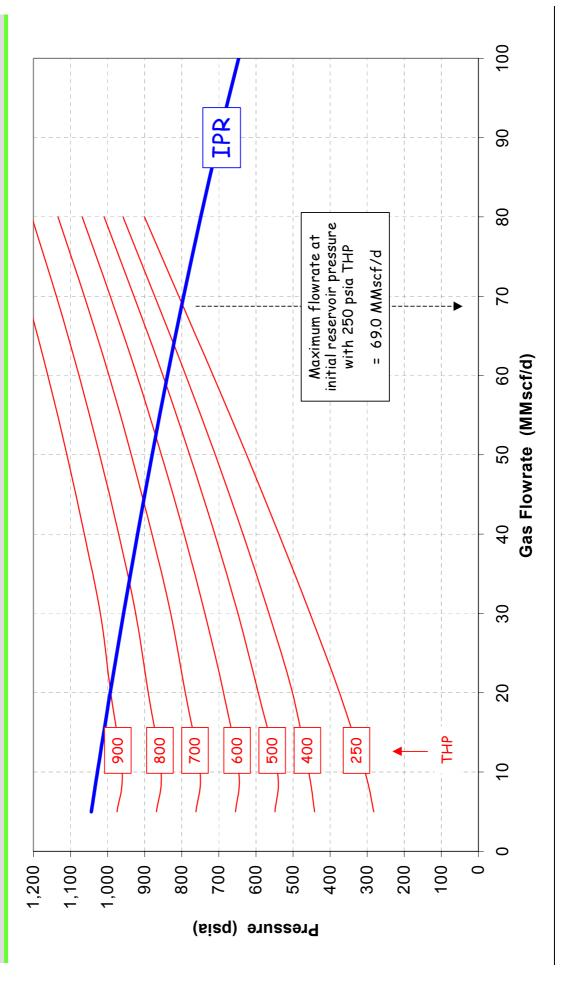


Figure 29





Patricia-2 Production Log : End of Clean-Up Flow

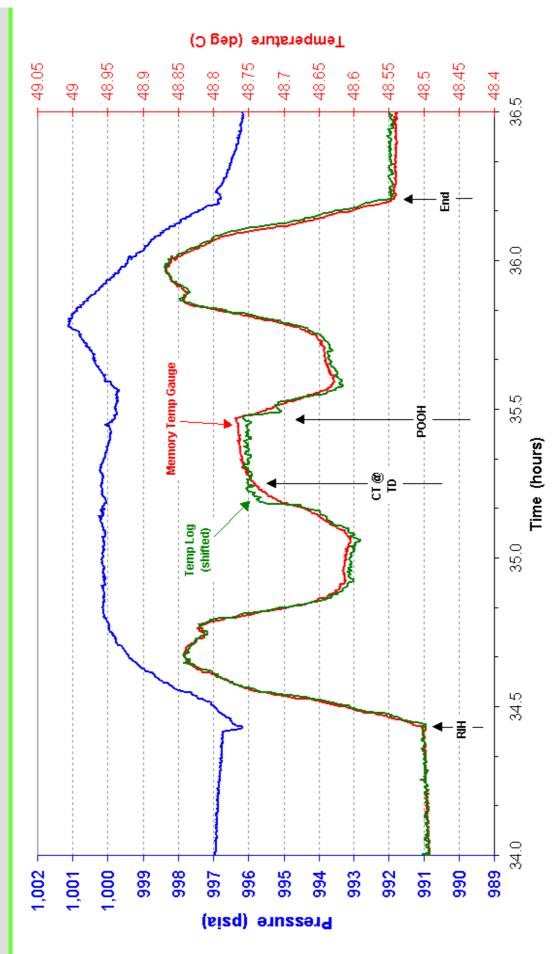


Figure 30



OMV Australia Patricia-2 Production Log : Temperature v Wellbore Length

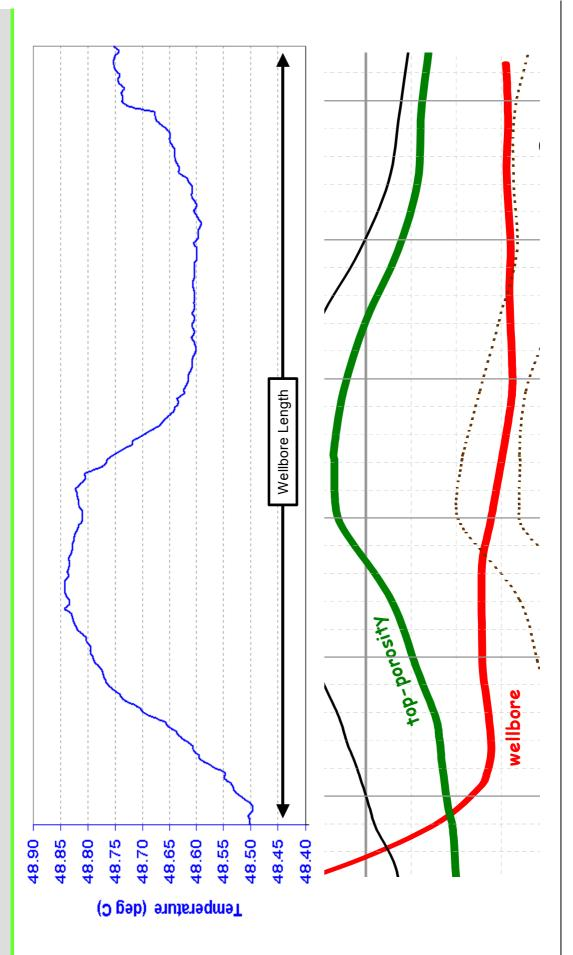


Figure 31



Patricia-2 Production Test Report (June 2002)

APPENDIX A

Expro Surface Test Data

Patricia-2 Cased-Hole Well Test. Ocean Bounty Semi-Submersible Rig. 3th-5th July 2002.

Date	Time	Choke	UcP	DcP	UcT	AnnP	SepP	SepT	Qg	CumG	Qw	CumW
\sim												
()-Jul-02 -Jul-02	1:08		ed SFT 7.90	kill w 5.99		lve. 8.84	2 25	54.11	0.00	0.00	0.00	0.00
3-Jul-02	1:15	Opene	d SFT	PMV and	d locke	ed open	•					
3-Ju1-02 3-Ju1-02	1:15	-	7.49 d SSLV	6.05	54.19	8.84	2.31	54.11	0.00	0.00	0.00	0.00
3-Jul-02	1:20	Õ	7.49	6.29	54.16	8.84		54.12	0.00	0.00	0.00	0.00
3-Ju1-02 3-Ju1-02	1:21 1:25		tubing 7.69	commen 6.23	nced ru 54.14	unning : 8.84		e at @ 1 54.12	0m/min ი 0.00	n 64/64 0.00	th adj 0.00	choke. 0.00
3-Jul-02	1:30		7.49	6.23	54.03	0.64 9.66		54.12	0.00	0.00	0.00	0.00
3-Ju1-02	1:35		7.49	6.23	54.00	9.25		54.17	0.00	0.00	0.00	0.00
3-Jul-02 3-Jul-02	1:38		7.28	6.29	54.01	n RIH a 8.84		54.19	0.00	0.00	0.00	0.00
3-Jul-02	1:45		7.49	6.29	53.95	8.84	2.31	54.19	0.00	0.00	0.00	0.00
3-Jul-02 3-Jul-02	1:50 1:55		7.49 7.28	5.99 5.99	53.92 53.90	9.25 9.25		54.19 54.11	0.00 0.00	0.00 0.00	0.00 0.00	0.00 0.00
3-Jul-02	1:56	Coil	tubing	at de	oth 200	Om RIH a	at @ 6	5m/min.				
3-Jul-02 3-Jul-02	2:00		tubing 9.53	stoppe 6.48		at Depi 10.88		m due to 54.17	problem 0.00	with S1 0.00	RO. 0.00	0.00
3-Jul-02	2:05	0	7.69	5.93	53.90	9.25	2.31	54.21	0.00	0.00	0.00	0.00
3-Jul-02 3-Jul-02	2:10 2:15		7.49 7.49	5.93 5.93	53.83 53.81	9.25 9.66		54.19 54.17	0.00 0.00	0.00 0.00	0.00 0.00	0.00 0.00
3-Jul-02	2:10		7.49	5.56	53.82	9.66		54.19	0.00	0.00	0.00	0.00
3-Ju1-02	2:25		7.28	5.99	53.83	9.25		54.15	0.00	0.00	0.00	0.00
3-Jul-02 3-Jul-02	2:28		orea g 7.49	uage. (5.93	Sauge c 53.81	9.25 9		ng contin 54.11	nued to P 0.00	0.00	0.00	0.00
3-Jul-02	2:35	0	7.49	5.99	53.76	8.84	2.25	54.16	0.00	0.00	0.00	0.00
3-Jul-02 3-Jul-02	$2:40 \\ 2:44$		7.49 ед втн	5.93 to see	53.70 Ture ca	9.25 ble co		54.09 .on in co:	0.00 1 tubin	0.00	0.00	0.00
3-Jul-02	2:45	0	7.28	5.62	53.62	8.84		54.11	0.00	0.00	0.00	0.00
3-Jul-02	2:46 2:50		nced R 7.49	IH. 5.56	53.61	8.84	2 25	54.12	0.00	0.00	0.00	0.00
()-Jul-02	2:51							to highe:		0.00	0.00	0.00
3-Ju1-02 3-Ju1-02	2:55		7.49	5.56	53.58	9.25		54.09	0.00	0.00	0.00	0.00
3-Ju1-02	3:00 3:05		7.49 7.28	5.93 5.56	53.58 53.56	9.66 9.25		54.11 54.12	0.00 0.00	0.00	0.00 0.00	0.00 0.00
3-Jul-02	3:09	Stopp	ed at	600m to	cool	N2 unit	t down	L.				
3-Jul-02 3-Jul-02	3:10 3:15		7.28 7.28	5.56 5.87	53.56 53.51	9.66 9.25		54.14 54.16	0.00 0.00	0.00	0.00 0.00	0.00 0.00
3-Jul-02	3:20	0	7.49	5.74	53.55	8.84	2.31	54.12	0.00	0.00	0.00	0.00
3-Jul-02 3-Jul-02	3:22 3:25		tubing 7.49	commer 5.87	nced pu 53.51	mping 1 8.84		400 scf/r 54.17	a. choke 0.00	set to 0.00	64/64t 0.00	h. 0.00
3-Jul-02	3:30	0	7.28	5.56	53.54	9.25	2.25	54.15	0.00	0.00		0.00
3-Jul-02 3-Jul-02	3:35		7.28			9.25		54.19 adj chol	0.00	0.00	0.00	0.00
3-Jul-02	3:40		7.69			8.84			0.00	0.00	0.00	0.00
3-Jul-02						t surge			.11 _ L	1 -	0771-74	1
3-Jul-02 3-Jul-02	3:44	Total	brine	return	is at s is at s	surge ta surge ta	ank 1. ank 2.	3bbls (ca 3bbls (ca	alculated	i rate . 1 rate :	18//b/d 1440b/d	l).
3-Ju1-02	3:45	Coil	tubing	stoppe	ed at d	lepth 89	92m co	ntinued p	oumping N	12 at 40	Oscf.	
3-Jul-02 3-Jul-02	3:45 3:47		4.85 tubing			8.84 leak in		54.23 injector.	0.00	0.00	0.00	0.00
3-Jul-02	3:50	Coil	tubing	pulled	l back	up hole	e 20m	due to su	spected	N2 loss	s in sc	reens.
3-Jul-02 3-Jul-02						urge ta 9.25		.3bbls (0	calculate 0.00	ed rate 0.00	8640b/ 0.00	d). 0.00
3-Jul-02	3:53	Coil	tubing	at de <u>r</u>	oth 872	m. Cont		pumping.		0.00	0.00	0.00
3-Jul-02 3-Jul-02	3:53 3:55			dj choł			2 55	54.23	0.00	0.00	0.00	0 00
3-Jul-02								.7bbls (d				0.00 d).
3-Ju1-02							epth o	f 792m co	ontinuing	g to pur	np at 4	00scf.
3-Jul-02 3-Jul-02						8/64". urge ta	ank 43	bbls (cal	.culated	rate 28	380b/d)	
-Jul-02	4:00	0 17	7.78	64.13	69.89	8.84	2.00	54.28	0.00	0.00	0.00	0.00
-Ju1-02 3-Ju1-02						face wi urge ta		ine. .7bbls (d	alculate	d rate	4320b/	d).
3-Jul-02	4:05	0 26	0.98	72.28	71.12	9.25		54.28		0.00	0.00	0.00
3-Jul-02 3-Jul-02				dj chok return			ank 71	bbls (cal	culated	rate 74	5005741	
3-Ju1-02								54.32		0.00	0.00	.0.00

3-Ju1-02 4:13 Coil tubing at depth 792m. 3-Jul-02 4:15 Decreased adj choke to 58/64". Total brine returns at surge tank 77bbls (calculated rate 3456b/d). 0 589.71 77.80 73.97 8.84 1.94 54.37 0.00 0.00 0.00 3-Ju1-02 4:15 3-Jul-02 4:15 0.00 3-Jul-02 4:17 Decreased adj choke to 52/64". 4:19 Total brine returns at surge tank 90.5bbls (calculated rate 3312b/d). 3-Ju1-02 4:20 Coil tubing reduced N2 rate to 300scf. 4:20 0 528.17 19.42 68.89 8.84 2.31 54.38 3-Jul-02 -Jul-02 0.00 0.00 0.00 0.00 4:24 Increased adj choke to 56/64". ⊿-Ju1-02 3-Jul-02 4:25 Increased adj choke to 58/64". 3-Jul-02 4:25 Total brine returns at surge tank 91.7bbls (calculated rate 720b/d). 3-Jul-02 4:25 0 584.60 35.67 65.72 8.84 2.25 54.38 0.00 0.00 0.00 0.00 3-Jul-02 4:29 Decreased adj choke to 50/64". 4:30 Coil tubing commenced RIH to depth of 892m continued flowing at 300scf. 3-Jul-02 3-Jul-02 4:30 Total brine returns at surge tank 96.1bbls (calculated rate 1728b/d). 3-Jul-02 4:30 0 576.21 37.94 64.04 9.66 2.25 54.46 0.00 0.00 0.00 0.003-Jul-02 4:32 Increased adj choke to 52/64". 3-Jul-02 4:35 Increased adj choke to 56/64". 3-Jul-02 4:35 Total brine returns at surge tank 97.4bbls (calculated rate 1872b/d). 3-Jul-02 4:35 0 530.01 29.97 62.96 9.66 2.25 54.47 0.00 0.00 0.00 0.00 4:36 Liquids at surface increased adj choke to 58/64". 4:36 Liquids at surface increased adj choke to 62/64". 3-Jul-02 3-Ju1-02 3-Jul-02 4:37 Increased adj choke to 64/64". 3-Ju1-02 4:40 Coil tubing at depth 892m. 3-Jul-02 4:40 Total brine returns at surge tank 99.8bbls (calculated rate 864b/d). 3-Jul-02 0 583.16 71.92 64.76 10.06 2.61 54.53 4:400.00 0.00 0.00 0.00 3-Jul-02 4:45 Total brine returns at surge tank 106.6bbls (calculated rate 1728b/d). 3-Jul-02 4:450 567.63 34.14 64.27 9.25 2.43 54.50 0.00 0.00 0.00 0.00 3-Jul-02 4:50 Total brine returns at surge tank 109.4bbls (calculated rate 2592b/d). 3-Jul-02 4:50 0 587.25 131.47 66.75 9.25 2.31 54.57 0.00 0.00 0.00 0.00 3-Jul-02 4:54 Coil tubing stopped pumping N2 and Expro choke shut in. 3-Jul-02 4:550 688.24 0.00 70.45 8.84 2.25 54.54 0.00 0.00 0.00 0.00 4:57 Total brine returns at surge tank 119.4bbls 3-Jul-02 (calculated rate 1152b/d). 3-Jul-02 5:00 0 716.86 0.00 69.59 9.25 2.43 54.52 0.00 0.00 0.00 0.00 3-Jul-02 0 726.06 9.66 2.25 54.57 5:05 0.00 67.96 0.00 0.00 0.00 0.00 5:10 3-Jul-02 0 748.14 0.00 66.81 8.84 2.25 54.53 0.00 0.00 0.00 0.00 3-Jul-02 0.00 65.69 5:15 0 767.97 8.84 2.31 54.58 0.00 0.00 0.00 0.00 ~Jul-02 5:20 0 770.42 0.22 64.44 8.84 2.31 54.55 0.00 0.00 0.00 0.00 0 765.93 Jul-02 2.25 54.57 5:25 0.00 63.25 8.43 0.00 0.00 0.00 0.00 3-Jul-02 5:30 0 760.61 0.00 62.31 8.84 2.25 54.49 0.00 0.00 0.00 0.00 0 760.20 3-Ju1-02 5:35 0.04 61.56 8.84 2.06 54.46 0.00 0.00 0.00 0.00 3-Jul-02 759.79 5:400 0.00 60.86 8.43 2.25 54.50 0.00 0.00 0.00 0.00 0 759.59 3-Jul-02 5:45 0.16 60.21 8.84 2.25 54.47 0.00 0.00 0.00 0.00 3-Jul-02 2.31 54.44 5:50 0 759.59 0.00 59.66 9.25 0.00 0.00 0.00 0.00 5:55 3-Jul-02 0 758.98 0.00 59.08 8.84 2.06 54.42 0.00 0.00 0.00 0.00 3-Jul-02 6:00 0 759.18 58.61 9.25 2.00 54.42 0.00 0.22 0.00 0.00 0.00 0 758.98 3-Jul-02 6:05 0.22 58.18 8.84 2.31 54.48 0.00 0.00 0.00 0.00 2.25 54.50 3-Jul-02 6:10 0 758.98 0.16 57.80 9.25 0.00 0.00 0.00 0.00 6:15 3-Jul-02 0 758.98 0.16 57.45 8.84 2.25 54.48 0.00 0.00 0.00 0.00 6:20 0 758.98 9.25 3-Jul-02 0.16 57.14 2.19 54.48 0.00 0.00 0.00 0.00 3-Jul-02 6:25 760.20 0 0.10 56.69 8.84 2.31 54.49 0.00 0.00 0.00 0.00 3-Jul-02 0 759.59 6:30 0.00 55.73 2.25 54.52 8.84 0.00 0.00 0.00 0.00 3-Jul-02 6:35 0 758.57 0.00 0.00 0.00 54.98 8.84 2.31 54.54 0.00 0.00 6:40 3-Jul-02 0 758.36 54.43 9.25 0.16 2.68 54.50 0.00 0.00 0.00 0.00 3-Jul-02 6:45 0 757.34 0.00 53.95 8.84 2.31 54.55 0.00 0.00 0.00 0.00 3-Jul-02 0 757.55 6:50 0.00 53.67 9.25 2.31 54.57 0.00 0.00 0.00 0.00 8.84 2.25 54.53 3-Ju1-02 6:55 0 757.14 53.44 0.22 0.00 0.00 0.00 0.00 3-Jul-02 7:00 Function tested ESD system in presence of OMV company men. 7:00 3-Jul-02 0 757.34 0.00 53.25 8.84 2.19 54.57 0.00 0.00 0.00 0.00 7:05 Held JSA on drill floor prior to opening well. 3-Jul-02 0 757.34 3-Jul-02 2.31 54.52 7:05 0.22 53.14 9.25 0.00 0.00 0.00 0.00 3-Jul-02 7:10 0 757.34 2,25 54,55 0.28 53.09 9.25 0.00 0.00 0.00 0.00 3-Jul-02 7:14 Opened well to aft flare boom via 20/64" adj choke. 3-Jul-02 7:15 Gradually increased adj choke to 24/64". 3-Jul-02 7:15 24 746.10 11.02 53.47 8.84 1.94 54.57 0.00 0.00 0.00 0.00 3-Jul-02 7:17 Gradually increased adj choke to 46/64". 7:18 Gradually increased adj choke to 64/64". Hydrocarbon gas to surface. 3-Jul-02 3-Jul-02 7:20 Brine to surface. Jul-02 7:20 64 463.37 97.61 0.00 0.00 56.11 12.12 2.61 54.64 0.00 0.00 -Jul-02 7:23 Well slugging brine and gas. 3-Jul-02 64 751.62 329.44 74.22 9.66 7:25 2.25 54.49 0.00 0.00 0.00 0.00 3-Jul-02 7:29 Well flowing predominantly N2. 68.28 9.66 65.72 9.25 3-Jul-02 7:30 64 769.81 187.09 2.31 54.55 0.00 0.00 0.00 0.00 3-Jul-02 7:35 64 802.11 161.15 2.31 54.65 0.00 0.00 0.00 0.00 3-Jul-02 7:37 Hydrocarbon to surface. Commenced gradually increasing choke to 72/64".

7:40 Gradually increased adj choke to 76/64". 7:40 76 758.57 232.84 64.61 9.25 2.55 54. 3-Ju1-02 3-Ju1-02 64.61 9.25 2.55 54.66 0.00 0.00 0.00 0.00 7:42 Gradually increased adj choke to 80/64". 3-Jul-02 80 675.16 363.47 69.00 9.66 2.31 54.71 3-Ju1-02 7:45 0.00 0.00 0.00 0.00 80 840.54 233.03 73.61 9.66 2.00 54.74 3-Jul-02 7:50 0.00 0.00 0.00 0.00 3-Jul-02 7:51 Manipulated adj choke to prevent plugging. 3-Jul-02 7:52 Gradually increased adj choke to 100/64". 7:54 Gradually increased adj choke to 112/64". Well slugging gas and brine. Jul-02 -Jul-02 7:55 112 645.11 496.56 71.60 9.25 1.94 54.80 0.00 0.00 0.00 0.00 8:00 Gradually increased adj choke to 128/64". 3-Jul-02 8:00 BS&W = 100% brine, trace sediment, pH = 6 ,Cl from refrac 117,000ppm. 8:00 Draeger showed 1.2 % CO2 by volume,0ppm H2S. Water SG 1.095 @ 57F. 8:00 128 633.04 528.51 76.71 9.66 2.25 54.84 0.00 0.00 0.00 3-Jul-02 3-Jul-02 3-Jul-02 0.00 -8:05 3-Jul-02 128 634.89 526.06 76.88 9.25 2.25 54.86 0.00 0.00 0.00 0.00 2.25 54.952.25 55.003-Jul-02 8:10 128 643.27 539.36 76.87 9.25 0.00 0.00 0.00 0.00 128 607.70 492.75 3-Jul-02 77.53 8:15 9.25 0.00 0.00 0.00 0.00 2.31 55.08 3-Ju1-02 8:20 128 650.43 555.74 77.16 9.25 0.00 0.00 0.00 0.00 3-Jul-02 8:25 128 663.30 548.69 77.52 9.25 2.06 55.09 0.00 0.00 0.00 0.00 8:30 Well flowing predominantly brine, trace sediment. 8:30 128 637.75 522.44 77.48 9.66 2.31 55.17 0. 8:35 128 655.13 555.37 77.65 9.66 2.61 55.18 0. 3-Jul-02 3-Jul-02 0.00 0.00 0.00 0.00 3-Jul-02 0.00 0.00 0.00 0.00 8:40 3-Ju1-02 128 652.06 534.46 77.86 9.25 2.25 55.27 0.00 0.00 0.00 0.00 3-Jul-02 8:45 128 627.73 508.95 77.55 9.66 2.61 55.19 0.00 0.00 0.00 0.00 3-Jul-02 8:50 128 658.19 562.79 77.65 2.25 55.20 0.00 9.25 0.00 0.00 0.00 3-Jul-02 128 606.06 520.54 2.49 55.27 8:55 77.82 9.25 0.00 0.00 0.00 0.00 3-Jul-02 9:00 BS&W = 100% brine, trace sediment, pH = 6 ,Cl from refrac 120,000ppm. 3-Jul-02 9:00 Draeger showed 1.5 % CO2 by volume, 0ppm H2S. Water SG 1.096 @ 52F. 128 641.84 552.92 128 653.49 562.98 9.25 2.43 55.29 2.25 55.31 3-Jul-02 9:00 77.65 0.00 0.00 0.00 0.00 3-Jul-02 9:05 77.53 9.66 0.00 0.00 0.00 0.00 2.25 55.33 128 635.30 539.18 9.25 3-Jul-02 9:10 77.39 0.00 0.00 0.00 0.00 3-Jul-02 9:15 128 662.48 562.06 77.20 9.25 2.12 55.44 0.00 0.00 0.00 0.00 3-Jul-02 9:20 128 632.23 542.25 77.23 9.25 2.25 55.44 0.00 0.00 0.00 0.00 3-Jul-02 9:24 Inspected sand catcher for debris. Retrieved traces of rust fragments. 3-Jul-02 9:25 128 623.64 528.69 76.85 9.66 2.31 55.47 0.00 0.00 0.00 0.00 3-Jul-02 9:30 128 651.85 557.82 76.52 9.25 2.25 55.53 0.00 0.00 0.00 0.00 128 663.71 571.99 3-Jul-02 9:35 9.66 76.46 2.25 55.52 0.00 0.00 0.00 0.00 3-Jul-02 9:39 Diverted flow via test sep. ∿-Jul-02 128 630.80 528.26 9.25336.49 68.61 9:40 76.13 0.00 0.00 0.00 0.00 Jul-02 128 626.50 524.89 75.64 9.25332.38 63.16 0.00 9:45 0.00 0.00 0.00 3-Jul-02 9:50 Installed 3.750" orifice plate into gas meter run. 128 636.52 533.66 75.72 9.25332.81 63.70 0.00 3-Jul-02 9:50 4.43 0.02 0.00 3-Jul-02 9:51 Raised orifice plate. 9:53 Installed 3.500" orifice plate into gas meter run. 3-Ju1-02 128 633.04 530.78 75.53 8.84335.75 63.57 3-Jul-02 9:55 0.05 0.00 0.00 9.06 3-Jul-02 10:00 BS&W = 100% brine pH = 6 ,Cl from refrac 120,000ppm. 3-Jul-02 10:00 Draeger showed 1.4 % CO2 by volume, 0ppm H2S. Gas SG 0.571. Water SG 1.096 75.39 9.25338.57 63.21 3-Jul-02 10:00 128 627.73 527.16 22.87 0.13 0.00 0.00 3-Jul-02 10:05 128 632.84 530.53 75.45 8.84336.67 63.27 23.01 0.21 0.00 0.00 128 630.39 531.33 3-Jul-02 10:10 75.54 8.84339.92 63.18 23.30 0.29 0.00 0.00 3-Jul-02 10:15 Brine returns at surge tank 5.25bbls (calculated rate 504b/d). 3-Jul-02 10:15 128 630.80 531.94 75.39 9.25340.60 63.20 23.31 0.37 50 0.37 504.00 5.25 3-Jul-02 10:20 128 628.34 530.41 8.84344.03 62.98 0.45 504.00 75.27 23.50 5.25 128 633.25 531.88 3-Jul-02 10:25 75.16 8.84341.46 62.88 23.47 0.53 504.00 5.25 3-Jul-02 10:30 Brine returns at surge tank 10.5bbls (calculated rate 504b/d). 3-Jul-02 10:30 128 634.27 535.01 75.09 9.66347.77 62.86 23.78 0.61 50 0.61 504.00 10.50 3-Jul-02 10:35 128 633.86 535.19 9.25345.87 62.39 0.70 504.00 74.72 23.99 10.50 3-Jul-02 10:40 128 632.64 533.78 74.76 9.66346.79 62.22 24.01 0.78 504.00 10.50 3-Jul-02 10:45 Brine returns at surge tank 15.7bbls (calculated rate 499b/d). 3-Jul-02 10:45 128 631.62 533.60 74.45 9.66348.57 62.11 24.09 0.86 49 0.86 499.20 0.95 499.20 15.70 3-Jul-02 10:50 128 633.66 535.69 74.35 9.66349.98 61.86 24.56 15.70 3-Jul-02 10:55 128 630.39 534.15 74.41 9.66352.43 61.83 25.30 1.04 499.20 15.70 3-Jul-02 11:00 BS&W = 100% brine pH = 7 ,Cl from refrac 120,000ppm. 3-Jul-02 11:00 Draeger showed 1.4 % CO2 by volume,0ppm H2S. Gas SG 0.576. Water SG 1.096 3-Jul-02 11:00 Brine returns at surge tank 19.8bbls (calculated rate 394b/d). 3-Jul-02 11:00 128 632.23 535.56 74.12 9.66352.13 61.68 25.35 1.13 394.00 19.80 3-Jul-02 11:05 128 631.41 536.12 74.25 9.66352.86 61.68 25.30 1.21 394.00 19.80 128 630.18 534.15 3-Jul-02 11:10 74.28 10.06352.86 61.69 25.37 1.30 394.00 19.80 3-Jul-02 11:15 Brine returns at surge tank 24.2bbls (calculated rate 422b/d). Jul-02 11:15 128 631.62 535.87 9.25355.38 61.41 73.85 25.46 1.39 422.00 24.20 128 632.64 536.73 -Jul-02 11:20 25.49 73.98 9.25354.46 61.40 1.48 422.00 24.20 128 632.84 537.22 1.57 422.00 3-Jul-02 11:25 73.92 9.66355.19 61.19 25.54 24.20 3-Jul-02 11:30 Brine returns at surge tank 27.7bbls (calculated rate 336b/d). 9.66357.22 61.02 $\begin{array}{c} 1.66 & 336.00 \\ 1.74 & 336.00 \end{array}$ 3-Jul-02 11:30 128 632.23 537.83 73.87 25.65 27.70 128 633.04 537.40 3-Jul-02 11:35 73.93 10.48355.19 61.13 25.63 27.70 3-Jul-02 11:40 128 632.64 538.81 73.80 9.25357.28 61.04 25.71 1.83 336.00 27.70

3-Jul-02 11:45 F	Brine returns at surge tank 30.9bbls (calculated rate 302b/d).
3 - Ju = -02 + 11 + 45	128 632.23 537.65 73.90 9.66357.22 61.03 25.72 1.92 302.00 30.90 128 633.86 539.30 73.63 9.66358.81 60.88 25.79 2.01 302.00 30.90
	128633.86539.3073.639.66358.8160.8825.792.01302.0030.90128632.84538.4573.749.25359.1860.9425.852.10302.0030.90
	<pre>Hz0 052.04 550.45 75.74 5.25559.10 00.94 25.85 2.10 502.00 50.90 BS&W = 100% brine pH = 7 ,Cl from refrac 225,000ppm.</pre>
3-Jul-02 12:00 r	Draeger showed 1.4 % CO2 by volume, Oppm H2S. Gas SG 0.576. Water SG 1.095
	Brine returns at surge tank 33.9bbls (calculated rate 288b/d).
()Jul-02 12:00	128 632.64 538.81 73.88 9.66359.73 61.01 25.86 2.19 288.00 33.90
	Inspected sand catcher for debris. Retrieved traces of rust fragments.
	128 632.84 539.24 74.04 10.48359.98 61.12 25.91 2.28 288.00 33.90
	128 633.86 539.86 74.14 9.66360.47 61.18 25.91 2.37 288.00 33.90
	Brine returns at surge tank 36.1bbls (calculated rate 211b/d).
	128 633.86 540.16 74.13 10.06361.63 61.14 26.02 2.46 211.00 36.10
	128633.86539.4974.0310.06361.8861.0826.052.55211.0036.10128633.86539.2474.129.25361.6361.1026.032.64211.0036.10
	128 633.86 539.24 74.12 9.25361.63 61.10 26.03 2.64 211.00 36.10 Brine returns at surge tank 38.4bbls (calculated rate 221b/d).
	128 634.48 540.59 74.31 9.66362.80 61.12 26.14 2.73 221.00 38.40
	128 635.30 541.08 74.22 10.48362.80 61.15 26.14 2.82 221.00 38.40
	128 634.27 540.84 74.39 10.88363.35 61.25 26.14 2.92 221.00 38.40
3-Jul-02 12:45 E	Brine returns at surge tank 40.8bbls (calculated rate 230b/d).
	128 634.48 541.57 74.44 9.66363.96 61.29 26.21 3.01 230.00 40.80
	128 634.07 540.96 74.45 9.66363.29 61.34 26.22 3.10 230.00 40.80
	128 634.07 541.57 74.41 10.48364.58 61.29 26.25 3.19 230.00 40.80
3-JUL-02 13:00 B	BS&W = 100% brine pH = 7 ,Cl from refrac 110,000ppm.
3 - 5 - 3 - 2 - 13 - 02 - 13 - 00 - 12 - 02 - 13 - 00 - 12 - 00 - 10 - 00 - 10 - 00 - 10 - 00 - 10 - 00 - 10 - 00 - 10 - 00 - 10 - 00 - 10 - 00 - 10 - 00 - 10 - 00 - 10 - 00 - 10 - 00 - 10 - 00 - 10 - 00	Draeger showed 1.5 % CO2 by volume, 0ppm H2S. Gas SG 0.578. Water SG 1.093
3-Jul-02 13:00 E	Brine returns at surge tank 43.4bbls (calculated rate 250b/d). 128 635.50 542.31 74.66 10.48363.78 61.42 26.24 3.28 230.00 43.40
	128 634.89 542.13 74.65 9.66365.25 61.42 26.25 3.37 230.00 43.40
	128 635.50 542.49 74.60 10.48364.76 61.45 26.27 3.46 230.00 43.40
	Brine returns at surge tank 45.5bbls (calculated rate 202b/d).
3-Jul-02 13:15	128 635.09 542.80 74.56 10.06365.93 61.39 26.27 3.55 202.00 45.50
	128 634.89 542.55 74.52 10.48366.54 61.46 26.32 3.65 202.00 45.50
	128 634.89 542.49 74.52 10.48366.60 61.31 26.33 3.74 202.00 45.50
3-Jul-02 13:30 B	Brine returns at surge tank 47.8bbls (calculated rate 221b/d).
	128 635.30 543.04 74.60 10.06366.97 61.36 26.37 3.83 221.00 47.80
	128635.71543.2374.5310.48367.4061.3526.383.92221.0047.80128636.11543.6074.629.66366.8561.3926.394.01221.0047.80
	140 000.11 040.00 74.02 0.00000.00 01.00 20.00 40.00 47.00
$-2^{-1} - 1^{-1} - 0^{-1} - 1^{-1} - $	
	Brine returns at surge tank 50.0bbls (calculated rate 211b/d).
↓Jul-02 13:45	Brine returns at surge tank 50.0bbls (calculated rate 211b/d). 128 635.71 543.11 74.73 10.06367.34 61.41 26.40 4.10 211.00 50.00
Jul-02 13:45 3-Jul-02 13:50	Brine returns at surge tank 50.0bbls (calculated rate 211b/d).128 635.71 543.1174.73 10.06367.34 61.4126.404.10 211.0050.00128 635.50 543.4174.66 10.06368.56 61.3626.464.19 211.0050.00
Jul-02 13:45 3-Jul-02 13:50 3-Jul-02 13:55 3-Jul-02 13:55 3-Jul-02 14:00 B	Brine returns at surge tank 50.0bbls (calculated rate 211b/d). 128 635.71 543.11 74.73 10.06367.34 61.41 26.40 4.10 211.00 50.00 128 635.50 543.41 74.66 10.06368.56 61.36 26.46 4.19 211.00 50.00 128 636.32 543.90 74.60 10.48368.62 61.37 26.48 4.29 211.00 50.00 BS&W = 100% brine pH = 6 ,Cl from refrac 110,000ppm.
Jul-02 13:45 3-Jul-02 13:50 3-Jul-02 13:55 3-Jul-02 14:00 B 3-Jul-02 14:00 D	Brine returns at surge tank 50.0bbls (calculated rate 211b/d). 128 635.71 543.11 74.73 10.06367.34 61.41 26.40 4.10 211.00 50.00 128 635.50 543.41 74.66 10.06368.56 61.36 26.46 4.19 211.00 50.00 128 636.32 543.90 74.60 10.48368.62 61.37 26.48 4.29 211.00 50.00 BS&W = 100% brine pH = 6 ,Cl from refrac 110,000ppm. Draeger showed 1.5 % CO2 by volume,0ppm H2S. Gas SG 0.578. Water SG 1.093
Jul-02 13:45 3-Jul-02 13:50 3-Jul-02 13:55 3-Jul-02 14:00 B 3-Jul-02 14:00 D 3-Jul-02 14:00 B	Brine returns at surge tank 50.0bbls (calculated rate 211b/d). 128 635.71 543.11 74.73 10.06367.34 61.41 26.40 4.10 211.00 50.00 128 635.50 543.41 74.66 10.06368.56 61.36 26.46 4.19 211.00 50.00 128 636.32 543.90 74.60 10.48368.62 61.37 26.48 4.29 211.00 50.00 BS&W = 100% brine pH = 6 ,Cl from refrac 110,000ppm. Braeger showed 1.5 % CO2 by volume,0ppm H2S. Gas SG 0.578. Water SG 1.093 Brine returns at surge tank 51.75bbls (calculated rate 168b/d).
Jul-02 13:45 3-Jul-02 13:50 3-Jul-02 13:55 3-Jul-02 14:00 B 3-Jul-02 14:00 D 3-Jul-02 14:00 B 3-Jul-02 14:00 I	Brine returns at surge tank 50.0bbls (calculated rate 211b/d).128 635.71 543.1174.73 10.06367.34 61.4126.404.10 211.00128 635.50 543.4174.66 10.06368.56 61.3626.464.19 211.00128 636.32 543.9074.60 10.48368.62 61.3726.484.29 211.0050.0035&W = 100% brine pH = 6 ,Cl from refrac 110,000ppm.Draeger showed 1.5 % CO2 by volume,0ppm H2S. Gas SG 0.578. Water SG 1.093Brine returns at surge tank 51.75bbls (calculated rate 168b/d)28 635.71 544.0374.679.66368.62 61.3726.494.38 168.0051.75
Jul-02 13:45 J-Jul-02 13:50 3-Jul-02 13:55 3-Jul-02 14:00 B 3-Jul-02 14:00 D 3-Jul-02 14:00 B 3-Jul-02 14:00 1 3-Jul-02 14:05 1	Brine returns at surge tank 50.0bbls (calculated rate 211b/d). 128 635.71 543.11 74.73 10.06367.34 61.41 26.40 4.10 211.00 50.00 128 635.50 543.41 74.66 10.06368.56 61.36 26.46 4.19 211.00 50.00 128 635.32 543.90 74.60 10.48368.62 61.37 26.48 4.29 211.00 50.00 3S&W = 100% brine pH = 6 ,Cl from refrac 110,000ppm. Braeger showed 1.5 % CO2 by volume,0ppm H2S. Gas SG 0.578. Water SG 1.093 Brine returns at surge tank 51.75bbls (calculated rate 168b/d). .28 635.71 544.03 74.67 9.66368.62 61.37 26.49 4.38 168.00 51.75 .28 635.91 544.70 74.73 10.06369.18 61.42 26.51 4.47 168.00 51.75
Jul-02 13:45 J-Jul-02 13:50 J-Jul-02 13:55 J-Jul-02 14:00 B J-Jul-02 14:00 D J-Jul-02 14:00 B J-Jul-02 14:00 1 J-Jul-02 14:05 1 J-Jul-02 14:10 1	Brine returns at surge tank 50.0bbls (calculated rate 211b/d). 128 635.71 543.11 74.73 10.06367.34 61.41 26.40 4.10 211.00 50.00 128 635.50 543.41 74.66 10.06368.56 61.36 26.46 4.19 211.00 50.00 128 636.32 543.90 74.60 10.48368.62 61.37 26.48 4.29 211.00 50.00 128 636.32 543.90 74.60 10.48368.62 61.37 26.48 4.29 211.00 50.00 85&W = 100% brine pH = 6 ,Cl from refrac 110,000ppm. Braeger showed 1.5 % CO2 by volume,0ppm H2S. Gas SG 0.578. Water SG 1.093 Brine returns at surge tank 51.75bbls (calculated rate 168b/d). .28 635.71 544.03 74.67 9.66368.62 61.37 26.49 4.38 168.00 51.75 .28 635.91 544.70 74.73 10.06369.18 61.42 26.51 4.47 168.00 51.75 .28 636.52 544.76 74.74 10.48368.62 61.41 26.51 4.56 168.00 51.75
Jul-02 13:45 J-Jul-02 13:50 J-Jul-02 13:55 J-Jul-02 14:00 B J-Jul-02 14:00 D J-Jul-02 14:00 B J-Jul-02 14:00 1 J-Jul-02 14:05 1 J-Jul-02 14:10 1 J-Jul-02 14:15 B	Brine returns at surge tank 50.0bbls (calculated rate 211b/d). 128 635.71 543.11 74.73 10.06367.34 61.41 26.40 4.10 211.00 50.00 128 635.50 543.41 74.66 10.06368.56 61.36 26.46 4.19 211.00 50.00 128 636.32 543.90 74.60 10.48368.62 61.37 26.48 4.29 211.00 50.00 128 636.32 543.90 74.60 10.48368.62 61.37 26.48 4.29 211.00 50.00 3S&W = 100% brine pH = 6 ,Cl from refrac 110,000ppm. Draeger showed 1.5 % CO2 by volume,0ppm H2S. Gas SG 0.578. Water SG 1.093 Brine returns at surge tank 51.75bbls (calculated rate 168b/d). .28 635.71 544.03 74.67 9.66368.62 61.37 26.49 4.38 168.00 51.75 .28 635.91 544.70 74.73 10.06369.18 61.42 26.51 4.47 168.00 51.75 .28 636.52 544.76 74.74 10.48368.62 61.41 26.51 4.56 168.00 51.75 .38 rine returns at surge tank 53.5bbls (calculated rate 168b/d).
Jul-02 13:45 J-Jul-02 13:50 J-Jul-02 13:55 J-Jul-02 14:00 B J-Jul-02 14:00 D J-Jul-02 14:00 I J-Jul-02 14:00 1 J-Jul-02 14:05 1 J-Jul-02 14:10 1 J-Jul-02 14:15 B J-Jul-02 14:15 1	Brine returns at surge tank 50.0bbls (calculated rate 211b/d). 128 635.71 543.11 74.73 10.06367.34 61.41 26.40 4.10 211.00 50.00 128 635.50 543.41 74.66 10.06368.56 61.36 26.46 4.19 211.00 50.00 128 636.32 543.90 74.60 10.48368.62 61.37 26.48 4.29 211.00 50.00 128 636.32 543.90 74.60 10.48368.62 61.37 26.48 4.29 211.00 50.00 85&W = 100% brine pH = 6 ,Cl from refrac 110,000ppm. Braeger showed 1.5 % CO2 by volume,0ppm H2S. Gas SG 0.578. Water SG 1.093 Brine returns at surge tank 51.75bbls (calculated rate 168b/d). .28 635.71 544.03 74.67 9.66368.62 61.37 26.49 4.38 168.00 51.75 .28 635.91 544.70 74.73 10.06369.18 61.42 26.51 4.47 168.00 51.75 .28 636.52 544.76 74.74 10.48368.62 61.41 26.51 4.56 168.00 51.75 Brine returns at surge tank 53.5bbls (calculated rate 168b/d). .28 636.32 544.39 74.74 10.48369.05 61.48 26.54 4.65 168.00 53.50
Jul-02 13:45 J-Jul-02 13:50 3-Jul-02 13:55 3-Jul-02 14:00 B 3-Jul-02 14:00 D 3-Jul-02 14:00 I 3-Jul-02 14:00 1 3-Jul-02 14:05 1 3-Jul-02 14:10 1 3-Jul-02 14:15 B 3-Jul-02 14:15 1 3-Jul-02 14:20 1	Brine returns at surge tank 50.0bbls (calculated rate 211b/d). 128 635.71 543.11 74.73 10.06367.34 61.41 26.40 4.10 211.00 50.00 128 635.50 543.41 74.66 10.06368.56 61.36 26.46 4.19 211.00 50.00 128 636.32 543.90 74.60 10.48368.62 61.37 26.48 4.29 211.00 50.00 128 636.32 543.90 74.60 10.48368.62 61.37 26.48 4.29 211.00 50.00 3S&W = 100% brine pH = 6 ,Cl from refrac 110,000ppm. Braeger showed 1.5 % CO2 by volume,0ppm H2S. Gas SG 0.578. Water SG 1.093 Brine returns at surge tank 51.75bbls (calculated rate 168b/d). .28 635.71 544.03 74.67 9.66368.62 61.37 26.49 4.38 168.00 51.75 .28 635.91 544.70 74.73 10.06369.18 61.42 26.51 4.47 168.00 51.75 .28 636.52 544.76 74.74 10.48368.62 61.41 26.51 4.56 168.00 51.75 .38 rine returns at surge tank 53.5bbls (calculated rate 168b/d). .28 636.32 544.39 74.74 10.48369.05 61.48 26.54 4.65 168.00 53.50 .28 637.34 545.50 74.77 10.48369.73 61.43 26.55 4.75 168.00 53.50
Jul-02 13:45 J-Jul-02 13:50 3-Jul-02 13:55 3-Jul-02 14:00 B 3-Jul-02 14:00 D 3-Jul-02 14:00 I 3-Jul-02 14:00 I 3-Jul-02 14:05 1 3-Jul-02 14:15 I 3-Jul-02 14:15 I 3-Jul-02 14:20 1 3-Jul-02 14:20 I 3-Jul-02 14:25 I 3-Jul-02 14:30 B	Brine returns at surge tank 50.0bbls (calculated rate 211b/d). 128 635.71 543.11 74.73 10.06367.34 61.41 26.40 4.10 211.00 50.00 128 635.50 543.41 74.66 10.06368.56 61.36 26.46 4.19 211.00 50.00 128 636.32 543.90 74.60 10.48368.62 61.37 26.48 4.29 211.00 50.00 38&W = 100% brine pH = 6 ,Cl from refrac 110,000ppm. 0.7aeger showed 1.5 % CO2 by volume,0ppm H2S. Gas SG 0.578. Water SG 1.093 Brine returns at surge tank 51.75bbls (calculated rate 168b/d). .28 635.71 544.03 74.67 9.66368.62 61.37 26.49 4.38 168.00 51.75 .28 635.91 544.70 74.73 10.06369.18 61.42 26.51 4.47 168.00 51.75 .28 636.52 544.76 74.74 10.48368.62 61.41 26.51 4.56 168.00 51.75 .38 calculated rate 168b/d). .28 636.32 544.39 74.74 10.48369.05 61.48 26.54 4.65 168.00 53.50 .28 636.32 544.39 74.74 10.48369.05 61.48 26.54 4.65 168.00 53.50 .28 636.52 544.95 74.80 10.48369.67 61.48 26.60 4.84 168.00 53.50 .28 636.52 544.95 74.80 10.48369.67 61.48 26.60 4.84 168.00 53.50 .28 636.52 544.95 74.80 10.48369.67 61.48 26.60 4.84 168.00 53.50 .28 636.52 544.95 74.80 10.48369.67 61.48 26.60 4.84 168.00 53.50 .28 636.52 544.95 74.80 10.48369.67 61.48 26.60 4.84 168.00 53.50
Jul-02 13:45 J-Jul-02 13:50 J-Jul-02 13:55 J-Jul-02 14:00 B J-Jul-02 14:00 D J-Jul-02 14:00 I J-Jul-02 14:00 I J-Jul-02 14:00 I J-Jul-02 14:05 I J-Jul-02 14:15 B J-Jul-02 14:15 I J-Jul-02 14:20 I J-Jul-02 14:20 I J-Jul-02 14:20 I J-Jul-02 14:30 B J-Jul-02 14:30 I	Brine returns at surge tank 50.0bbls (calculated rate 211b/d). 128 635.71 543.11 74.73 10.06367.34 61.41 26.40 4.10 211.00 50.00 128 635.50 543.41 74.66 10.06368.56 61.36 26.46 4.19 211.00 50.00 128 636.32 543.90 74.60 10.48368.62 61.37 26.48 4.29 211.00 50.00 384W = 100% brine pH = 6 ,Cl from refrac 110,000ppm. Draeger showed 1.5 % CO2 by volume,0ppm H2S. Gas SG 0.578. Water SG 1.093 Brine returns at surge tank 51.75bbls (calculated rate 168b/d). .28 635.71 544.03 74.67 9.66368.62 61.37 26.49 4.38 168.00 51.75 .28 635.91 544.70 74.73 10.06369.18 61.42 26.51 4.47 168.00 51.75 .28 636.52 544.76 74.74 10.48368.62 61.41 26.51 4.56 168.00 51.75 .28 636.32 544.39 74.74 10.48369.05 61.48 26.54 4.65 168.00 51.75 .28 636.32 544.39 74.74 10.48369.05 61.48 26.54 4.65 168.00 53.50 .28 636.52 544.95 74.80 10.48369.73 61.43 26.55 4.75 168.00 53.50 .28 636.52 544.95 74.80 10.48369.67 61.48 26.60 4.84 168.00 53.50 .28 636.52 544.95 74.80 10.48369.67 61.48 26.60 4.84 168.00 53.50 .28 636.93 545.68 74.91 10.48370.71 61.53 26.61 4.93 163.00 55.20
Jul-02 13:45 J-Jul-02 13:50 3-Jul-02 13:55 3-Jul-02 14:00 B 3-Jul-02 14:00 D 3-Jul-02 14:00 I 3-Jul-02 14:00 I 3-Jul-02 14:00 I 3-Jul-02 14:05 I 3-Jul-02 14:15 B 3-Jul-02 14:15 I 3-Jul-02 14:20 I 3-Jul-02 14:20 I 3-Jul-02 14:30 B 3-Jul-02 14:30 I 3-Jul-02 14:35 I	Brine returns at surge tank 50.0bbls (calculated rate 211b/d).128 635.71 543.1174.73 10.06367.34 61.4126.404.10 211.0050.00128 635.50 543.4174.66 10.06368.56 61.3626.464.19 211.0050.00128 636.32 543.9074.60 10.48368.62 61.3726.484.29 211.0050.003S&W = 100% brine pH = 6 ,Cl from refrac 110,000ppm.0.000.000.000raeger showed 1.5 % CO2 by volume,0ppm H2S. Gas SG 0.578. Water SG 1.093Brine returns at surge tank 51.75bbls (calculated rate 168b/d)28 635.71 544.0374.679.66368.62 61.3726.494.38 168.0051.75.28 635.91 544.7074.73 10.06369.18 61.4226.514.47 168.0051.75.28 636.52 544.7674.74 10.48368.62 61.4126.514.56 168.0051.75.28 636.32 544.3974.74 10.48369.05 61.4826.544.65 168.0053.50.28 636.32 544.3974.74 10.48369.73 61.4326.554.75 168.0053.50.28 636.52 544.9574.80 10.48369.67 61.4826.604.84 168.0053.50.28 636.52 544.9574.80 10.48369.67 61.4826.604.84 168.0053.50.28 636.93 545.6874.91 10.48370.71 61.5326.614.93 163.0055.20.28 636.93 545.6874.83 10.48370.65 61.5726.665.02 163.0055.20
Jul-02 13:45 J-Jul-02 13:50 J-Jul-02 13:55 J-Jul-02 14:00 B J-Jul-02 14:00 D J-Jul-02 14:00 D J-Jul-02 14:00 1 J-Jul-02 14:00 1 J-Jul-02 14:05 1 J-Jul-02 14:15 B J-Jul-02 14:15 1 J-Jul-02 14:15 1 J-Jul-02 14:20 1 J-Jul-02 14:20 1 J-Jul-02 14:30 B J-Jul-02 14:30 1 J-Jul-02 14:35 1 J-Jul-02 14:40 1	Brine returns at surge tank 50.0bbls (calculated rate 211b/d). 128 635.71 543.11 74.73 10.06367.34 61.41 26.40 4.10 211.00 50.00 128 635.50 543.41 74.66 10.06368.56 61.36 26.46 4.19 211.00 50.00 128 636.32 543.90 74.60 10.48368.62 61.37 26.48 4.29 211.00 50.00 128 636.32 543.90 74.60 10.48368.62 61.37 26.48 4.29 211.00 50.00 3S&W = 100% brine pH = 6 .Cl from refrac 110,000ppm. Draeger showed 1.5 % CO2 by volume,0ppm H2S. Gas SG 0.578. Water SG 1.093 Brine returns at surge tank 51.75bbls (calculated rate 168b/d). .28 635.71 544.03 74.67 9.66368.62 61.37 26.49 4.38 168.00 51.75 .28 635.91 544.70 74.73 10.06369.18 61.42 26.51 4.47 168.00 51.75 .28 636.52 544.76 74.74 10.48368.62 61.41 26.51 4.56 168.00 51.75 .28 636.32 544.39 74.74 10.48369.05 61.48 26.54 4.65 168.00 53.50 .28 637.34 545.50 74.77 10.48369.73 61.43 26.55 4.75 168.00 53.50 .28 636.52 544.95 74.80 10.48369.67 61.48 26.60 4.84 168.00 53.50 .28 636.93 545.68 74.91 10.48370.7
$\begin{array}{c} Jul-02 \ 13:45\\ 3-Jul-02 \ 13:50\\ 3-Jul-02 \ 13:55\\ 3-Jul-02 \ 13:55\\ 3-Jul-02 \ 14:00 \ B\\ 3-Jul-02 \ 14:00 \ B\\ 3-Jul-02 \ 14:00 \ I\\ 3-Jul-02 \ 14:00 \ I\\ 3-Jul-02 \ 14:05 \ I\\ 3-Jul-02 \ 14:15 \ I\\ 3-Jul-02 \ 14:15 \ I\\ 3-Jul-02 \ 14:15 \ I\\ 3-Jul-02 \ 14:20 \ I\\ 3-Jul-02 \ 14:25 \ I\\ 3-Jul-02 \ 14:25 \ I\\ 3-Jul-02 \ 14:30 \ B\\ 3-Jul-02 \ 14:30 \ I\\ 3-Jul-02 \ 14:35 \ I\\ 3-Jul-02 \ 14:35 \ I\\ 3-Jul-02 \ 14:45 \ B\\ 3-Jul-02 \ $	Brine returns at surge tank 50.0bbls (calculated rate 211b/d).128 635.71 543.1174.73 10.06367.34 61.4126.404.10 211.0050.00128 635.50 543.4174.66 10.06368.56 61.3626.464.19 211.0050.00128 636.32 543.9074.60 10.48368.62 61.3726.484.29 211.0050.0035&W = 100% brine pH = 6 ,Cl from refrac 110,000ppm.Draeger showed 1.5 % CO2 by volume,0ppm H2S. Gas SG 0.578. Water SG 1.093Brine returns at surge tank 51.75bbls (calculated rate 168b/d).28 635.71 544.0374.67 9.66368.62 61.3726.494.38 168.0051.7528 635.91 544.7074.73 10.06369.18 61.4226.514.47 168.0051.7528 636.52 544.7674.74 10.48368.62 61.4126.514.56 168.0051.7538 rine returns at surge tank 53.5bbls (calculated rate 168b/d).28 636.32 544.3974.74 10.48369.05 61.4826.544.65 168.0053.5028 636.52 544.9574.80 10.48369.73 61.4326.554.75 168.0053.5028 636.52 544.9574.80 10.48369.67 61.4826.604.84 168.0053.5028 636.52 544.9574.80 10.48369.67 61.4826.614.93 163.0053.5028 636.52 544.9574.80 10.48370.71 61.5326.614.93 163.0055.2028 636.93 545.6874.91 10.48370.65 61.5726.665.02 163.0055.2028 637.75 546.2375.01 10.06371.2061.5926.665.12 163.0055.2038 637.75 546.2375.01 10.06371.2061.5926.665.12 163.0055.2038 637.75 546.23
$\begin{array}{c} Jul-02 \ 13:45\\ 3-Jul-02 \ 13:50\\ 3-Jul-02 \ 13:55\\ 3-Jul-02 \ 13:55\\ 3-Jul-02 \ 14:00 \ B\\ 3-Jul-02 \ 14:00 \ B\\ 3-Jul-02 \ 14:00 \ I\\ 3-Jul-02 \ 14:00 \ I\\ 3-Jul-02 \ 14:05 \ I\\ 3-Jul-02 \ 14:15 \ I\\ 3-Jul-02 \ 14:15 \ I\\ 3-Jul-02 \ 14:15 \ I\\ 3-Jul-02 \ 14:20 \ I\\ 3-Jul-02 \ 14:25 \ I\\ 3-Jul-02 \ 14:25 \ I\\ 3-Jul-02 \ 14:30 \ B\\ 3-Jul-02 \ 14:30 \ I\\ 3-Jul-02 \ 14:35 \ I\\ 3-Jul-02 \ 14:35 \ I\\ 3-Jul-02 \ 14:45 \ I\\ 3-Jul-02 \ $	Brine returns at surge tank 50.0bbls (calculated rate 211b/d).128 635.71 543.1174.73 10.06367.34 61.4126.404.10 211.0050.00128 635.50 543.4174.66 10.06368.56 61.3626.464.19 211.0050.00128 636.32 543.9074.60 10.48368.62 61.3726.484.29 211.0050.00128 636.32 543.9074.60 10.48368.62 61.3726.484.29 211.0050.00028 W = 100% brine pH = 6.Cl from refrac 110,000ppm.50.00038 W = 100% brine pH = 6.Cl from refrac 110,000ppm.07 aeger showed 1.5 % CO2 by volume, 0ppm H2S. Gas SG 0.578. Water SG 1.09308 rine returns at surge tank 51.75bbls (calculated rate 168b/d)28 635.71 544.0374.67.28 635.91 544.7074.73 10.06369.18 61.42.26 514.47 168.0051.75.28 636.52 544.7674.74 10.48368.62 61.41.28 636.32 544.3974.74 10.48369.05 61.48.28 637.34 545.5074.77 10.48369.73 61.43.28 636.52 544.9574.80 10.48369.67 61.48.28 636.93 545.6874.91 10.48370.71 61.53.28 637.34 545.6874.91 10.48370.71 61.53.28 637.34 545.6874.91 10.48370.71 61.57.28 637.34 545.6874.91 10.06371.20 61.57.28 637.75 546.2375.01 10.06371.39 61.66.28 637.34 546.0574.99 10.06371.39 61.66.28 637.34 546.0574.99 10.06371.39 61.66.28 637.34 546.0574.99 10.06371.39 61.66
$\begin{array}{c} Jul-02 \ 13:45\\ 3-Jul-02 \ 13:50\\ 3-Jul-02 \ 13:55\\ 3-Jul-02 \ 13:55\\ 3-Jul-02 \ 14:00 \ B\\ 3-Jul-02 \ 14:00 \ B\\ 3-Jul-02 \ 14:00 \ I\\ 3-Jul-02 \ 14:00 \ I\\ 3-Jul-02 \ 14:05 \ I\\ 3-Jul-02 \ 14:10 \ I\\ 3-Jul-02 \ 14:15 \ B\\ 3-Jul-02 \ 14:15 \ I\\ 3-Jul-02 \ 14:25 \ I\\ 3-Jul-02 \ 14:25 \ I\\ 3-Jul-02 \ 14:25 \ I\\ 3-Jul-02 \ 14:30 \ B\\ 3-Jul-02 \ 14:30 \ I\\ 3-Jul-02 \ 14:35 \ I\\ 3-Jul-02 \ 14:45 \ I\\ 3-Jul-02 \ 14:45 \ I\\ 3-Jul-02 \ 14:50 \ I\\ 3-Jul-02 \ $	Brine returns at surge tank 50.0bbls (calculated rate 211b/d).128 635.71 543.1174.73 10.06367.34 61.4126.404.10 211.0050.00128 635.50 543.4174.66 10.06368.56 61.3626.464.19 211.0050.00128 636.32 543.9074.60 10.48368.62 61.3726.484.29 211.0050.00128 636.32 543.9074.60 10.48368.62 61.3726.484.29 211.0050.00128 636.32 543.9074.60 10.48368.62 61.3726.484.29 211.0050.00128 636.32 543.9074.60 10.48368.62 61.3726.484.29 211.0050.00354w = 100% brine pH = 6Cl from refrac 110,000ppm.Draeger showed 1.5 % CO2 by volume,0ppm H2S. Gas SG 0.578. Water SG 1.0933rine returns at surge tank 51.75bbls (calculated rate 168b/d)28 635.71 544.0374.679.66368.62 61.3726.494.38 168.0051.75.28 635.91 544.7074.73 10.06369.18 61.4226.514.47 168.0051.75.28 636.52 544.7674.74 10.48369.05 61.4826.544.65 168.0053.50.28 637.34 545.5074.77 10.48369.05 61.4826.554.75 168.0053.50.28 637.34 545.5074.77 10.48369.67 61.4826.604.84 168.0053.50.28 636.52 544.9574.80 10.48370.71 61.5326.614.93 163.0055.20.28 637.34 545.6874.83 10.48370.65 61.5726.665.12 163.0055.20.28 637.34 545.6874.83 10.06371.2061.5926.665.12 163.0055.20.28 637.34 546.0574.99 10.06371.3961.6626.685.21 182.00
$\begin{array}{c} Jul-02 \ 13:45\\ 3-Jul-02 \ 13:50\\ 3-Jul-02 \ 13:55\\ 3-Jul-02 \ 13:55\\ 3-Jul-02 \ 14:00 \ B\\ 3-Jul-02 \ 14:00 \ D\\ 3-Jul-02 \ 14:00 \ I\\ 3-Jul-02 \ 14:00 \ I\\ 3-Jul-02 \ 14:05 \ I\\ 3-Jul-02 \ 14:10 \ I\\ 3-Jul-02 \ 14:15 \ B\\ 3-Jul-02 \ 14:15 \ I\\ 3-Jul-02 \ 14:25 \ I\\ 3-Jul-02 \ 14:25 \ I\\ 3-Jul-02 \ 14:25 \ I\\ 3-Jul-02 \ 14:30 \ I\\ 3-Jul-02 \ 14:30 \ I\\ 3-Jul-02 \ 14:45 \ I\\ 3-Jul-02 \ 14:45 \ I\\ 3-Jul-02 \ 14:50 \ I\\ 3-Jul-02 \ 14:50 \ I\\ 3-Jul-02 \ 14:55 \ I\\ 3-Jul-02 \ $	Brine returns at surge tank 50.0bbls (calculated rate 211b/d).128 635.71 543.1174.73 10.06367.34 61.4126.404.10 211.0050.00128 635.50 543.4174.66 10.06368.56 61.3626.464.19 211.0050.00128 636.32 543.9074.60 10.48368.62 61.3726.484.29 211.0050.0038&W = 100% brine pH = 6 ,Cl from refrac 110,000ppm.Draeger showed 1.5 % CO2 by volume,0ppm H2S. Gas SG 0.578. Water SG 1.093Brine returns at surge tank 51.75bbls (calculated rate 168b/d)28 635.71 544.0374.679.66368.62 61.3726.494.38 168.0051.75.28 635.91 544.7074.73 10.06369.18 61.4226.514.47 168.0051.75.28 636.52 544.7674.74 10.48368.62 61.4126.514.65 168.0051.75.28 636.32 544.3974.74 10.48369.05 61.4826.544.65 168.0053.50.28 636.52 544.3974.74 10.48369.73 61.4326.554.75 168.0053.50.28 636.52 544.9574.80 10.48369.73 61.4326.604.84 168.0053.50.28 636.93 545.6874.91 10.48370.71 61.5326.614.93 163.0055.20.28 637.34 545.6874.83 10.48370.65 61.5726.665.12 163.0055.20.28 637.75 546.2375.01 10.06371.2061.5926.665.21 182.0057.10.28 636.52 545.0775.03 10.06370.83 61.7226.675.30 182.0057.10.28 636.52 545.9375.01 10.06372.0061.7026.695.40 182.0057.10
$\begin{array}{c} Jul-02 \ 13:45\\ 3-Jul-02 \ 13:50\\ 3-Jul-02 \ 13:50\\ 3-Jul-02 \ 13:55\\ 3-Jul-02 \ 14:00 \ B\\ 3-Jul-02 \ 14:00 \ D\\ 3-Jul-02 \ 14:00 \ I\\ 3-Jul-02 \ 14:00 \ I\\ 3-Jul-02 \ 14:05 \ I\\ 3-Jul-02 \ 14:10 \ I\\ 3-Jul-02 \ 14:15 \ B\\ 3-Jul-02 \ 14:15 \ I\\ 3-Jul-02 \ 14:25 \ I\\ 3-Jul-02 \ 14:25 \ I\\ 3-Jul-02 \ 14:30 \ B\\ 3-Jul-02 \ 14:30 \ I\\ 3-Jul-02 \ 14:45 \ I\\ 3-Jul-02 \ 14:45 \ I\\ 3-Jul-02 \ 14:55 \ I\\ 3-Jul-02 \ 14:55 \ I\\ 3-Jul-02 \ 14:55 \ I\\ 3-Jul-02 \ 15:00 \ B\\ \end{array}$	Brine returns at surge tank 50.0bbls (calculated rate 211b/d). 128 635.71 543.11 74.73 10.06367.34 61.41 26.40 4.10 211.00 50.00 128 635.50 543.41 74.66 10.06368.56 61.36 26.46 4.19 211.00 50.00 128 636.32 543.90 74.60 10.48368.62 61.37 26.48 4.29 211.00 50.00 856W = 100% brine pH = 6 ,Cl from refrac 110,000ppm. Draeger showed 1.5 % CO2 by volume,Oppm H2S. Gas SG 0.578. Water SG 1.093 Brine returns at surge tank 51.75bbls (calculated rate 168b/d). 28 635.71 544.03 74.67 9.66368.62 61.37 26.49 4.38 168.00 51.75 28 635.91 544.70 74.73 10.06369.18 61.42 26.51 4.47 168.00 51.75 28 636.52 544.76 74.74 10.48368.62 61.41 26.51 4.56 168.00 51.75 28 636.32 544.39 74.74 10.48369.05 61.48 26.54 4.65 168.00 53.50 28 636.32 544.39 74.74 10.48369.05 61.48 26.54 4.65 168.00 53.50 28 636.52 544.95 74.80 10.48369.67 61.48 26.54 4.65 168.00 53.50 28 636.93 545.68 74.91 10.48370.71 61.53 26.61 4.93 163.00 55.20 Brine returns at surge tank 55.2bbls (calculated rate 163b/d). 28 636.93 545.68 74.91 10.48370.65 61.57 26.66 5.02 163.00 55.20 28 637.34 545.68 74.91 10.48370.65 61.57 26.66 5.02 163.00 55.20 28 637.34 545.68 74.91 10.48370.65 61.57 26.66 5.02 163.00 55.20 28 637.34 545.68 74.91 10.48370.65 61.57 26.66 5.12 163.00 55.20 28 637.34 545.68 74.91 10.48370.65 61.57 26.66 5.12 163.00 55.20 28 637.34 545.68 74.91 10.06371.20 61.59 26.66 5.12 163.00 55.20 28 637.34 546.05 74.99 10.06371.39 61.62 26.68 5.21 182.00 57.10 28 636.52 545.07 75.03 10.06370.83 61.72 26.67 5.30 182.00 57.10 28 636.93 545.93 75.01 10.06372.00 61.70 26.69 5.40 182.00 57.10 28 636.93 545.93 75.01 10.06372.00 61.70 26.69 5.40 182.00 57.10 28 636.93 545.93 75.01 10.06372.00 61.70 26.69 5.40 182.00 57.10 28 636.93 545.93 75.01 10.06372.00 61.70 26.69 5.40 182.00 57.10 28 636.93 545.93 75.01 10.06372.00 61.70 26.69 5.40 182.00 57.10 28 636.93 545.93 75.01 10.06372.00 61.70 26.69 5.40 182.00 57.10 28 636.93 545.93 75.01 10.06372.00 61.70 26.69 5.40 182.00 57.10 28 636.93 545.93 75.01 10.06372.00 61.70 26.69 5.40 182.00 57.10 28 636
$\begin{array}{c} Jul-02 \ 13:45\\ 3-Jul-02 \ 13:50\\ 3-Jul-02 \ 13:55\\ 3-Jul-02 \ 13:55\\ 3-Jul-02 \ 14:00 \ B\\ 3-Jul-02 \ 14:00 \ D\\ 3-Jul-02 \ 14:00 \ I\\ 3-Jul-02 \ 14:00 \ I\\ 3-Jul-02 \ 14:05 \ I\\ 3-Jul-02 \ 14:10 \ I\\ 3-Jul-02 \ 14:15 \ I\\ 3-Jul-02 \ 14:15 \ I\\ 3-Jul-02 \ 14:25 \ I\\ 3-Jul-02 \ 14:25 \ I\\ 3-Jul-02 \ 14:30 \ I\\ 3-Jul-02 \ 14:35 \ I\\ 3-Jul-02 \ 14:45 \ I\\ 3-Jul-02 \ 14:55 \ I\\ 3-Jul-02 \ 15:00 \ I\\ 3-Jul-02 \ $	Brine returns at surge tank 50.0bbls (calculated rate 211b/d). 128 635.71 543.11 74.73 10.06367.34 61.41 26.40 4.10 211.00 50.00 128 635.50 543.41 74.66 10.06368.56 61.36 26.46 4.19 211.00 50.00 128 636.32 543.90 74.60 10.48368.62 61.37 26.48 4.29 211.00 50.00 35&W = 100% brine pH = 6 ,Cl from refrac 110,000ppm. Draeger showed 1.5 % CO2 by volume,0ppm H2S. Gas SG 0.578. Water SG 1.093 Brine returns at surge tank 51.75bbls (calculated rate 168b/d). 28 635.71 544.03 74.67 9.66368.62 61.37 26.49 4.38 168.00 51.75 28 635.91 544.70 74.73 10.06369.18 61.42 26.51 4.47 168.00 51.75 28 635.52 544.76 74.74 10.48368.62 61.41 26.51 4.56 168.00 51.75 Brine returns at surge tank 53.5bbls (calculated rate 168b/d). 28 636.52 544.39 74.74 10.48369.05 61.48 26.54 4.65 168.00 53.50 28 636.32 544.95 74.80 10.48369.73 61.43 26.55 4.75 168.00 53.50 28 636.52 544.95 74.80 10.48369.67 61.48 26.60 4.84 168.00 53.50 Example returns at surge tank 55.2bbls (calculated rate 163b/d). 28 636.93 545.68 74.91 10.48370.71 61.53 26.61 4.93 163.00 55.20 28 637.34 545.68 74.83 10.48370.65 61.57 26.66 5.02 163.00 55.20 28 637.34 545.68 74.83 10.48370.65 61.57 26.66 5.02 163.00 55.20 28 637.34 545.68 74.99 10.06371.20 61.59 26.66 5.12 163.00 55.20 28 637.34 545.68 74.99 10.06371.39 61.66 26.68 5.21 182.00 57.10 28 636.52 545.07 75.03 10.06370.83 61.72 26.67 5.30 182.00 57.10 28 636.52 545.97 75.03 10.06370.83 61.72 26.67 5.30 182.00 57.10 28 636.52 545.97 75.03 10.06370.83 61.72 26.67 5.30 182.00 57.10 28 636.93 545.93 75.01 10.06371.39 61.66 26.68 5.21 182.00 57.10 28 636.93 545.93 75.01 10.06371.39 61.66 26.68 5.21 182.00 57.10 28 636.52 545.97 75.03 10.06370.83 61.72 26.67 5.30 182.00 57.10 28 636.52 545.07 75.03 10.06370.83 61.72 26.67 5.30 182.00 57.10 28 636.52 545.07 75.03 10.06370.83 61.72 26.67 5.30 182.00 57.10 28 636.52 545.07 75.03 10.06370.83 61.72 26.67 5.30 182.00 57.10 28 636.52 545.07 75.03 10.06370.83 61.72 26.67 5.30 182.00 57.10 28 636.52 545.07 75.03 10.06370.83 61.72 26.67 5.30 182.00 57.10 28 636
$\begin{array}{c} Jul-02 \ 13:45\\ 3-Jul-02 \ 13:50\\ 3-Jul-02 \ 13:50\\ 3-Jul-02 \ 13:55\\ 3-Jul-02 \ 14:00 \ B\\ 3-Jul-02 \ 14:00 \ D\\ 3-Jul-02 \ 14:00 \ I\\ 3-Jul-02 \ 14:00 \ I\\ 3-Jul-02 \ 14:05 \ I\\ 3-Jul-02 \ 14:10 \ I\\ 3-Jul-02 \ 14:15 \ I\\ 3-Jul-02 \ 14:15 \ I\\ 3-Jul-02 \ 14:25 \ I\\ 3-Jul-02 \ 14:25 \ I\\ 3-Jul-02 \ 14:30 \ I\\ 3-Jul-02 \ 14:30 \ I\\ 3-Jul-02 \ 14:45 \ I\\ 3-Jul-02 \ 14:55 \ I\\ 3-Jul-02 \ 14:55 \ I\\ 3-Jul-02 \ 15:00 \ B\\ 3-Jul-02 \ 15:00 \ B\ 3-Jul-02 \ 15:00 \ B\\ 3-Jul-02 \ 15:00 \ B\ 3-Jul-02 \ $	Brine returns at surge tank 50.0bbls (calculated rate 211b/d). 128 635.71 543.11 74.73 10.06367.34 61.41 26.40 4.10 211.00 50.00 128 635.50 543.41 74.66 10.06368.56 61.36 26.46 4.19 211.00 50.00 128 636.32 543.90 74.60 10.48368.62 61.37 26.48 4.29 211.00 50.00 BS&W = 100% brine pH = 6 .Cl from refrac 110,000ppm. Draeger showed 1.5 % CO2 by volume,0ppm H2S. Gas SG 0.578. Water SG 1.093 Brine returns at surge tank 51.75bbls (calculated rate 168b/d). 28 635.71 544.03 74.67 9.66368.62 61.37 26.49 4.38 168.00 51.75 28 635.91 544.70 74.73 10.06369.18 61.42 26.51 4.47 168.00 51.75 28 636.52 544.76 74.74 10.48368.62 61.41 26.51 4.56 168.00 51.75 Drine returns at surge tank 53.5bbls (calculated rate 168b/d). 28 636.32 544.39 74.74 10.48369.05 61.48 26.54 4.65 168.00 53.50 28 636.52 544.95 74.80 10.48369.73 61.43 26.55 4.75 168.00 53.50 28 636.52 544.95 74.80 10.48369.67 61.48 26.60 4.84 168.00 53.50 28 636.93 545.68 74.91 10.48370.71 61.53 26.61 4.93 163.00 55.20 28 637.34 545.68 74.91 10.48370.65 61.57 26.66 5.02 163.00 55.20 28 637.34 546.57 74.99 10.06371.20 61.59 26.66 5.12 163.00 55.20 28 637.34 546.05 74.99 10.06371.20 61.59 26.66 5.12 163.00 55.20 Drine returns at surge tank 57.1bbls (calculated rate 182b/d). 28 636.52 545.97 75.03 10.06370.83 61.72 26.67 5.30 182.00 57.10 28 636.93 545.68 74.99 10.06371.20 61.59 26.66 5.12 163.00 55.20 Drine returns at surge tank 57.1bbls (calculated rate 182b/d). 28 636.52 545.97 75.03 10.06370.83 61.72 26.67 5.30 182.00 57.10 28 636.93 545.93 75.01 10.06371.20 61.70 26.69 5.40 182.00 57.10 28 636.93 545.93 75.01 10.06372.00 61.70 26.69 5.40 182.00 57.10 28 636.93 545.93 75.01 10.06372.00 61.70 26.69 5.40 182.00 57.10 28 636.93 545.93 75.01 10.06372.00 61.70 26.69 5.40 182.00 57.10 28 636.93 545.93 75.01 10.06372.00 61.70 26.69 5.40 182.00 57.10 28 636.93 545.93 75.01 10.06372.00 61.70 26.69 5.40 182.00 57.10 28 636.93 545.93 75.01 10.06372.00 61.70 26.69 5.40 182.00 57.10 28 636.93 545.93 75.01 10.06372.00 61.70 26.69 5.40 182.00 57.10 28 636.93
$\begin{array}{c} Jul-02 \ 13:45\\ 3-Jul-02 \ 13:50\\ 3-Jul-02 \ 13:50\\ 3-Jul-02 \ 13:55\\ 3-Jul-02 \ 14:00 \ B\\ 3-Jul-02 \ 14:00 \ D\\ 3-Jul-02 \ 14:00 \ I\\ 3-Jul-02 \ 14:00 \ I\\ 3-Jul-02 \ 14:00 \ I\\ 3-Jul-02 \ 14:51 \ I\\ 3-Jul-02 \ 14:15 \ I\\ 3-Jul-02 \ 14:15 \ I\\ 3-Jul-02 \ 14:25 \ I\\ 3-Jul-02 \ 14:25 \ I\\ 3-Jul-02 \ 14:30 \ I\\ 3-Jul-02 \ 14:30 \ I\\ 3-Jul-02 \ 14:40 \ I\\ 3-Jul-02 \ 14:45 \ I\\ 3-Jul-02 \ 14:45 \ I\\ 3-Jul-02 \ 14:45 \ I\\ 3-Jul-02 \ 14:55 \ I\\ 3-Jul-02 \ 14:50 \ I\\ 3-Jul-02 \ 15:00 \ B\\ 3-Jul-02 \ 15:00 \ I\\ 3-Jul-02 \ $	Brine returns at surge tank 50.0bbls (calculated rate 211b/d). 128 635.71 543.11 74.73 10.06367.34 61.41 26.40 4.10 211.00 50.00 128 635.50 543.41 74.66 10.06368.56 61.36 26.46 4.19 211.00 50.00 128 636.32 543.90 74.60 10.48368.62 61.37 26.48 4.29 211.00 50.00 BS&W = 100% brine pH = 6 ,Cl from refrac 110,000ppm. Draeger showed 1.5 % CO2 by volume,0ppm H2S. Gas SG 0.578. Water SG 1.093 Brine returns at surge tank 51.75bbls (calculated rate 168b/d). 28 635.71 544.03 74.67 9.66368.62 61.37 26.49 4.38 168.00 51.75 28 635.91 544.70 74.73 10.06369.18 61.42 26.51 4.47 168.00 51.75 28 636.52 544.76 74.74 10.48368.62 61.41 26.51 4.56 168.00 51.75 Drine returns at surge tank 53.5bbls (calculated rate 168b/d). 28 636.32 544.39 74.74 10.48369.05 61.48 26.54 4.65 168.00 53.50 28 636.32 544.95 74.80 10.48369.73 61.43 26.55 4.75 168.00 53.50 28 636.52 544.95 74.80 10.48369.67 61.48 26.60 4.84 168.00 53.50 28 636.93 545.68 74.91 10.48370.71 61.53 26.61 4.93 163.00 55.20 28 637.34 545.68 74.91 10.48370.71 61.53 26.66 5.02 163.00 55.20 28 637.34 545.68 74.91 10.48370.65 61.57 26.66 5.02 163.00 55.20 28 637.34 546.67 74.99 10.06371.20 61.59 26.66 5.12 163.00 55.20 28 637.34 546.07 75.03 10.06371.20 61.79 26.66 5.21 163.00 57.10 28 636.93 545.68 74.99 10.06371.20 61.70 26.69 5.40 182.00 57.10 28 636.93 545.93 75.01 10.06371.20 61.70 26.69 5.40 182.00 57.10 28 636.93 545.93 75.01 10.06372.00 61.70 26.69 5.40 182.00 57.10 28 636.93 545.93 75.01 10.06372.00 61.70 26.69 5.40 182.00 57.10 28 636.93 545.93 75.01 10.06372.00 61.70 26.69 5.40 182.00 57.10 28 636.93 545.93 75.01 10.06372.00 61.70 26.69 5.40 182.00 57.10 28 636.93 545.93 75.01 10.06372.00 61.70 26.69 5.40 182.00 57.10 28 636.93 545.93 75.01 10.06372.00 61.70 26.69 5.40 182.00 57.10 28 636.93 545.93 75.01 10.06372.00 61.70 26.69 5.40 182.00 57.10 28 636.93 545.93 75.01 10.06372.00 61.70 26.69 5.40 182.00 57.10 28 636.93 545.93 75.01 10.06372.00 61.70 26.69 5.40 182.00 57.10 28 636.93 545.93 75.01 10.06372.00 61.70 26.69 5.40 182.00 57.10 28 636
$\begin{array}{c} Jul-02 \ 13:45\\ 3-Jul-02 \ 13:50\\ 3-Jul-02 \ 13:50\\ 3-Jul-02 \ 13:55\\ 3-Jul-02 \ 14:00 \ B\\ 3-Jul-02 \ 14:00 \ D\\ 3-Jul-02 \ 14:00 \ I\\ 3-Jul-02 \ 14:00 \ I\\ 3-Jul-02 \ 14:00 \ I\\ 3-Jul-02 \ 14:10 \ I\\ 3-Jul-02 \ 14:15 \ I\\ 3-Jul-02 \ 14:15 \ I\\ 3-Jul-02 \ 14:20 \ I\\ 3-Jul-02 \ 14:25 \ I\\ 3-Jul-02 \ 14:25 \ I\\ 3-Jul-02 \ 14:30 \ I\\ 3-Jul-02 \ 14:30 \ I\\ 3-Jul-02 \ 14:30 \ I\\ 3-Jul-02 \ 14:45 \ I\\ 3-Jul-02 \ 14:50 \ I\\ 3-Jul-02 \ 15:00 \ B\\ 3-Jul-02 \ 15:00 \ B\\ 3-Jul-02 \ 15:00 \ I\\ 3-Jul-02 \ $	Brine returns at surge tank 50.0bbls (calculated rate 211b/d). 128 635.71 543.11 74.73 10.06367.34 61.41 26.40 4.10 211.00 50.00 128 635.50 543.41 74.66 10.06368.56 61.36 26.46 4.19 211.00 50.00 128 636.32 543.90 74.60 10.48368.62 61.37 26.48 4.29 211.00 50.00 Braeger showed 1.5 % CO2 by volume,0ppm H2S. Gas SG 0.578. Water SG 1.093 Brine returns at surge tank 51.75bbls (calculated rate 168b/d). 28 635.71 544.03 74.67 9.66368.62 61.37 26.49 4.38 168.00 51.75 28 635.91 544.70 74.73 10.06369.18 61.42 26.51 4.47 168.00 51.75 28 635.91 544.70 74.73 10.06369.18 61.42 26.51 4.47 168.00 51.75 28 636.52 544.76 74.74 10.48368.62 61.41 26.51 4.56 168.00 51.75 28 636.32 544.39 74.74 10.48369.05 61.48 26.54 4.65 168.00 53.50 28 636.32 544.39 74.74 10.48369.05 61.48 26.55 4.75 168.00 53.50 28 636.32 544.95 74.80 10.48369.73 61.43 26.55 4.75 168.00 53.50 28 636.32 544.95 74.80 10.48369.73 61.43 26.55 4.75 168.00 53.50 28 636.32 544.95 74.80 10.48370.71 61.53 26.61 4.93 163.00 55.20 28 637.34 545.68 74.91 10.48370.71 61.53 26.61 4.93 163.00 55.20 28 637.34 545.68 74.91 10.48370.65 61.57 26.66 5.02 163.00 55.20 28 637.34 545.68 74.99 10.06371.20 61.59 26.66 5.12 163.00 55.20 28 637.34 546.05 74.99 10.06371.39 61.66 26.68 5.21 182.00 57.10 28 636.93 545.93 75.01 10.06370.83 61.72 26.67 5.30 182.00 57.10 28 636.93 545.93 75.01 10.06370.83 61.72 26.67 5.30 182.00 57.10 28 636.93 545.93 75.01 10.06370.83 61.72 26.67 5.30 182.00 57.10 28 636.93 545.93 75.01 10.06370.83 61.72 26.67 5.30 182.00 57.10 28 636.93 545.93 75.01 10.06370.83 61.72 26.67 5.30 182.00 57.10 28 636.93 545.93 75.01 10.06370.83 61.72 26.67 5.30 182.00 57.10 28 636.93 545.93 75.01 10.06370.83 61.72 26.67 5.30 182.00 57.10 28 636.93 545.93 75.01 10.06370.83 61.72 26.67 5.40 182.00 57.10 28 638.16 546.48 74.95 10.48372.00 61.70 26.69 5.40 182.00 57.10 28 638.16 546.48 74.95 10.48372.00 61.70 26.69 5.40 182.00 57.10 28 638.16 546.48 74.95 10.48372.00 61.69 26.69 5.49 173.00 58.90 28 637.34 546.17 74.98 10.06371.81 61.67 26.66 5.88 173.00
$\begin{array}{c} Jul-02 \ 13:45\\ J-Jul-02 \ 13:50\\ 3-Jul-02 \ 13:50\\ 3-Jul-02 \ 13:55\\ 3-Jul-02 \ 14:00 \ B\\ 3-Jul-02 \ 14:00 \ D\\ 3-Jul-02 \ 14:00 \ I\\ 3-Jul-02 \ 14:00 \ I\\ 3-Jul-02 \ 14:00 \ I\\ 3-Jul-02 \ 14:10 \ I\\ 3-Jul-02 \ 14:15 \ I\\ 3-Jul-02 \ 14:15 \ I\\ 3-Jul-02 \ 14:20 \ I\\ 3-Jul-02 \ 14:20 \ I\\ 3-Jul-02 \ 14:25 \ I\\ 3-Jul-02 \ 14:30 \ B\\ 3-Jul-02 \ 14:30 \ I\\ 3-Jul-02 \ 14:30 \ I\\ 3-Jul-02 \ 14:45 \ I\\ 3-Jul-02 \ 14:50 \ I\\ 3-Jul-02 \ 15:00 \ B\\ 3-Jul-02 \ 15:00 \ B\\ 3-Jul-02 \ 15:00 \ I\\ 3-Jul-02 \ $	Brine returns at surge tank 50.0bbls (calculated rate 211b/d). 128 635.71 543.11 74.73 10.06367.34 61.41 26.40 4.10 211.00 50.00 128 636.32 543.40 74.66 10.06368.56 61.36 26.46 4.19 211.00 50.00 128 636.32 543.90 74.60 10.48368.62 61.37 26.48 4.29 211.00 50.00 Braeger showed 1.5 % CO2 by volume, 0ppm H2S. Gas SG 0.578. Water SG 1.093 Brine returns at surge tank 51.75bbls (calculated rate 168b/d). 28 635.71 544.03 74.67 9.66368.62 61.37 26.49 4.38 168.00 51.75 28 635.91 544.70 74.73 10.06369.18 61.42 26.51 4.47 168.00 51.75 28 636.52 544.76 74.74 10.48368.62 61.41 26.51 4.56 168.00 51.75 28 636.52 544.76 74.74 10.48369.05 61.48 26.54 4.65 168.00 53.50 28 636.52 544.39 74.74 10.48369.73 61.43 26.55 4.75 168.00 53.50 28 636.52 544.39 74.74 10.48369.73 61.43 26.55 4.75 168.00 53.50 28 636.52 544.39 74.74 10.48369.73 61.43 26.61 4.93 163.00 55.20 28 636.52 544.39 74.74 10.48370.71 61.53 26.61 4.93 163.00 55.20 28 637.34 545.68 74.91 10.48370.76 56 1.57 26.66 5.02 163.00 55.20 28 637.75 546.23 75.01 10.06371.20 61.59 26.66 5.12 163.00 55.20 28 637.34 545.68 74.91 10.48370.65 61.57 26.66 5.12 163.00 55.20 28 637.34 545.68 74.91 10.48370.65 61.59 26.66 5.12 163.00 55.20 28 637.34 545.68 74.99 10.06371.39 61.66 26.68 5.21 182.00 57.10 28 637.34 546.05 74.99 10.06371.39 61.66 5.68 5.21 182.00 57.10 28 636.93 545.93 75.01 10.06372.00 61.70 26.69 5.40 182.00 57.10 28 636.93 545.93 75.01 10.06372.00 61.70 26.69 5.40 182.00 57.10 28 636.93 545.93 75.01 10.06372.00 61.70 26.69 5.40 182.00 57.10 28 636.93 545.93 75.01 10.06372.00 61.70 26.69 5.40 182.00 57.10 28 636.93 545.93 75.01 10.06372.00 61.70 26.69 5.40 182.00 57.10 28 636.93 545.93 75.01 10.06372.00 61.70 26.69 5.40 182.00 57.10 28 638.16 546.48 74.95 10.48372.00 61.69 26.69 5.40 182.00 57.10 28 638.16 546.48 74.95 10.48372.00 61.69 26.69 5.49 173.00 58.90 28 637.34 546.17 74.98 10.06372.24 61.70 26.64 5.67 173.00 58.90 28 637.95 546.48 75.05 10.06372.24 61.70 26.64 5.67 173.00 58.90
$\begin{array}{c} Jul-02 \ 13:45\\ J-Jul-02 \ 13:50\\ 3-Jul-02 \ 13:50\\ 3-Jul-02 \ 13:55\\ 3-Jul-02 \ 14:00 \ B\\ 3-Jul-02 \ 14:00 \ D\\ 3-Jul-02 \ 14:00 \ I\\ 3-Jul-02 \ 14:00 \ I\\ 3-Jul-02 \ 14:00 \ I\\ 3-Jul-02 \ 14:05 \ I\\ 3-Jul-02 \ 14:10 \ I\\ 3-Jul-02 \ 14:15 \ I\\ 3-Jul-02 \ 14:15 \ I\\ 3-Jul-02 \ 14:20 \ I\\ 3-Jul-02 \ 14:25 \ I\\ 3-Jul-02 \ 14:30 \ B\\ 3-Jul-02 \ 14:30 \ I\\ 3-Jul-02 \ 14:30 \ I\\ 3-Jul-02 \ 14:45 \ I\\ 3-Jul-02 \ 14:50 \ I\\ 3-Jul-02 \ 15:00 \ B\\ 3-Jul-02 \ 15:00 \ B\\ 3-Jul-02 \ 15:00 \ I\\ 3-Jul-02 \ $	Brine returns at surge tank 50.0bbls (calculated rate 211b/d). 128 635.71 543.11 74.73 10.06367.34 61.41 26.40 4.10 211.00 50.00 128 635.50 543.41 74.66 10.06368.56 61.36 26.46 4.19 211.00 50.00 128 635.32 543.90 74.60 10.48368.62 61.37 26.48 4.29 211.00 50.00 BS&W = 100% brine pH = 6 ,Cl from refrac 110,000ppm. braeger showed 1.5 % CO2 by volume, 0ppm H2S. Gas SG 0.578. Water SG 1.093 Brine returns at surge tank 51.75bbls (calculated rate 168b/d). 28 635.71 544.03 74.67 9.66368.62 61.37 26.49 4.38 168.00 51.75 28 635.91 544.70 74.73 10.06369.18 61.42 26.51 4.47 168.00 51.75 28 636.52 544.76 74.74 10.48368.62 61.41 26.51 4.56 168.00 51.75 28 636.52 544.76 74.74 10.48369.73 61.43 26.54 4.65 168.00 53.50 28 636.32 544.39 74.74 10.48369.73 61.43 26.55 4.75 168.00 53.50 28 636.52 544.95 74.80 10.48369.76 61.48 26.54 4.65 168.00 53.50 28 636.52 544.95 74.80 10.48369.76 61.48 26.60 4.84 168.00 53.50 28 636.93 545.68 74.91 10.48370.71 61.53 26.61 4.93 163.00 55.20 28 637.34 545.68 74.91 10.48370.71 61.53 26.61 4.93 163.00 55.20 28 637.35 546.23 75.01 10.06371.20 61.59 26.66 5.02 163.00 55.20 Crine returns at surge tank 57.1bbls (calculated rate 182b/d). 28 637.34 545.68 74.91 10.06371.39 61.66 26.68 5.21 182.00 57.10 28 636.93 545.93 75.01 10.06371.39 61.66 26.68 5.21 182.00 57.10 28 636.93 545.93 75.01 10.06371.39 61.66 26.69 5.40 182.00 57.10 28 636.93 545.93 75.01 10.06371.89 61.66 26.68 5.21 182.00 57.10 28 636.93 545.93 75.01 10.06371.89 61.66 26.68 5.21 182.00 57.10 28 636.93 545.93 75.01 10.06372.00 61.70 26.69 5.40 182.00 57.10 28 636.93 545.93 75.01 10.06371.89 61.66 26.68 5.21 182.00 57.10 28 636.93 545.93 75.01 10.06371.89 61.66 26.68 5.21 182.00 57.10 28 636.93 545.93 75.01 10.06371.80 61.69 26.69 5.40 182.00 57.10 28 638.16 546.48 74.95 10.48372.00 61.69 26.69 5.49 173.00 58.90 28 638.16 546.48 74.95 10.48372.00 61.69 26.69 5.49 173.00 58.90 28 637.34 546.17 74.98 10.06371.81 61.67 26.66 5.58 173.00 58.90 28 637.95 546.48 75.05 10.06372.24 61.70 26.64 5.67 173.00 58.90 28 63
$\begin{array}{c} Jul-02 \ 13:45\\ J-Jul-02 \ 13:50\\ 3-Jul-02 \ 13:50\\ 3-Jul-02 \ 13:55\\ 3-Jul-02 \ 14:00 \ B\\ 3-Jul-02 \ 14:00 \ D\\ 3-Jul-02 \ 14:00 \ I\\ 3-Jul-02 \ 14:00 \ I\\ 3-Jul-02 \ 14:00 \ I\\ 3-Jul-02 \ 14:05 \ I\\ 3-Jul-02 \ 14:10 \ I\\ 3-Jul-02 \ 14:15 \ I\\ 3-Jul-02 \ 14:15 \ I\\ 3-Jul-02 \ 14:20 \ I\\ 3-Jul-02 \ 14:25 \ I\\ 3-Jul-02 \ 14:25 \ I\\ 3-Jul-02 \ 14:30 \ B\\ 3-Jul-02 \ 14:30 \ I\\ 3-Jul-02 \ 14:30 \ I\\ 3-Jul-02 \ 14:45 \ I\\ 3-Jul-02 \ 14:50 \ I\\ 3-Jul-02 \ 15:00 \ B\\ 3-Jul-02 \ 15:00 \ B\\ 3-Jul-02 \ 15:00 \ I\\ 3-Jul-02 \ 15:10 \ I\\ 3-Jul-02 \ $	Brine returns at surge tank 50.0bbls (calculated rate 211b/d). 128 635.71 543.11 74.73 10.06367.34 61.41 26.40 4.10 211.00 50.00 128 636.32 543.90 74.66 10.06368.56 61.36 26.46 4.19 211.00 50.00 128 636.32 543.90 74.60 10.48368.62 61.37 26.48 4.29 211.00 50.00 Braeger showed 1.5 % CO2 by volume, 0ppm H2S. Gas SG 0.578. Water SG 1.093 Brine returns at surge tank 51.75bbls (calculated rate 168b/d). 28 635.71 544.03 74.67 9.66368.62 61.37 26.49 4.38 168.00 51.75 28 635.71 544.03 74.67 9.66368.62 61.37 26.49 4.38 168.00 51.75 28 635.52 544.76 74.74 10.48368.62 61.41 26.51 4.66 168.00 51.75 Brine returns at surge tank 53.5bbls (calculated rate 168b/d). 28 636.52 544.76 74.74 10.48369.05 61.48 26.54 4.65 168.00 53.50 28 636.52 544.95 74.70 10.48369.05 61.48 26.54 4.65 168.00 53.50 28 636.52 544.95 74.70 10.48369.05 61.48 26.54 4.65 168.00 53.50 28 636.52 544.95 74.70 10.48369.07 61.48 26.60 4.84 168.00 53.50 28 636.32 544.95 74.70 10.48369.67 61.48 26.60 4.84 168.00 53.50 28 637.34 545.68 74.91 10.48370.71 61.53 26.66 5.02 163.00 55.20 28 637.34 545.68 74.91 10.48370.71 61.59 26.66 5.02 163.00 55.20 28 637.34 545.68 74.91 10.06371.20 61.59 26.66 5.12 163.00 55.20 28 637.34 546.05 74.99 10.06371.20 61.59 26.66 5.11 182.00 57.10 28 636.93 545.93 75.01 10.06370.83 61.72 26.67 5.30 182.00 57.10 28 636.93 545.93 75.01 10.06370.83 61.72 26.67 5.30 182.00 57.10 28 636.93 545.93 75.01 10.06370.83 61.72 26.67 5.30 182.00 57.10 28 636.93 545.93 75.01 10.06372.00 61.70 26.69 5.40 182.00 57.10 28 636.93 545.93 75.01 10.06372.00 61.70 26.69 5.40 182.00 57.10 28 636.93 545.93 75.01 10.06372.00 61.70 26.69 5.40 182.00 57.10 28 637.34 546.17 74.98 10.048372.00 61.69 26.69 5.40 182.00 57.10 28 637.34 546.17 74.98 10.06371.81 61.67 26.66 5.58 173.00 58.90 28 637.34 546.17 74.98 10.06371.81 61.67 26.64 5.67 173.00 58.90 28 637.34 546.17 74.98 10.06371.81 61.67 26.64 5.67 173.00 58.90 28 637.34 546.17 74.98 10.06371.81 61.67 26.64 5.67 173.00 58.90 28 637.34 546.48 75.05 10.06372.24 61.70 26.64 5.67 173.00
$\begin{array}{c} Jul-02 \ 13:45\\ J-Jul-02 \ 13:50\\ 3-Jul-02 \ 13:50\\ 3-Jul-02 \ 13:55\\ 3-Jul-02 \ 14:00 \ B\\ 3-Jul-02 \ 14:00 \ D\\ 3-Jul-02 \ 14:00 \ I\\ 3-Jul-02 \ 14:10 \ I\\ 3-Jul-02 \ 14:15 \ I\\ 3-Jul-02 \ 14:15 \ I\\ 3-Jul-02 \ 14:20 \ I\\ 3-Jul-02 \ 14:25 \ I\\ 3-Jul-02 \ 14:25 \ I\\ 3-Jul-02 \ 14:30 \ I\\ 3-Jul-02 \ 14:30 \ I\\ 3-Jul-02 \ 14:40 \ I\\ 3-Jul-02 \ 14:45 \ I\\ 3-Jul-02 \ 14:50 \ I\\ 3-Jul-02 \ 15:00 \ B\\ 3-Jul-02 \ 15:00 \ B\\ 3-Jul-02 \ 15:00 \ I\\ 3-Jul-02 \ $	Brine returns at surge tank 50.0bbls (calculated rate 211b/d). 128 635.71 543.11 74.73 10.06367.34 61.41 26.40 4.10 211.00 50.00 128 636.32 543.90 74.60 10.06368.56 61.36 26.46 4.19 211.00 50.00 128 636.32 543.90 74.60 10.48368.62 61.37 26.48 4.29 211.00 50.00 Bask = 100% brine pH = 6 ,Cl from refrac 110,000ppm. Draeger showed 1.5 % CO2 by volume,0ppm H2S. Gas SG 0.578. Water SG 1.093 Brine returns at surge tank 51.75bbls (calculated rate 168b/d). 28 635.71 544.03 74.67 9.66368.62 61.37 26.49 4.38 168.00 51.75 28 635.52 544.70 74.73 10.06369.18 61.42 26.51 4.47 168.00 51.75 Brine returns at surge tank 53.5bbls (calculated rate 168b/d). 28 636.52 544.70 74.74 10.48368.62 61.41 26.51 4.56 168.00 53.50 28 636.52 544.39 74.74 10.48369.05 61.48 26.54 4.65 168.00 53.50 28 636.52 544.95 74.70 10.48369.73 61.43 26.55 4.75 168.00 53.50 28 636.52 544.95 74.70 10.48369.73 61.43 26.55 4.75 168.00 53.50 Ea 636.93 545.68 74.91 10.48370.71 61.53 26.61 4.93 163.00 55.20 28 637.34 545.68 74.91 10.48370.71 61.59 26.66 5.02 163.00 55.20 28 637.34 545.68 74.93 10.06371.20 61.59 26.66 5.12 163.00 55.20 Ea 637.34 546.05 74.99 10.06371.20 61.59 26.66 5.12 163.00 55.20 Ea 637.34 546.05 74.99 10.06371.20 61.79 26.69 5.40 182.00 57.10 28 636.93 545.93 75.01 10.06371.20 61.79 26.69 5.40 182.00 57.10 28 636.93 545.93 75.01 10.06372.00 61.70 26.69 5.40 182.00 57.10 28 636.93 545.93 75.01 10.06372.00 61.70 26.69 5.40 182.00 57.10 28 636.93 545.93 75.01 10.06372.00 61.70 26.69 5.40 182.00 57.10 28 636.93 545.93 75.01 10.06372.00 61.70 26.69 5.40 182.00 57.10 28 638.16 546.48 74.95 10.48372.00 61.69 26.69 5.49 173.00 58.90 Erine returns at surge tank 58.9bbls (calculated rate 173b/d). Emple No. 1-1 (0.5 1tr water) and 1-2 (5 1tr water) taken from sep. 28 638.16 546.48 74.95 10.48372.00 61.69 26.69 5.49 173.00 58.90 28 637.34 546.17 74.98 10.06371.24 61.70 26.64 5.67 173.00 58.90 28 637.34 546.17 74.98 10.06371.24 61.70 26.64 5.67 173.00 58.90 28 637.54 546.48 75.05 10.06372.37 61.68 26.65 5.77 144.00 60.40 28 63
$\begin{array}{c} Jul-02 \ 13:45\\ J-Jul-02 \ 13:50\\ 3-Jul-02 \ 13:50\\ 3-Jul-02 \ 13:55\\ 3-Jul-02 \ 14:00 \ B\\ 3-Jul-02 \ 14:00 \ D\\ 3-Jul-02 \ 14:00 \ I\\ 3-Jul-02 \ 14:10 \ I\\ 3-Jul-02 \ 14:15 \ I\\ 3-Jul-02 \ 14:15 \ I\\ 3-Jul-02 \ 14:20 \ I\\ 3-Jul-02 \ 14:20 \ I\\ 3-Jul-02 \ 14:25 \ I\\ 3-Jul-02 \ 14:30 \ B\\ 3-Jul-02 \ 14:30 \ I\\ 3-Jul-02 \ 14:30 \ I\\ 3-Jul-02 \ 14:40 \ I\\ 3-Jul-02 \ 14:45 \ I\\ 3-Jul-02 \ 14:45 \ I\\ 3-Jul-02 \ 14:45 \ I\\ 3-Jul-02 \ 14:50 \ I\\ 3-Jul-02 \ 14:50 \ I\\ 3-Jul-02 \ 15:00 \ B\\ 3-Jul-02 \ 15:00 \ B\\ 3-Jul-02 \ 15:00 \ I\\ 3-Jul-02 \ 15:10 \ I\\ 3-Jul-02 \ 15:20 \ I\\ 3-Jul-02 \ $	Brine returns at surge tank 50.0bbls (calculated rate 211b/d). 128 635.71 543.11 74.73 10.06367.34 61.41 26.40 4.10 211.00 50.00 128 635.50 543.41 74.66 10.06368.56 61.36 26.46 4.19 211.00 50.00 128 636.32 543.90 74.60 10.48368.62 61.37 26.48 4.29 211.00 50.00 85&W = 100% brine pH = 6 ,Cl from refrac 110,000ppm. Draeger showed 1.5 % CO2 by volume,0ppm H2S. Gas SG 0.578. Water SG 1.093 Brine returns at surge tank 51.75bbls (calculated rate 168b/d). 28 635.71 544.03 74.67 9.66368.62 61.37 26.49 4.38 168.00 51.75 28 635.91 544.70 74.73 10.06369.18 61.42 26.51 4.47 168.00 51.75 28 635.91 544.70 74.73 10.06369.18 61.42 26.51 4.47 168.00 51.75 28 636.52 544.76 74.74 10.48368.62 61.41 26.51 4.56 168.00 53.50 28 636.32 544.99 74.77 10.48369.05 61.48 26.54 4.65 168.00 53.50 28 636.32 544.99 74.77 10.48369.05 61.48 26.54 4.65 168.00 53.50 28 636.52 544.95 74.80 10.48369.67 61.48 26.61 4.93 163.00 55.20 28 637.34 545.68 74.91 10.48370.71 61.53 26.61 4.93 163.00 55.20 28 637.34 545.68 74.91 10.48370.71 61.57 26.66 5.02 163.00 55.20 28 637.34 545.68 74.91 10.46371.20 61.57 26.66 5.02 163.00 55.20 28 637.34 546.05 74.99 10.06371.39 61.66 26.68 5.21 182.00 57.10 28 636.93 545.93 75.01 10.06371.39 61.62 26.67 5.30 182.00 57.10 28 636.93 545.93 75.03 10.06370.83 61.72 26.67 5.30 182.00 57.10 28 636.93 545.93 75.01 10.06372.00 61.70 26.69 5.40 182.00 57.10 28 636.93 545.93 75.01 10.06372.00 61.70 26.69 5.40 182.00 57.10 28 637.34 546.05 74.99 10.06371.81 61.67 26.67 5.30 182.00 57.10 28 637.34 546.17 74.98 10.06371.81 61.67 26.66 5.81 173.00 58.90 28 637.34 546.48 74.95 10.48372.00 61.69 26.68 5.71 173.00 58.90 28 637.34 546.48 75.05 10.06372.24 61.70 26.64 5.67 173.00 58.90 28 637.34 546.48 75.05 10.06372.37 61.64 26.68 5.86 144.00 60.40 28 637.54 546.48 75.05 10.06372.37 61.64 26.68 5.86 144.00 60.40 28 637.54 546.48 75.05 10.04372.61 61.67 26.71 5.95 144.00 60.40 28 637.54 546.48 75.05 10.04372.61 61.67 26.71 5.95 144.00 60.40 28 637.54 546.48 75.05 10.48372.61 61.67 26.71 5.95 144.00 60.40 28 6
$\begin{array}{c} Jul-02 \ 13:45\\ J-Jul-02 \ 13:50\\ 3-Jul-02 \ 13:50\\ 3-Jul-02 \ 13:55\\ 3-Jul-02 \ 14:00 \ B\\ 3-Jul-02 \ 14:00 \ D\\ 3-Jul-02 \ 14:00 \ I\\ 3-Jul-02 \ 14:10 \ I\\ 3-Jul-02 \ 14:15 \ I\\ 3-Jul-02 \ 14:15 \ I\\ 3-Jul-02 \ 14:20 \ I\\ 3-Jul-02 \ 14:25 \ I\\ 3-Jul-02 \ 14:25 \ I\\ 3-Jul-02 \ 14:30 \ I\\ 3-Jul-02 \ 14:30 \ I\\ 3-Jul-02 \ 14:30 \ I\\ 3-Jul-02 \ 14:40 \ I\\ 3-Jul-02 \ 14:45 \ I\\ 3-Jul-02 \ 14:55 \ I\\ 3-Jul-02 \ 15:00 \ I\\ 3-Jul-02 \ $	Brine returns at surge tank 50.0bbls (calculated rate 211b/d). 128 635.71 543.11 74.73 10.06367.34 61.41 26.40 4.10 211.00 50.00 128 635.50 543.41 74.66 10.06368.56 61.36 26.46 4.19 211.00 50.00 128 636.32 543.90 74.60 10.48368.62 61.37 26.48 4.29 211.00 50.00 128 636.32 543.90 74.60 10.48368.62 61.37 26.48 4.29 211.00 50.00 128 635.71 544.03 74.67 9.66368.62 61.37 26.49 4.38 168.00 51.75 28 635.71 544.03 74.67 9.66368.62 61.37 26.49 4.38 168.00 51.75 28 635.91 544.70 74.73 10.06369.18 61.42 26.51 4.47 168.00 51.75 128 636.52 544.76 74.74 10.48369.65 61.41 26.51 4.56 168.00 51.75 128 636.52 544.76 74.74 10.48369.05 61.48 26.54 4.65 168.00 53.50 28 636.32 544.39 74.74 10.48369.05 61.48 26.54 4.65 168.00 53.50 28 636.52 544.95 74.80 10.48369.67 61.48 26.54 4.65 168.00 53.50 28 636.52 544.95 74.80 10.48369.67 61.48 26.60 4.84 168.00 53.50 28 636.52 544.95 74.80 10.48369.73 61.43 26.55 4.75 168.00 53.50 28 637.34 545.68 74.91 10.48370.65 61.57 26.66 5.02 163.00 55.20 28 637.34 545.68 74.91 10.48370.65 61.57 26.66 5.02 163.00 55.20 28 637.35 546.23 75.01 10.06371.20 61.59 26.66 5.12 163.00 55.20 28 637.34 545.05 74.99 10.06371.39 61.66 26.68 5.21 182.00 57.10 28 636.52 545.07 75.03 10.06372.00 61.70 26.69 5.40 182.00 57.10 28 636.52 545.07 75.03 10.06372.00 61.70 26.69 5.40 182.00 57.10 28 636.52 545.07 75.03 10.06372.00 61.70 26.69 5.40 182.00 57.10 28 636.52 545.07 75.03 10.06372.00 61.70 26.69 5.40 182.00 57.10 28 636.52 545.07 75.03 10.06372.00 61.70 26.69 5.40 182.00 57.10 28 638.16 546.48 74.95 10.48372.00 61.69 26.69 5.49 173.00 58.90 28 637.34 546.17 74.99 10.06371.81 61.70 26.64 5.67 173.00 58.90 28 637.34 546.17 74.99 10.06372.18 61.67 26.64 5.67 173.00 58.90 28 637.34 546.48 75.05 10.06372.37 61.68 26.69 5.49 173.00 58.90 28 637.54 546.48 75.05 10.06372.37 61.64 26.68 5.81 144.00 60.40 28 637.54 546.48 75.05 10.06372.37 61.64 26.68 5.86 144.00 60.40 28 637.54 546.48 75.05 10.06372.37 61.64 26.68 5.86 144.00 60.40 28 637.54 546.48 75.05 10.48372.98 61.61 26.72 6.71 5.95 144.00
$\begin{array}{c} Jul-02 \ 13:45\\ J-Jul-02 \ 13:50\\ 3-Jul-02 \ 13:50\\ 3-Jul-02 \ 13:55\\ 3-Jul-02 \ 14:00 \ B\\ 3-Jul-02 \ 14:00 \ D\\ 3-Jul-02 \ 14:00 \ I\\ 3-Jul-02 \ 14:10 \ I\\ 3-Jul-02 \ 14:10 \ I\\ 3-Jul-02 \ 14:15 \ I\\ 3-Jul-02 \ 14:15 \ I\\ 3-Jul-02 \ 14:20 \ I\\ 3-Jul-02 \ 14:25 \ I\\ 3-Jul-02 \ 14:25 \ I\\ 3-Jul-02 \ 14:30 \ B\\ 3-Jul-02 \ 14:30 \ I\\ 3-Jul-02 \ 14:40 \ I\\ 3-Jul-02 \ 14:40 \ I\\ 3-Jul-02 \ 14:45 \ I\\ 3-Jul-02 \ 14:45 \ I\\ 3-Jul-02 \ 14:45 \ I\\ 3-Jul-02 \ 14:50 \ I\\ 3-Jul-02 \ 14:50 \ I\\ 3-Jul-02 \ 15:00 \ B\\ 3-Jul-02 \ 15:00 \ I\\ 3-Jul-02 \ 15:00 \ I\\ 3-Jul-02 \ 15:00 \ I\\ 3-Jul-02 \ 15:10 \ I\\ 3-Jul-02 \ 15:20 \ I\\ 3-Jul-02 \ 15:30 \ I\\ 3-Jul-02 \ $	Brine returns at surge tank 50.0bbls (calculated rate 211b/d). 128 635.71 543.11 74.73 10.06367.34 61.41 26.40 4.10 211.00 50.00 128 635.50 543.41 74.66 10.06368.56 61.36 26.46 4.19 211.00 50.00 128 636.32 543.90 74.60 10.48368.62 61.37 26.48 4.29 211.00 50.00 85&W = 100% brine pH = 6 ,Cl from refrac 110,000ppm. Draeger showed 1.5 % CO2 by volume,0ppm H2S. Gas SG 0.578. Water SG 1.093 Brine returns at surge tank 51.75bbls (calculated rate 168b/d). 28 635.71 544.03 74.67 9.66368.62 61.37 26.49 4.38 168.00 51.75 28 635.91 544.70 74.73 10.06369.18 61.42 26.51 4.47 168.00 51.75 28 636.52 544.76 74.74 10.48368.62 61.41 26.51 4.56 168.00 51.75 Brine returns at surge tank 53.5bbls (calculated rate 168b/d). 28 636.32 544.39 74.77 10.048369.05 61.48 26.54 4.65 168.00 53.50 28 636.32 544.39 74.77 10.48369.07 61.48 26.54 4.65 168.00 53.50 28 636.52 544.95 74.80 10.48369.67 61.48 26.50 4.84 168.00 53.50 28 636.93 545.68 74.91 10.48370.71 61.53 26.61 4.93 163.00 55.20 28 637.34 545.68 74.91 10.48370.75 61.57 26.66 5.02 163.00 55.20 28 637.75 546.23 75.01 10.06371.20 61.59 26.66 5.12 163.00 55.20 28 637.75 546.23 75.01 10.06371.39 61.66 26.68 5.21 182.00 57.10 28 636.52 544.95 74.99 10.06371.39 61.66 26.68 5.21 182.00 57.10 28 636.52 545.97 75.03 1.0.06372.00 61.72 26.69 5.40 182.00 57.10 28 636.53 545.48 74.99 10.48370.00 61.70 26.69 5.40 182.00 57.10 28 636.53 545.48 74.99 10.06371.83 61.72 26.67 5.30 182.00 57.10 28 636.53 545.48 74.99 10.06371.81 61.67 26.68 5.21 183.00 57.10 28 636.54 546.47 75.03 9.06372.37 61.68 26.69 5.49 173.00 58.90 28 637.34 546.17 75.03 9.06372.37 61.68 26.69 5.49 173.00 58.90 28 637.35 546.48 75.03 9.06372.37 61.68 26.65 5.77 144.00 60.40 28 637.54 546.48 75.03 9.66372.37 61.68 26.65 5.77 144.00 60.40 28 637.54 546.48 75.03 9.66372.37 61.68 26.65 5.77 144.00 60.40 28 637.54 546.48 75.03 9.66372.37 61.68 26.65 5.77 144.00 60.40 28 637.54 546.48 75.03 9.66372.37 61.68 26.65 5.77 144.00 60.40 28 637.55 546.48 75.03 9.66372.37 61.68 26.65 5.77 144.00 60.40 28 637.55 54
$\begin{array}{c} Jul-02 \ 13:45\\ J-Jul-02 \ 13:50\\ 3-Jul-02 \ 13:50\\ 3-Jul-02 \ 13:55\\ 3-Jul-02 \ 14:00 \ B\\ 3-Jul-02 \ 14:00 \ D\\ 3-Jul-02 \ 14:00 \ I\\ 3-Jul-02 \ 14:10 \ I\\ 3-Jul-02 \ 14:15 \ I\\ 3-Jul-02 \ 14:15 \ I\\ 3-Jul-02 \ 14:20 \ I\\ 3-Jul-02 \ 14:25 \ I\\ 3-Jul-02 \ 14:25 \ I\\ 3-Jul-02 \ 14:30 \ B\\ 3-Jul-02 \ 14:30 \ I\\ 3-Jul-02 \ 14:40 \ I\\ 3-Jul-02 \ 14:45 \ I\\ 3-Jul-02 \ 14:50 \ I\\ 3-Jul-02 \ 14:50 \ I\\ 3-Jul-02 \ 15:00 \ B\\ 3-Jul-02 \ 15:00 \ B\\ 3-Jul-02 \ 15:00 \ I\\ 3-Jul-02 \ $	Brine returns at surge tank 50.0bbls (calculated rate 211b/d). 128 635.71 543.11 74.73 10.06367.34 61.41 26.40 4.10 211.00 50.00 128 635.50 543.41 74.66 10.06368.56 61.36 26.46 4.19 211.00 50.00 128 636.32 543.90 74.60 10.48368.62 61.37 26.48 4.29 211.00 50.00 128 636.32 543.90 74.60 10.48368.62 61.37 26.48 4.29 211.00 50.00 128 635.71 544.03 74.67 9.66368.62 61.37 26.49 4.38 168.00 51.75 28 635.71 544.03 74.67 9.66368.62 61.37 26.49 4.38 168.00 51.75 28 635.91 544.70 74.73 10.06369.18 61.42 26.51 4.47 168.00 51.75 128 636.52 544.76 74.74 10.48369.65 61.41 26.51 4.56 168.00 51.75 128 636.52 544.76 74.74 10.48369.05 61.48 26.54 4.65 168.00 53.50 28 636.32 544.39 74.74 10.48369.05 61.48 26.54 4.65 168.00 53.50 28 636.52 544.95 74.80 10.48369.67 61.48 26.54 4.65 168.00 53.50 28 636.52 544.95 74.80 10.48369.67 61.48 26.60 4.84 168.00 53.50 28 636.52 544.95 74.80 10.48369.73 61.43 26.55 4.75 168.00 53.50 28 637.34 545.68 74.91 10.48370.65 61.57 26.66 5.02 163.00 55.20 28 637.34 545.68 74.91 10.48370.65 61.57 26.66 5.02 163.00 55.20 28 637.35 546.23 75.01 10.06371.20 61.59 26.66 5.12 163.00 55.20 28 637.34 545.05 74.99 10.06371.39 61.66 26.68 5.21 182.00 57.10 28 636.52 545.07 75.03 10.06372.00 61.70 26.69 5.40 182.00 57.10 28 636.52 545.07 75.03 10.06372.00 61.70 26.69 5.40 182.00 57.10 28 636.52 545.07 75.03 10.06372.00 61.70 26.69 5.40 182.00 57.10 28 636.52 545.07 75.03 10.06372.00 61.70 26.69 5.40 182.00 57.10 28 636.52 545.07 75.03 10.06372.00 61.70 26.69 5.40 182.00 57.10 28 638.16 546.48 74.95 10.48372.00 61.69 26.69 5.49 173.00 58.90 28 637.34 546.17 74.99 10.06371.81 61.70 26.64 5.67 173.00 58.90 28 637.34 546.17 74.99 10.06372.18 61.67 26.64 5.67 173.00 58.90 28 637.34 546.48 75.05 10.06372.37 61.68 26.69 5.49 173.00 58.90 28 637.54 546.48 75.05 10.06372.37 61.64 26.68 5.81 144.00 60.40 28 637.54 546.48 75.05 10.06372.37 61.64 26.68 5.86 144.00 60.40 28 637.54 546.48 75.05 10.06372.37 61.64 26.68 5.86 144.00 60.40 28 637.54 546.48 75.05 10.48372.98 61.61 26.72 6.71 5.95 144.00

3-Jul-02 15:45 128 637.75 546.60 75.07 10.06373.23 61.70 26.75 6.32 144.00 63.40 75.01 10.06374.02 61.64 74.98 10.48373.59 61.59 3-Jul-02 15:50 128 637.95 547.28 26.78 6.42 144.00 63.40 3-Jul-02 15:55 128 638.16 546.72 26.80 6.51 144.00 63.40 3-Jul-02 16:00 BS&W = 100% brine pH = 6 ,Cl from refrac 115,000ppm. 3-Jul-02 16:00 Draeger showed 1.5% CO2 by volume, 0ppm H25. Gas SG 0.580. Water SG 1.094 3-Jul-02 16:00 Brine returns at surge tank 64.9bbls (calculated rate 144b/d). 3-Jul-02 16:00 128 638.16 547.34 75.04 10.48374.33 61.62 26.81 6.60 144 6.60 144.00 64.90 Jul-02 16:05 128 637.95 546.91 75.07 10.48373.29 61.59 6.69 144.00 26.84 64.90 J-Jul-02 16:10 128 638.77 547.40 75.04 10.48374.08 61.58 6.79 144.00 26.84 64.90 3-Jul-02 16:15 Brine returns at surge tank 66.4bbls (calculated rate 144b/d). 3-Jul-02 16:15 128 638.57 547.77 3-Jul-02 16:20 128 638.77 548.01 6.88 144.006.97 144.0075.05 9.66374.70 61.55 26.86 66.40 75.10 10.06374.70 61.67 26.90 66.40 7.07 144.00 3-Jul-02 16:25 128 637.95 547.58 75.10 10.48374.70 61.62 26.93 66.40 3-Jul-02 16:30 Brine returns at surge tank 67.7bbls (calculated rate 125b/d). 3-Jul-02 16:30 128 638.16 547.71 3-Jul-02 16:35 128 638.16 547.89 26.92 7.16 125.00 7.25 125.00 7.35 125.00 75.12 10.48374.70 61.64 67.70 75.15 9.66374.94 61.72 26.91 67.70 3-Jul-02 16:40 128 638.57 547.83 75.21 9.66374.70 61.69 26.91 67.70 3-Jul-02 16:45 Brine returns at surge tank 69.1bbls (calculated rate 134b/d). 3-Jul-02 16:45 128 638.36 548.20 3-Jul-02 16:50 128 638.77 548.44 26.92 75.12 10.06374.94 61.70 7.44 134.00 69.10 75.20 10.48375.80 61.72 75.23 10.48376.05 61.80 7.54 134.00 7.63 134.00 26.94 69.10 3-Jul-02 16:55 128 638.16 548.13 26.97 69.10 3-Jul-02 17:00 BS&W = 100% brine pH = 6 ,Cl from refrac 115,000ppm. 3-Jul-02 17:00 Brine returns at surge tank 70.3bbls (calculated rate 115b/d). 3-Jul-02 17:00 Sample No. 1-3 (0.5 ltr water) and 1-4 (5 ltr water) taken from sep. 3-Jul-02 17:00 128 638.77 548.63 75.16 9.66375.74 61.75 26.98 7.72 115.00 7 70.30 3-Jul-02 17:05 128 638.16 548.26 75.22 9.66375.98 61.74 27.00 7.82 115.00 70.30 3-Jul-02 17:10 128 638.77 548.50 75.39 10.06376.72 61.89 26.99 7.91 115.00 70.30 3-Jul-02 17:15 Brine returns at surge tank 71.5bbls (calculated rate 115b/d). 3-Jul-02 17:15 128 639.59 548.63 75.37 10.48376.05 61.93 26.99 8.00 115 75.37 10.48376.05 61.93 75.56 10.06376.41 61.99 8.00 115.00 8.10 115.00 71.50 3-Jul-02 17:20 128 638.98 548.50 27.01 71.50 75.56 10.48376.66 62.05 3-Jul-02 17:25 128 639.18 549.06 8.19 115.00 27.04 71.50 3-Jul-02 17:30 Brine returns at surge tank 72.7bbls (calculated rate 115b/d). 3-Jul-02 17:30 128 638.77 548.87 75.48 10.48377.52 62.04 27.06 8.29 115.00 72.70 3-Jul-02 17:34 Raised orifice plate. Diverted flow via choke manifold bypass 3" line. 3-Jul-02 17:35 Installed 3.500" orifice plate into gas meter run. 3-Jul-02 17:35 192 617.72 560.65 75.11 10.06382.36 62.43 18.76 8.35 115 3-Jul-02 17:40 192 619.96 563.28 75.05 10.48386.84 62.82 26.93 8.44 115 3-Jul-02 17:45 Brine returns at surge tank 73.8bbls (calculated rate 106b/d). 8.35 115.00 72.70 8.44 115.00 72.70 Jul-02 17:45 192 618.73 562.06 75.03 10.06386.10 62.77 26.94 8.54 106.00 73.80 3-Jul-02 17:50 192 618.73 562.24 75.05 10.06386.66 62.92 26.91 8.63 106.00 73.80 3-Jul-02 17:55 192 620.17 563.04 3-Jul-02 18:00 Gas SG 0.580. 75.04 10.48386.84 62.92 26.99 8.72 106.00 73.80 3-Jul-02 18:00 Brine returns at surge tank 75bbls (calculated rate 115b/d). 3-Jul-02 18:00 192 620.57 563.22 75.01 10.48387.45 62.93 27.04 8.82 115.00 75.00 3-Jul-02 18:05 192 619.96 563.16 3-Jul-02 18:10 192 619.55 563.04 75.12 10.06387.33 62.94 8.91 115.00 27.04 75.00 75.03 10.48387.82 62.94 27.08 9.01 115.00 75.00 3-Jul-02 18:15 Brine returns at surge tank 76.4bbls (calculated rate 134b/d). 3-Jul-02 18:15 192 620.78 563.90 75.16 9.66387.70 63.07 27.07 9.10 134.00 76.40 3-Jul-02 18:20 192 620.17 563.83 75.15 10.48388.44 63.02 3-Jul-02 18:25 192 620.37 563.90 75.14 10.48389.17 63.09 27.119.19 134.00 76.40 76.40 27.13 9.29 134.00 3-Jul-02 18:30 BS&W = 100% brine pH = 7 ,Cl from refrac 110,000ppm. 3-Jul-02 18:30 Brine returns at surge tank 77.5bbls (calculated rate 106b/d) 3-Jul-02 18:30 192 619.96 563.90 75.14 10.06389.05 63.14 27.16 9.38 106.00 77.50 3-Jul-02 18:35 192 620.37 563.83 3-Jul-02 18:40 192 620.57 564.51 75.11 10.48389.17 63.10 27.13 9.48 106.00 77.50 75.20 10.48389.17 63.13 27.17 9.57 106.00 77.50 3-Jul-02 18:45 Brine returns at surge tank 78.6bbls (calculated rate 106b/d). 3-Jul-02 18:45 192 620.37 564.20 75.23 10.48389.54 63.23 27.16 9.67 106.00 78.60 3-Jul-02 18:50 192 620.98 564.75 75.21 9.66389.17 63.13 9.76 106.00 27.19 78.60 75.12 10.06388.56 63.08 3-Jul-02 18:55 192 620.98 564.69 9.85 106.00 27.16 78.60 3-Jul-02 19:00 Brine returns at surge tank 79.7bbls (calculated rate 106b/d). 3-Jul-02 19:00 Sample No. 1-5 (0.5 Itr water) and 1-6 (5 Itr water) taken from sep 3-Jul-02 19:00 192 620.37 564.26 75.09 10.48388.93 63.09 27.17 9.95 106.00 79.70 75.07 10.06389.60 63.05 74.93 10.06389.91 62.89 3-Jul-02 19:05 192 621.19 564.02 3-Jul-02 19:10 192 620.37 564.20 27.21 10.04 106.00 79.70 27.26 79.70 10.14 106.00 3-Jul-02 19:15 Brine returns at surge tank 80.7bbls (calculated rate 95.9b/d). 3-Jul-02 19:15 192 620.78 564.45 75.00 9.25389.91 62.92 27.28 10.23 95.90 80.70 3-Jul-02 19:20 192 620.57 564.82 74.94 10.06389.48 62.94 27.26 10.33 95. 3-Jul-02 19:25 192 620.37 564.20 74.85 10.48389.85 62.82 27.25 10.42 95. Jul-02 19:30 BS&W = 100% brine pH = 7 ,Cl from refrac 110,000ppm. Jul-02 19:30 Brine returns at surge tank 81.7bbls (calculated rate 95.9b/d). 95.90 80.70 95.90 80.70 3-Jul-02 19:30 192 620.78 564.57 74.93 10.48389.60 62.81 27.27 10.52 95.90 81.70 3-Jul-02 19:35 192 621.19 564.88 74.84 10.06389.29 62.81 27.26 10.61 95 3-Jul-02 19:40 192 621.80 565.12 74.89 10.48389.78 62.77 27.28 10.71 95 3-Jul-02 19:45 Brine returns at surge tank 82.9bbls (calculated rate 115b/d). 95.90 81.70 81.70 95.90 3-Jul-02 19:45 192 620.37 564.69 74.91 10.06390.15 62.80 27.32 10.80 115.00 82.90

3-Jul-02 19:50 192 621.39 565.18 75.05 10.06390.15 62.89 27.28 10.90 115.00 82.90 3-Jul-02 19:55 192 620.98 564.94 75.03 10.48390.83 62.89 27.29 10.99 115.00 82.90 3-Jul-02 20:00 BS&W = 100% brine pH = 7 ,Cl from refrac 110,000ppm. 3-Jul-02 20:00 Draeger showed 1.5 % CO2 by volume,0ppm H2S. 3-Jul-02 20:00 Water SG 1.087 @ 60°F. 3-Jul-02 20:00 Gas SG 0.584. 3-Jul-02 20:00 Brine returns at surge tank 84.1bbls (calculated rate 115b/d). 74.90 10.48390.15 62.86 74.84 10.48390.15 62.76 Jul-02 20:00 192 621.80 565.24 27.30 11.09 115.00 84.10 J-Jul-02 20:05 192 622.82 566.53 27.28 11.18 115.00 84.10 3-Jul-02 20:10 192 621.80 565.55 74.94 10.48391.56 62.83 11.27 115.00 27.30 84.10 3-Jul-02 20:15 Brine returns at surge tank 85.1bbls (calculated rate 96b/d). 3-Jul-02 20:15 192 620.98 565.18 3-Jul-02 20:20 192 621.80 565.86 74.96 10.06391.26 62.88 74.82 10.06391.26 62.75 27.31 11.37 96.00 85.10 27.32 11.46 96.00 85.10 74.88 10.48391.81 62.77 3-Jul-02 20:25 192 621.60 565.67 27.34 11.56 96.00 85.10 3-Jul-02 20:30 Brine returns at surge tank 86.1bbls (calculated rate 96b/d). 74.77 10.48391.38 62.69 74.77 10.06391.26 62.62 74.55 10.48391.50 62.56 3-Jul-02 20:30 192 621.19 564.82 3-Jul-02 20:35 192 621.60 565.24 27.35 11.65 96.00 86.10 27.34 11.75 96.00 86.10 3-Jul-02 20:40 192 621.80 565.49 27.33 11.84 96.00 86.10 3-Jul-02 20:45 Brine returns at surge tank 87.1bbls (calculated rate 96b/d). 3-Jul-02 20:45 192 622.21 565.98 74.60 10.48391.07 62.44 27.38 11.94 96.00 87.10 3-Jul-02 20:50 192 622.21 566.29 3-Jul-02 20:55 192 622.01 565.86 12.03 74.61 9.25391.44 62.48 27.36 96.00 87.10 74.62 10.48391.50 62.39 27.37 12.13 96.00 87.10 3-Jul-02 21:00 BS&W = 100% brine. 3-Jul-02 21:00 Brine returns at surge tank 88.1bbls (calculated rate 96b/d). 3-Jul-02 21:00 Sample No. 1-7 (0.5 ltr water) and 1-8 (5 ltr water) taken from sep 3-Jul-02 21:00 192 621.80 565.98 74.19 10.48392.18 62.17 27.43 12.22 96.00 { 88.10 3-Jul-02 21:05 192 621.80 565.74 74.38 9.66391.93 62.13 27.41 12.32 96.00 88.10 3-Jul-02 21:10 192 621.80 565.86 74.30 10.48391.56 62.13 27.42 12.41 96.00 88.10 3-Jul-02 21:15 Brine returns at surge tank 88.9bbls (calculated rate 77b/d). 3-Jul-02 21:15 192 622.21 565.80 74.36 9.66391.50 62.08 27.43 12.51 77.00 88.90 3-Jul-02 21:20 192 621.60 565.86 74.46 10.06391.93 62.18 27.44 12.61 77.00 88.90 3-Jul-02 21:25 192 622.62 566.66 74.12 9.25391.75 62.05 27.44 12.70 77.00 88.90 3-Jul-02 21:30 Brine returns at surge tank 89.4bbls (calculated rate 48b/d). 3-Jul-02 21:30 192 621.80 565.67 3-Jul-02 21:35 192 622.21 565.86 74.26 10.48391.50 61.99 74.17 10.48392.24 61.89 12.80 27.45 48.00 89.40 27.46 12.89 48.00 89.40 3-Jul-02 21:40 192 621.60 565.43 74.09 9.66391.56 61.80 27.46 12.99 89.40 48.00 3-Jul-02 21:45 Brine returns at surge tank 90.7bbls (calculated rate 125b/d). -Jul-02 21:45 192 622.42 565.92 -Jul-02 21:50 192 621.60 565.49 73.99 9.66391.50 61.74 13.08 125.00 27.48 90.70 73.90 9.66391.68 61.69 13.18 125.00 13.27 125.00 27.49 90.70 3-Jul-02 21:55 192 622.01 566.17 74.06 10.06392.54 61.69 27.53 90.70 3-Jul-02 22:00 BS&W = 100% brine pH = 7 ,Cl from refrac 110,000ppm. 3-Jul-02 22:00 Gas SG 0.586. 3-Jul-02 22:00 Water SG 1.088 @ 59°F. 3-Jul-02 22:00 Brine returns at surge tank 91.4bbls (calculated rate 67b/d). 3-Jul-02 22:00 192 622.21 566.35 73.92 9.25392.24 61.69 27.50 67.00 13.37 91.40 3-Jul-02 22:05 192 624.05 567.76 73.92 9.66393.22 61.59 27.51 13.46 67.00 91.40 3-Jul-02 22:10 192 622.62 566.59 73.72 9.66392.97 61.51 27.51 13.56 6 3-Jul-02 22:15 Brine returns at surge tank 92.2bbls (calculated rate 77b/d). 67.00 91.40 3-Jul-02 22:15 192 622.01 566.10 73.64 9.66392.79 61.40 77.00 27.53 13.66 92.20 3-Jul-02 22:20 192 622.01 566.23 73.64 9.66392.97 61.40 27.55 77.00 13.75 92.20 3-Jul-02 22:25 192 623.03 566.66 73.81 9.66392.61 61.51 27.58 13.85 7 3-Jul-02 22:30 Brine returns at surge tank 93.1bbls (calculated rate 86b/d). 77.00 92.20 3-Jul-02 22:30 192 622.21 566.59 73.54 9.25392.54 61.28 27.57 13.94 86.00 93.10 3-Jul-02 22:35 192 622.21 566.72 73.63 9.66393.28 61.23 27.59 14.04 86.00 93.10 3-Jul-02 22:40 192 622.62 566.59 9.66393.10 61.21 73.42 27.59 14.13 86.00 93.10 3-Jul-02 22:45 Brine returns at surge tank 93.9bbls (calculated rate 77b/d). 3-Jul-02 22:45 192 623.03 566.84 73.46 9.66393.22 61.18 27.63 14.23 7 77.00 93.90 3-Jul-02 22:50 192 623.03 566.84 73.65 9.66393.46 61.29 14.33 27.60 77.00 93.90 3-Jul-02 22:55 192 623.23 566.96 73.41 10.06393.65 61.14 27.64 14.42 77.00 93.90 3-Jul-02 23:00 BS&W = 100% brine. 3-Jul-02 23:00 Brine returns at surge tank 94.5bbls (calculated rate 58b/d). 3-Jul-02 23:00 Sample No. 1-9 (0.5 Itr water) and 1-10 (4 Itr water) taken from sep. 3-Jul-02 23:00 192 624.66 568.62 73.48 10.06393.22 61.09 27.64 14.52 58.00 94.50 3-Jul-02 23:05 192 623.03 567.15 3-Jul-02 23:10 192 623.03 567.33 9.66394.20 61.18 73.37 27.68 14.61 58.00 94.50 9.66394.26 61.09 73.26 27.67 14.71 58.00 94.50 3-Jul-02 23:15 Brine returns at surge tank 95.3bbls (calculated rate 77b/d). 3-Jul-02 23:15 192 622.62 566.47 73.36 9.66393.16 61.03 77.00 27.66 14.81 95.30 3-Jul-02 23:20 192 623.23 567.52 73.33 10.48393.89 60.99 27.65 14.90 77.00 95.30 Jul-02 23:25 192 623.44 567.58 73.28 10.48394.26 61.04 27.67 15.00 7 -Jul-02 23:30 Brine returns at surge tank 95.9bbls (calculated rate 58b/d). 77.00 95.30 3-Jul-02 23:30 192 625.07 569.17 73.12 10.48393.65 60.90 27.66 15.09 58.00 95.90 73.27 10.06394.32 61.03 3-Jul-02 23:35 192 623.23 567.52 15.19 27.73 58.00 95.90 3-Jul-02 23:40 192 623.23 567.45 73.20 10.06394.26 60.92 27.72 15.29 58.00 95.90 3-Jul-02 23:45 Brine returns at surge tank 96.5bbls (calculated rate 67b/d). 3-Jul-02 23:45 192 624.46 568.74 73.06 9.66394.20 60.83 27.75 15.38 67.00 96.50

3-Jul-02 23:50 192 623.44 567.52 72.83 10.06394.26 60.60 27.71 15.48 67.00 96.50 3-Jul-02 23:55 192 623.44 567.88 72.83 10.06394.63 60.60 27.75 4-Jul-02 0:00 BS&W = 100% brine pH = 7 ,Cl from refrac 110,000ppm. 15.58 67.00 96.50 0:00 Draeger showed 1.5 % CO2 by volume, Oppm H2S. 4-Jul-02 4-Ju1-02 0:00 Gas SG 0.584. 4-Jul-02 0:00 Water SG 1.087 @ 59°F. 0:00 Brine returns at surge tank 97.3bbls (calculated rate 77b/d) 0:00 192 625.48 569.05 72.90 10.48394.63 60.56 27.80 15.67 4-Jul-02 }Ju1-02 77.00 97.30 **_**-Ju1-02 0:05 192 623.64 567.82 72.99 27.87 9.66395.49 60.49 15.77 77.00 97.30 4-Jul-02 0:10 192 623.44 567.45 72.83 9.25394.94 60.38 27.89 15.87 77.00 97.30 4-Ju1-02 0:15 Brine returns at surge tank 98.3bbls (calculated rate 96b/d) 0:15 192 624.05 567.82 4-Ju1-02 72.82 9.25394.51 60.43 27.87 15.96 96.00 98.30 4-Jul-02 0:20 192 624.25 568.25 72.89 10.06394.63 60.42 27.88 96.00 16.06 98.30 4-Ju1-02 0:25 192 623.23 567.09 72.72 9.66394.02 60.39 27.86 16.16 96.00 98.30 4-Jul-02 0:30 Brine returns at surge tank 98.9bbls (calculated rate 58b/d) 72.72 9.66394.14 60.32 72.74 10.06393.59 60.36 9.66394.14 60.32 4-Jul-02 0:30 192 623.03 567.39 27.89 16.25 58.00 98.90 4-Jul-02 0:35 192 624.87 568.74 27.87 16.35 58.00 98.90 4-Jul-02 0:40 192 623.23 567.45 72.79 9.66394.26 60.27 27.85 16.45 58.00 98.90 4-Ju1-02 0:45 Brine returns at surge tank 99.5bbls (calculated rate 58b/d). 0:45 192 623.64 567.82 0:50 192 624.46 568.07 4-Jul-02 27.92 72.65 9.66394.75 60.28 16.54 58.00 99.50 4-Ju1-02 72.61 9.66395.18 60.18 27.91 16.64 58.00 99.50 4-Ju1-02 0:55 192 624.25 568.01 72.62 9.66394.63 60.16 27.94 16.74 58.00 99.50 4-Jul-02 1:00 BS&W = 100% brine pH = 7 ,Cl from refrac 110,000ppm. 4-Jul-02 1:00 Brine returns at surge tank 100.4bbls (calculated rate 86b/d). 1:00 Sample No. 1-11 (0.5 ltr water) and 1-12 (4 ltr water) taken from sep. 1:00 192 623.85 568.01 72.45 10.48395.12 60.09 27.93 16.83 86.00 100. 4-Jul-02 4-Jul-02 86.00 100.40 4-Jul-02 1:05 192 624.46 567.76 72.58 9.66394.44 60.13 27.93 16.93 86.00 100.40 4-Jul-02 1:10 192 623.64 568.13 72.52 10.48394.51 60.13 27.90 17.03 86.00 100.40 4-Jul-02 1:15 Brine returns at surge tank 100.9bbls (calculated rate 48b/d). 1:15 192 623.64 568.01 4-Ju1-02 72.33 9.66395.30 60.06 27.93 17.12 48.00 100.90 9.66394.87 59.99 4-Ju1-02 48.00 100.90 1:20 192 623.44 567.82 72.39 27.95 17.22 4-Jul-02 1:25 192 623.03 567.45 72.27 9.25393.95 59.95 27.89 17.32 48.00 100.90 1:27 Bled down scrubber pots on differential cell due to pots full of water. 4-Jul-02 4-Ju1-02 1:30 Brine returns at surge tank 101.6bbls (calculated rate 67b/d). $1:30\ 192\ 623.85\ 567.94\ 7\bar{2}.27\ 10.06394.20\ 59.86$ 4-Jul-02 27.55 17.38 67.00 101.60 4-Jul-02 1:35 192 623.64 568.01 72.40 9.66394.32 59.98 26.32 17.47 67.00 101.60 4-Ju1-02 1:40 192 624.46 568.01 9.66394.94 59.96 72.35 26.23 17.56 67.00 101.60 ∿-Ju1-02 1:45 Brine returns at surge tank 102.6bbls (calculated rate 96b/d). 72.40 -Jul-02 1:45 192 624.46 568.56 9.66394.69 59.95 26.12 17.65 96.00 102.60 1:50 192 624.25 568.37 17.74 4-Ju1-02 72.47 9.66395.36 59.95 26.09 96.00 102.60 4-Jul-02 1:55 192 624.46 568.01 72.50 9.66394.75 59.99 26.13 17.83 96.00 102.60 4-Ju1-02 2:00 BS&W = 100% brine pH = 7 ,Cl from refrac 110,000ppm. 4-Jul-02 2:00 Gas SG 0.586. 4-Jul-02 2:00 Water SG 1.088 @ 58°F. 4-Jul-02 2:00 Brine returns at surge tank 103bbls (calculated rate 38b/d). 72.56 10.48395.36 60.02 72.31 10.48395.30 59.93 4-Jul-02 2:00 192 623.85 568.50 26.07 17.92 38.00 103.00 2:05 192 624.25 568.37 4-Jul-02 26.09 18.01 38.00 103.00 4-Jul-02 2:10 192 624.46 568.07 72.19 9.66394.32 59.83 26.10 18.10 38.00 103.00 4-Jul-02 2:15 Brine returns at surge tank 103.9bbls (calculated rate 86b/d). 4-Ju1-02 2:15 192 623.44 568.01 72.29 9.25395.30 59.89 26.10 18.19 86.00 103.90 72.38 10.06395.00 59.90 72.34 10.06395.36 59.79 4-Ju1-02 2:20 192 623.64 568.37 26.08 18.28 86.00 103.90 2:25 192 624.46 568.62 4-Jul-02 26.02 18.37 86.00 103.90 4-Jul-02 2:30 Brine returns at surge tank 104.3bbls (calculated rate 38b/d). 4-Jul-02 2:30 192 624.66 568.80 72.36 9.66394.02 59.89 26.10 18.46 38.00 104.30 4-Jul-02 2:35 192 624.46 568.01 72.67 9.66394.32 60.00 18.55 26.10 38.00 104.30 4-Jul-02 2:40 192 624.46 568.44 9.66395.30 59.98 72.46 26.10 18.65 38.00 104.30 4-Jul-02 2:45 Brine returns at surge tank 105.2bbls (calculated rate 86b/d). 2:45 192 626.10 570.09 4-Jul-02 72.45 9.66394.38 59.96 26.08 18.74 86.00 105.20 2:50 192 624.66 568.68 72.46 10.06395.30 59.95 26.12 2:55 192 625.28 569.05 72.55 10.48394.81 59.99 26.09 3:00 BS&W = 100% brine pH = 7 ,Cl from refrac 109,000ppm. 4-Ju1-02 18.83 86.00 105.20 4-Jul-02 18.92 86.00 105.20 4-Jul-02 4-Jul-02 3:00 Brine returns at surge tank 105.8bbls (calculated rate 58b/d). 3:00 Sample No. 1-13 (0.5 ltr water) and 1-14 (4 ltr water) taken from sep. 3:00 192 624.66 568.68 72.65 9.66395.61 60.04 26.12 19.01 58.00 105. 3:05 192 624.05 568.31 72.67 9.66395.00 60.16 26.13 19.10 58.00 105. 4-Jul-02 4-Jul-02 58.00 105.80 4-Jul-02 58.00 105.80 4-Jul-02 3:10 192 624.87 568.56 72.61 10.48395.36 60.07 58.00 105.80 26.09 19.19 4-Ju1-02 3:15 Brine returns at surge tank 106.4bbls (calculated rate 58b/d). 3:15 192 624.66 568.56 3:20 192 624.87 568.68 4-Jul-02 72.69 9.66395.30 60.12 26.11 19.28 58.00 106.40 Jul-02 9.66395.30 60.21 72.82 58.00 106.40 26.12 19.37 3:25 192 625.28 568.86 72.55 10.06394.94 60.12 -Jul-02 26.12 19.46 58.00 106.40 4-Ju1-02 3:30 Brine returns at surge tank 107.4bbls (calculated rate 96b/d). 4-Jul-02 72.74 10.06395.30 60.23 3:30 192 626.71 570.27 26.16 19.55 96.00 107.40 3:35 192 625.07 569.29 3:40 192 625.07 569.05 19.64 4-Jul-02 72.71 10.06395.79 60.12 26.13 96.00 107.40 4-Jul-02 72.76 9.66395.67 60.22 26.13 19.73 96.00 107.40 4-Ju1-02 3:42 Raised orifice plate to check Barton differential cell.

4-Jul-02 3:45 Brine returns at surge tank 107.7bbls (calculated rate 29b/d). 3:45 192 622.62 566.66 72.84 9.66 2.86 60.47 3:47 Installed 3.500" orifice plate into meter run. 4-Jul-02 19.75 5.21 29.00 107.70 4-Jul-02 3:50 192 624.87 568.99 72.76 9.66396.04 60.22 4-Jul-02 21.67 19.83 29.00 107.70 3:55 192 624.66 568.74 72.99 9.25395.98 60.27 4-Jul-02 27.06 19.92 29.00 107.70 4-Ju1-02 4:00 BS&W = 100% brine pH = 7 ,Cl from refrac 110,000ppm. 4:00 Draeger showed 1.5 % CO2 by volume. Oppm H2S. 4-Jul-02 Ju1-02 4:00 Gas SG 0.586. -Jul-02 4:00 Water SG 1.088 @ 58°F. 4-Jul-02 4:00 Brine returns at surge tank 108.3bbls (calculated rate 58b/d). 4:00 192 624.87 569.17 4:05 192 625.28 569.05 4-Jul-02 72.84 9.66395.73 60.32 27.01 20.01 58.00 108.30 4-Jul-02 73.19 9.66395.73 60.51 27.08 20.11 58.00 108.30 4-Ju1-02 4:10 192 625.89 569.78 73.11 9.66396.35 60.53 27.07 20.20 58.00 108.30 4-Jul-02 4:15 Brine returns at surge tank 109.2bbls (calculated rate 86b/d). 9.66396.04 60.56 4-Jul-02 4:15 192 625.28 569.48 73.15 27.14 20.30 86.00 109.20 4-Ju1-02 4:20 192 625.28 568.99 73.03 9.66396.35 60.49 27.07 20.39 86.00 109.20 4:25 192 626.50 570.03 73.04 9.66395.73 60.53 4-Jul-02 27.09 20.48 86.00 109.20 4-Jul-02 4:30 Brine returns at surge tank 109.8bbls (calculated rate 58b/d). 4-Jul-02 4:30 192 624.87 569.29 73.27 9.66395.98 60.69 27.08 20.58 58.00 109.80 4:35 192 626.71 570.89 4:40 192 625.89 569.42 73.20 9.66395.98 60.64 73.38 9.66396.41 60.82 9.66395.98 60.64 4-Jul-02 27.06 20.67 58.00 109.80 4-Ju1-02 27.06 20.77 58.00 109.80 4-Jul-02 4:45 Brine returns at surge tank 110bbls (calculated rate 19b/d). 4-Jul-02 4:45 192 625.69 569.42 73.23 9.66396.59 60.76 27.03 20.86 19.00 110.00 4:50 192 625.69 569.66 4:55 192 626.30 570.64 4-Jul-02 73.34 10.06396.47 60.74 27.11 20.95 19.00 110.00 4-Jul-02 73.33 9.25395.67 60.77 27.09 21.05 19.00 110.00 4-Jul-02 5:00 BS&W = 100% brine pH = 7 ,Cl from refrac 110,000ppm. 5:00 Sample No. 1-15 (0.5 ltr water) and 1-16 (4 ltr water) taken from sep. 4-Jul-02 4-Jul-02 5:00 Brine returns at surge tank 110.7bbls (calculated rate 67b/d). 4-Jul-02 5:00 192 625.07 569.36 73.47 9.66396.41 60.81 27.07 21.1467.00 110.70 5:05 192 626.50 570.27 4-Jul-02 73.39 9.66396.28 60.94 27.08 21.24 67.00 110.70 4-Jul-02 5:10 192 626.71 570.77 73.33 9.25396.22 60.88 27.00 21.33 67.00 110.70 4-Ju1-02 5:15 Brine returns at surge tank 111.2bbls (calculated rate 48b/d). 73.42 9.25397.02 60.91 48.00 111.20 48.00 111.20 4-Jul-02 5:15 192 625.69 569.91 27.08 21.42 4-Jul-02 5:20 192 625.69 569.97 73.44 9.66396.96 60.87 27.08 21.52 4-Jul-02 5:25 192 626.10 570.27 73.34 9.66397.33 60.83 27.12 21.61 48.00 111.20 4-Jul-02 5:30 Brine returns at surge tank 111.9bbls (calculated rate 67b/d). 5:30 192 625.69 569.66 5:35 192 626.10 570.09 4-Jul-02 73.52 10.06397.20 60.97 27.09 67.00 111.90 21.71 ∿-Jul-02 73.70 10.48397.02 60.96 27.14 21.80 67.00 111.90 -Jul-02 5:40 192 626.91 570.40 9.66398.06 61.24 73.85 27.17 67.00 111.90 21.90 4-Jul-02 5:45 Brine returns at surge tank 112.5bbls (calculated rate 58b/d). 27.15 4-Jul-02 5:45 192 626.30 570.46 73.58 10.06397.27 61.09 21.99 58.00 112.50 5:50 192 625.48 570.15 4-Jul-02 73.54 10.48397.33 61.08 22.08 27.17 58.00 112.50 5:55 192 625.69 570.27 73.54 9.66397.39 61.05 4-Jul-02 27.16 58.00 112.50 22.18 6:00 BS&W = 100% brine pH = 7 ,Cl from refrac 110,000ppm. 4-Jul-02 4-Jul-02 6:00 Brine returns at surge tank 112.8bbls (calculated rate 29b/d). 73.46 9.25397.27 60.92 73.50 9.66397.45 60.99 73.43 9.66396.96 60.96 6:00 192 625.48 570.27 6:05 192 626.10 570.52 4-Jul-02 27.15 22.27 29.00 112.80 4-Jul-02 27.19 22.37 29.00 112.80 4-Ju1-02 6:10 192 626.10 570.15 29.00 112.80 27.17 22.46 4-Jul-02 6:15 Brine returns at surge tank 113.5bbls (calculated rate 67b/d). 6:15 192 625.89 570.40 6:20 192 627.73 571.81 4-Jul-02 73.38 9.25397.14 60.97 27.12 67.00 113.50 22.56 4-Jul-02 22.65 67.00 113.50 22.74 67.00 113.50 73.44 10.06397.02 60.90 27.20 6:25 192 626.30 570.58 4-Jul-02 73.64 10.06397.69 60.98 27.16 4-Jul-02 6:28 BJ conducted pick up weight test. Brief pressure increase at choke. 6:30 Brine returns at surge tank 114bbls (calculated rate 48b/d). 6:30 192 646.95 591.49 73.95 10.48415.85 61.23 27.51 22.84 6:35 192 632.02 578.43 73.72 10.06407.38 61.10 28.21 22.94 4-Jul-02 4-Jul-02 48.00 114.00 48.00 114.00 4-Jul-02 4-Jul-02 6:40 192 624.87 569.17 73.68 10.06393.22 61.15 48.00 114.00 27.22 23.03 4-Jul-02 6:45 Brine returns at surge tank 114.6bbls (calculated rate 58b/d). 73.58 10.06396.35 61.04 73.60 10.06398.98 61.05 58.00 114.60 58.00 114.60 58.00 114.60 58.00 114.60 4-Jul-02 6:45 192 627.73 571.99 23.13 27.10 4-Jul-02 6:50 192 627.12 571.87 27.26 23.22 4-Jul-02 6:55 192 628.75 573.03 73.01 10.48401.38 60.64 27.28 23.32 7:00 BS&W = 100% brine pH = 7 ,Cl from refrac 110,000ppm. 4-Jul-02 7:00 Brine returns at surge tank 115bbls (calculated rate 38b/d). 7:00 Sample No. 1-17 (0.5 ltr water) and 1-18 (4 ltr water) taken from sep. 7:00 192 627.32 572.24 72.85 10.48400.39 60.51 27.39 23.41 38.00 115. 4-Jul-02 4-Jul-02 4-Ju1-02 38.00 115.00 72.96 10.06399.96 60.43 73.05 10.06399.72 60.42 4-Jul-02 7:05 192 627.53 572.97 27.39 38.00 115.00 23.51 4-Jul-02 7:10 192 627.32 572.42 38.00 115.00 27.33 23.60 4-Jul-02 7:15 Brine returns at surge tank 115.5bbls (calculated rate 48b/d). 7:15 192 627.73 572.36 73.21 10.48399.35 60.49 73.27 10.06398.68 60.56 Jul-02 27.35 23.70 48.00 115.50 7:20 192 627.32 572.24 -Jul-02 27.36 23.79 48.00 115.50 4-Jul-02 7:25 192 627.73 572.73 73.14 10.48399.04 60.55 23.89 48.00 115.50 27.37 4-Jul-02 7:30 BJ CT commenced running in hole to 1365mRT for pressure/temperature log. 7:30 Brine returns at surge tank 116.1bbls (calculated rate 58b/d). 7:30 192 627.94 572.79 73.26 10.48399.29 60.63 27.42 23.98 58 4-Jul-02 4-Ju1-02 58.00 116.10 4-Jul-02 7:35 192 641.63 586.53 73.06 9.66410.51 60.59 27.49 24.08 58.00 116.10

7:40 192 633.04 578.74 73.15 10.48408.00 60.58 4-Ju1-02 28.05 24.17 58.00 116.10 4-Ju1-02 7:45 Brine returns at surge tank 116.6bbls (calculated rate 48b/d). 4-Jul-02 7:45 192 627.53 572.61 72.67 9.66399.96 60.29 27.60 24.27 48.00 116.60 7:50 192 626.71 571.50 48.00 116.60 4-Jul-02 72.89 10.48398.68 60.34 27.39 24.37 72.83 10.06398.06 60.42 4-Ju1-02 7:55 192 625.89 570.77 27.40 24.46 48.00 116.60 4-Jul-02 8:00 BS&W = 100% brine pH = 7 ,Cl from refrac 110,000ppm. 4-Jul-02 8:00 Draeger showed 1.5 % CO2 by volume, Oppm H2S. Ju1-02 8:00 Gas SG 0.582. Water SG 1.085 @ 59°F. -Jul-02 8:00 Brine returns at surge tank 117.1bbls (calculated rate 48b/d). 4-Jul-02 8:00 192 626.10 571.50 72.68 9.25399.35 60.34 27.38 24.56 48.00 117.10 4-Jul-02 8:05 192 625.28 571.38 72.88 10.06399.78 60.42 27.50 24.65 48.00 117.10 8:10 192 626.71 572.30 72.90 10.06400.33 60.45 4-Jul-02 27.51 24.75 48.00 117.10 8:15 Brine returns at surge tank 117.7bbls (calculated rate 58b/d). 4-Jul-02 8:15 192 627.53 573.16 73.17 10.48400.33 60.51 4-Jul-02 27.55 58.00 117.70 24.84 4-Jul-02 8:19 BJ coiled tubing on depth at 1365mRT. 72.98 10.06399.29 60.39 73.09 10.48397.63 60.58 4-Jul-02 8:20 192 627.12 572.73 27.48 24.94 58.00 117.70 8:25 192 626.71 571.13 4-Jul-02 27.43 25.03 58.00 117.70 4-Jul-02 8:30 Brine returns at surge tank 118bbls (calculated rate 29b/d). 4-Jul-02 8:30 192 630.18 575.18 73.25 10.06401.31 60.55 27.54 25.13 29.00 118.00 4-Jul-02 8:33 BJ coiled tubing commenced pulling out of hole to 892mRT. 8:35 192 631.21 576.41 4-Jul-02 73.42 10.48401.62 60.76 27.68 25.22 29.00 118.00 4-Jul-02 8:40 192 630.18 576.22 73.59 10.48404.75 60.91 27.63 25.32 29.00 118.00 4-Jul-02 8:45 Brine returns at surge tank 118.4bbls (calculated rate 38b/d). 73.66 10.06395.67 60.98 73.47 10.48390.21 60.99 4-Jul-02 8:45 192 622.01 567.39 27.43 38.00 118.40 25.42 38.00 118.40 38.00 118.40 4-Jul-02 8:50 192 617.10 562.30 26.98 25.51 4-Jul-02 8:55 192 611.17 554.57 73.30 10.48379.91 60.94 26.42 25.60 4-Jul-02 9:00 BS&W = 100% brine pH = 7 ,Cl from refrac 110,000ppm. 4-Jul-02 9:00 Brine returns at surge tank 119bbls (calculated rate 58b/d). 4-Jul-02 9:00 192 616.08 560.65 73.30 10.06386.23 60.98 26.34 25.69 58.00 119.00 4-Jul-02 9:05 192 618.53 563.41 73.12 10.06390.21 60.72 26.64 25.78 58.00 119.00 4-Jul-02 9:10 192 618.94 564.08 73.19 10.06391.87 60.74 25.88 58.00 119.00 26.77 4-Ju1-02 9:15 Brine returns at surge tank 119.8bbls (calculated rate 77b/d). 9:15 192 624.66 569.11 73.11 10.06393.16 60.71 4-Jul-02 26.92 25.97 77.00 119.80 4-Jul-02 9:20 BJ coiled tubing on depth at 892mRT. 4-Jul-02 9:20 192 623.44 568.50 73.21 10.48395.67 60.74 27.05 26.07 77.00 119.80 4-Jul-02 9:25 192 625.89 571.20 73.06 10.06397.63 60.71 27.10 26.16 77.00 119.80 4-Jul-02 9:30 Brine returns at surge tank 120.4bbls (calculated rate 58b/d). **\-Ju1-02** 9:30 192 629.36 574.81 72.99 10.48399.29 60.65 27.23 26.25 58.00 120.40 9:35 192 628.95 573.77 73.00 10.48401.01 60.59 58.00 120.40 -Jul-02 27.36 26.35 4-Jul-02 9:40 192 630.80 575.49 72.93 10.48401.01 60.58 27.56 26.44 58.00 120.40 4-Jul-02 9:45 Brine returns at surge tank 120.9bbls (calculated rate 48b/d). 72.92 10.48401.80 60.50 72.88 10.06401.99 60.54 4-Ju1-02 9:45 192 629.77 574.51 27.48 26.54 48.00 120.90 9:50 192 629.98 574.63 4-Jul-02 27.53 48.00 120.90 26.64 9:55 192 629.77 574.45 4-Ju1-02 72.89 10.48402.29 60.49 27.61 26.73 48.00 120.90 4-Jul-02 10:00 BS&W = 100% brine pH = 7 ,Cl from refrac 110,000ppm. 4-Jul-02 10:00 Gas SG 0.582. Water SG 1.085 @ 59°F. 4-Jul-02 10:00 Brine returns at surge tank 121.5bbls (calculated rate 58b/d). 4-Jul-02 10:00 192 629.57 574.45 27.59 73.10 10.48401.38 60.66 26.83 58.00 121.50 4-Jul-02 10:05 192 629.77 575.18 26.92 72.90 10.48402.23 60.60 27.55 58.00 121.50 4-Jul-02 10:10 192 629.77 575.06 72.87 10.48401.68 60.56 27.53 27.02 58.00 121.50 4-Jul-02 10:15 Brine returns at surge tank 121.9bbls (calculated rate 38b/d). 4-Jul-02 10:15 192 630.18 574.75 72.94 10.88402.29 60.55 27.61 27.11 38.00 121.90 4-Jul-02 10:20 192 630.80 575.49 72.88 10.88401.99 60.53 27.62 27.21 38.00 121.90 4-Jul-02 10:25 192 630.80 576.16 72.81 10.88402.42 60.51 27.56 27.31 38.00 121.90 4-Jul-02 10:30 Brine returns at surge tank 122.5bbls (calculated rate 58b/d). 4-Jul-02 10:30 192 629.77 575.06 72.84 10.88402.29 60.44 27.60 27.40 58.00 122.50 4-Jul-02 10:35 192 630.39 575.55 72.71 10.06402.11 60.37 27.60 58.00 122.50 27.50 4-Jul-02 10:40 192 631.21 576.10 72.88 11.30402.60 60.56 27.61 27.59 58.00 122.50 4-Jul-02 10:45 Brine returns at surge tank 122.9bbls (calculated rate 38b/d). 4-Jul-02 10:45 192 630.18 575.37 72.95 11.30402.48 60.54 27.65 27.69 38 38.00 122.90 4-Jul-02 10:50 192 631.00 575.61 72.82 10.88403.03 60.49 38.00 122.90 27.79 27.62 4-Jul-02 10:55 Lifted orifice plate. Closed in well at choke manifold. 4-Jul-02 10:55 0 631.62 576.10 72.76 10.88402.72 60.40 22.13 27.86 0.00 122.90 4-Jul-02 11:00 Inspected junk catcher. Observed small amounts of rock gravel. 4-Jul-02 11:00 Total Brine returns at surge tank 123.4bbls. 4-Jul-02 11:00 0 959.11 2.06 78.63 12.12 3.66 33.00 0.00 27.86 0.00 123.40 0 960.34 1.45 4-Jul-02 11:05 71.93 10.48 2.92 40.89 0.00 27.86 0.00 123.40 1.26 2.68 45.70 4-Jul-02 11:10 0 962.39 68.56 10.06 0.00 27.86 0.00 123.40 Jul-02 11:15 Jul-02 11:20 $0.00 123.40 \\ 0.00 123.40$ 0 963.82 1.08 66.23 10.06 2.92 48.83 0.00 27.86 0 964.64 3.23 50.74 1.76 64.27 8.84 0.00 27.86 4-Jul-02 11:25 0 965.45 1.76 9.25 2.92 52.00 0.00 123.40 62.67 0.00 27.86 0 965.86 4-Jul-02 11:30 1.82 61.35 8.43 3.23 52.81 0.00 27.86 0.00 123.40 2.98 53.35 3.23 53.93 4-Jul-02 11:35 0.00 123.40 0 966.07 1.45 60.23 8.84 0.00 27.86 4-Jul-02 11:40 0 966.68 1.02 59.51 8.03 0.00 27.86 0.00 123.40 4-Jul-02 11:45 0 967.49 1.02 58.87 2.80 54.33 0.00 123.40 8.43 0.00 27.86

						•			
4-Jul-02 11:50	0 967.90	1.08 58.2	9 8.43	2 92	54.64	0.00	27.86	0 00	123.40
4-Jul-02 11:55		2.00 57.1			54.90	0.00	27.86		123.40 123.40
4-Jul-02 12:00		1.02 57.4			55.07	0.00	27.86		123.40 123.40
4-Jul-02 12:05		1.14 57.2			55.38	0.00	27.86		123.40 123.40
4-Jul-02 12:10		1.39 56.9			55.63	0.00	27.86		123.40 123.40
4-Jul-02 12:15		1.33 56.7							
-4-Jul-02 12:20					55.74	0.00	27.86		123.40
		1.08 56.6			55.92	0.00	27.86		123.40
()-Jul-02 12:25		1.82 56.4			55.92	0.00	27.86		123.40
4-Jul-02 12:30		1.45 56.2			56.03	0.00	27.86		123.40
4-Jul-02 12:35		1.39 56.3			56.22	0.00	27.86	0.00	123.40
4-Jul-02 12:40) 0 970.36	1.20 56.3	1 6.39	2.92	56.44	0.00	27.86	0.00	123.40
4-Jul-02 12:45	5 0 970.56	1.39 56.2	3 6.79	3.35	56.54	0.00	27.86	0.00	123.40
4-Jul-02 12:50) 0 970.97	1.39 56.1			56.57	0.00	27.86		123.40
4-Jul-02 12:55		1.45 56.0			56.61	0.00	27.86		123.40
4-Jul-02 13:00		1.39 56.1			56.65	0.00	27.86		123.40
4-Jul-02 13:05		1.39 56.1			56.75	0.00	27.86		123.40 123.40
4-Jul-02 13:10		1.08 56.3		2.68		0.00	27.86		123.40 123.40
4-Jul-02 13:15		1.08 56.5		3.11		0.00	27.86		
4-Jul-02 13:20		1.02 56.7							123.40
4-Jul-02 13:25				3.11		0.00	27.86		123.40
4-Jul-02 13:25 4-Jul-02 13:30				3.35		0.00	27.86		123.40
	· · · · · · ·	1.76 56.9		3.35		0.00	27.86		123.40
4-Jul-02 13:35		1.51 56.9		2.98		0.00	27.86		123.40
4-Jul-02 13:40		1.45 56.9		3.29		0.00	27.86		123.40
4-Jul-02 13:45		1.82 56.9		3.35		0.00	27.86		123.40
4-Jul-02 13:50		1.82 57.0		2.92		0.00	27.86		123.40
4-Jul-02 13:55		1.51 57.0		2.98	57.20	0.00	27.86	0.00	123.40
4-Jul-02 14:00	0 973.02	1.45 57.1		2.92	57.22	0.00	27.86	0.00	123.40
4-Jul-02 14:05	0 973.02	1.45 57.1	5 5.98	3.17	57.17	0.00	27.86	0.00	123.40
4-Jul-02 14:10	0 973.22	1.76 57.1	7 5.98	2.98	57.18	0.00	27.86		123.40
4-Jul-02 14:15	0 973 43	1.51 57.1		2.98		0.00	27.86		123.40
4-Jul-02 14:20	0 973.63	1.45 57.1		2.98		0.00	27.86		123.40
4-Jul-02 14:25		1.51 57.2		2.92		0.00	27.86		123.40
4-Jul-02 14:30		1.51 57.2		2.98		0.00	27.86		123.40
4-Jul-02 14:35		1.51 57.3		3.04		0.00	27.86		123.40
4-Jul-02 14:40		1.51 57.3		3.29		0.00	27.86		123.40 123.40
4-Jul-02 14:45		1.57 57.3		3.29		0.00	27.86		
4-Jul-02 14:50		1.51 57.2	3 6.39						123.40
4-Jul-02 14:55				3.78		0.00	27.86		123.40
		1.88 57.0		3.66		0.00	27.86		123.40
-Jul-02 15:00		1.88 56.9		3.72		0.00	27.86		123.40
4-Jul-02 15:05		1.82 56.6		3.66		0.00	27.86		123.40
4-Jul-02 15:10		1.88 56.4		3.23		0.00	27.86		123.40
4-Jul-02 15:15		1.51 56.2		3.66		0.00	27.86		123.40
4-Jul-02 15:20		1.82 55.9		3.72	56.65	0.00	27.86	0.00	123.40
4-Jul-02 15:25	0 975.67	0.53 55.6	5 5.98	3.96	56.50	0.00	27.86	0.00	123.40
4-Jul-02 15:30	Well opened t	to Aft flar	e boom vi	ia 16/	64" adj d	choke.			
4-Jul-02 15:30		2.98 53.7		8.07	56.92	0.00	27.86	0.00	123.40
4-Jul-02 15:31	Increased adi	j choke to '	20/64".						
4-Jul-02 15:32	- moreabed adj								
		i choke to .	24/64".						
4-Jul-02 15:34	Increased adj								
4-Jul-02 15:34 4-Jul-02 15:35	Increased adj Increased adj	j choke to 1	28/64".						
4-Jul-02 15:35	Increased adj Increased adj Increased adj	j choke to 1 j choke to 1	28/64". 32/64".	23.47	55.41	0.00	27.86	0.00	123.40
4-Jul-02 15:35 4-Jul-02 15:35	Increased adj Increased adj Increased adj 32 973.43 2	j choke to j j choke to j 26.47 54.8	28/64". 32/64". 0 6.79 2	23.47 ! choke.	55.41 Diverted	0.00 1 flow 1	27.86 via test	0.00 sep	123.40
4-Jul-02 15:35 4-Jul-02 15:35 4-Jul-02 15:36	Increased adj Increased adj Increased adj 32 973.43 2 Diverted flow	j choke to j choke to 26.47 54.8 v via 32/64	28/64". 32/64". 0 6.79 2 " fixed o	choke.	Diverted	l flow v	via test	sep.	
4-Jul-02 15:35 4-Jul-02 15:35 4-Jul-02 15:36 4-Jul-02 15:36	Increased adj Increased adj Increased adj 32 973.43 2 Diverted flow 32 962.39 22	j choke to j choke to 26.47 54.8 v via 32/64 24.13 57.5	28/64". 32/64". 0 6.79 2 " fixed c 5 6.3921	choke. L0.34 4	Diverted 43.12	l flow v 0.00	via test 27.86	sep. 0.00	123.40
4-Jul-02 15:35 4-Jul-02 15:35 4-Jul-02 15:36 4-Jul-02 15:40 4-Jul-02 15:45	Increased adj Increased adj Increased adj 32 973.43 2 Diverted flow 32 962.39 22 32 960.14 34	j choke to j choke to 26.47 54.8 v via 32/64 24.13 57.5 46.06 59.4	28/64". 32/64". 0 6.79 2 " fixed c 5 6.3921 8 6.3933	choke. L0.34 37.35	Diverted 43.12 39.71	flow v 0.00 0.00	via test 27.86 27.86	sep. 0.00 0.00	$123.40 \\ 123.40$
4-Jul-02 15:35 4-Jul-02 15:35 4-Jul-02 15:36 4-Jul-02 15:40 4-Jul-02 15:45 4-Jul-02 15:50	Increased adj Increased adj 32 973.43 2 Diverted flow 32 962.39 22 32 960.14 34 32 959.52 37	j choke to j choke to 26.47 54.8 v via 32/64 24.13 57.5 46.06 59.4 74.76 60.4	28/64". 32/64". 0 6.79 2 " fixed c 5 6.3921 8 6.3933 2 5.9836	choke. L0.34 37.35 58.20	Diverted 43.12 39.71 36.92	l flow x 0.00 0.00 0.00	via test 27.86 27.86 27.86 27.86	sep. 0.00 0.00 0.00	123.40 123.40 123.40
4-Jul-02 15:35 4-Jul-02 15:35 4-Jul-02 15:36 4-Jul-02 15:40 4-Jul-02 15:45 4-Jul-02 15:50 4-Jul-02 15:50	Increased adj Increased adj 32 973.43 2 Diverted flow 32 962.39 22 32 960.14 34 32 959.52 37 32 960.14 36	j choke to j choke to 26.47 54.8 v via 32/64 24.13 57.5 46.06 59.4 74.76 60.4 56.36 60.8	28/64". 32/64". 0 6.79 2 " fixed c 5 6.3921 8 6.3933 2 5.9836 5 5.9836	choke. 10.34 37.35 58.20 50.41	Diverted 43.12 39.71 36.92	flow v 0.00 0.00	via test 27.86 27.86	sep. 0.00 0.00 0.00	$123.40 \\ 123.40$
4-Jul-02 15:35 4-Jul-02 15:35 4-Jul-02 15:36 4-Jul-02 15:40 4-Jul-02 15:45 4-Jul-02 15:50 4-Jul-02 15:55 4-Jul-02 15:55 4-Jul-02 16:00	Increased adj Increased adj 32 973.43 2 Diverted flow 32 962.39 22 32 960.14 34 32 959.52 37 32 960.14 36 Diverted flow	j choke to j choke to 26.47 54.8 v via 32/64 24.13 57.5 46.06 59.4 74.76 60.4 56.36 60.8 v via 36/64	28/64". 32/64". 0 6.79 2 5 6.3921 8 6.3933 2 5.9836 5 5.9836 8 adj cho	choke. 10.34 37.35 58.20 50.41 50ke.	Diverted 43.12 39.71 36.92 32.62	flow x 0.00 0.00 0.00 0.00 0.00	via test 27.86 27.86 27.86 27.86 27.86	sep. 0.00 0.00 0.00 0.00	123.40 123.40 123.40 123.40
4-Jul-02 15:35 4-Jul-02 15:35 4-Jul-02 15:36 4-Jul-02 15:40 4-Jul-02 15:45 4-Jul-02 15:50 4-Jul-02 15:55 4-Jul-02 15:55 4-Jul-02 16:00 4-Jul-02 16:00	Increased adj Increased adj 32 973.43 2 Diverted flow 32 962.39 22 32 960.14 34 32 959.52 37 32 960.14 36 Diverted flow 36 959.11 26	j choke to j choke to 26.47 54.8 v via 32/64 24.13 57.5 46.06 59.4 74.76 60.4 56.36 60.8 v via 36/64 55.04 61.1	28/64". 32/64". 0 6.79 2 1 fixed o 5 6.3921 8 6.3933 2 5.9836 5 5.9836 5 3.9836 1 adj cho 8 6.3925	choke. 10.34 37.35 58.20 50.41 50.41 50ke. 53.39	Diverted 43.12 39.71 36.92 32.62 31.26	i flow x 0.00 0.00 0.00 0.00 0.00	via test 27.86 27.86 27.86 27.86 27.86 27.86	sep. 0.00 0.00 0.00 0.00	123.40 123.40 123.40 123.40 123.40
4-Jul-02 15:35 4-Jul-02 15:35 4-Jul-02 15:36 4-Jul-02 15:40 4-Jul-02 15:45 4-Jul-02 15:50 4-Jul-02 15:55 4-Jul-02 15:55 4-Jul-02 16:00 4-Jul-02 16:01	Increased adj Increased adj 32 973.43 2 Diverted flow 32 962.39 22 32 960.14 34 32 959.52 37 32 960.14 36 Diverted flow 36 959.11 26 Increased adj	j choke to j choke to 26.47 54.8 v via 32/64 24.13 57.5 46.06 59.4 74.76 60.4 56.36 60.8 v via 36/64 55.04 61.1 j choke to	28/64". 32/64". 5 6.79 2 5 6.3921 8 6.3933 2 5.9836 5 5.9836 5 adj cho 8 6.3925 40/64". 0	choke. 10.34 37.35 58.20 50.41 50.41 50ke. 53.39	Diverted 43.12 39.71 36.92 32.62 31.26	i flow x 0.00 0.00 0.00 0.00 0.00	via test 27.86 27.86 27.86 27.86 27.86 27.86	sep. 0.00 0.00 0.00 0.00	123.40 123.40 123.40 123.40 123.40
4-Jul-02 15:35 4-Jul-02 15:35 4-Jul-02 15:36 4-Jul-02 15:40 4-Jul-02 15:45 4-Jul-02 15:50 4-Jul-02 15:55 4-Jul-02 16:00 4-Jul-02 16:00 4-Jul-02 16:01 4-Jul-02 16:03	Increased adj Increased adj Increased adj 32 973.43 2 Diverted flow 32 962.39 22 32 960.14 34 32 959.52 37 32 960.14 36 Diverted flow 36 959.11 26 Increased adj Increased adj	j choke to j choke to 26.47 54.8 v via 32/64 24.13 57.5 46.06 59.4 74.76 60.4 56.36 60.8 v via 36/64 55.04 61.1 j choke to j choke to	28/64". 32/64". 5 6.79 2 5 6.3921 8 6.3933 2 5.9836 5 5.9836 8 adj cho 8 6.3925 40/64".	choke. 10.34 37.35 58.20 50.41 50.41 53.39 Ceased	Diverted 43.12 39.71 36.92 32.62 31.26 methanol	1 flow x 0.00 0.00 0.00 0.00 0.00 0.00 . inject	ria test 27.86 27.86 27.86 27.86 27.86 27.86 27.86 cion u/s	sep. 0.00 0.00 0.00 0.00 0.00 of ch	123.40 123.40 123.40 123.40 123.40 123.40 noke.
4-Jul-02 15:35 4-Jul-02 15:35 4-Jul-02 15:36 4-Jul-02 15:40 4-Jul-02 15:45 4-Jul-02 15:50 4-Jul-02 15:55 4-Jul-02 16:00 4-Jul-02 16:00 4-Jul-02 16:03 4-Jul-02 16:03 4-Jul-02 16:05	Increased adj Increased adj 32 973.43 2 Diverted flow 32 962.39 22 32 960.14 34 32 959.52 37 32 960.14 36 Diverted flow 36 959.11 26 Increased adj Increased adj 44 945.21 28	j choke to j choke to 26.47 54.8 v via 32/64 24.13 57.5 46.06 59.4 74.76 60.4 56.36 60.8 v via 36/64 55.04 61.1 j choke to choke to 37.67 62.04	28/64". 32/64". 5 6.79 2 5 6.3921 8 6.3933 2 5.9836 5 5.9836 9 adj cho 8 6.3925 40/64". 4 6.3925 40/64".	choke. 10.34 37.35 58.20 50.41 50.41 50.41 50.41 50.41 50.41 50.41 50.41 50.41 50.41 50.41 50.41 50.41 50.41 50.39 5	Diverted 43.12 39.71 36.92 32.62 31.26 methanol	i flow x 0.00 0.00 0.00 0.00 0.00	via test 27.86 27.86 27.86 27.86 27.86 27.86	sep. 0.00 0.00 0.00 0.00 0.00 of ch	123.40 123.40 123.40 123.40 123.40
4-Jul-02 15:35 4-Jul-02 15:35 4-Jul-02 15:36 4-Jul-02 15:40 4-Jul-02 15:45 4-Jul-02 15:50 4-Jul-02 15:55 4-Jul-02 16:00 4-Jul-02 16:00 4-Jul-02 16:01 4-Jul-02 16:03 4-Jul-02 16:05 4-Jul-02 16:07	Increased adj Increased adj 32 973.43 2 Diverted flow 32 962.39 22 32 960.14 34 32 959.52 37 32 960.14 36 Diverted flow 36 959.11 26 Increased adj Increased adj 44 945.21 28 Diverted flow	j choke to j choke to 26.47 54.8 v via 32/64 24.13 57.5 46.06 59.4 74.76 60.4 56.36 60.8 v via 36/64 55.04 61.1 j choke to j choke to 37.67 62.0 v via 40/64	28/64". 32/64". 5 6.79 2 5 6.3921 8 6.3933 2 5.9836 5 5.9836 8 adj cho 3 6.3925 40/64". 4 6.3925 4 fixed o	choke. 10.34 37.35 58.20 50.41 50.41 58.39 Ceased 58.85 50.64 58.85 58.85 58.85	Diverted 43.12 39.71 36.92 32.62 31.26 methano] 31.70	1 flow v 0.00 0.00 0.00 0.00 0.00 . inject 0.00	via test 27.86 27.86 27.86 27.86 27.86 27.86 27.86 27.86 27.86	sep. 0.00 0.00 0.00 0.00 0.00 of ch 0.00	123.40 123.40 123.40 123.40 123.40 123.40 toke. 123.40
$\begin{array}{c} 4-Jul-02 & 15:35\\ 4-Jul-02 & 15:35\\ 4-Jul-02 & 15:36\\ 4-Jul-02 & 15:40\\ 4-Jul-02 & 15:40\\ 4-Jul-02 & 15:50\\ 4-Jul-02 & 15:55\\ 4-Jul-02 & 16:00\\ 4-Jul-02 & 16:00\\ 4-Jul-02 & 16:00\\ 4-Jul-02 & 16:03\\ 4-Jul-02 & 16:03\\ 4-Jul-02 & 16:05\\ 4-Jul-02 & 16:07\\ 4-Jul-02 & 16:07\\ 4-Jul-02 & 16:10\end{array}$	Increased adj Increased adj 32 973.43 2 Diverted flow 32 962.39 22 32 960.14 34 32 959.52 37 32 960.14 36 Diverted flow 36 959.11 26 Increased adj Increased adj 44 945.21 28 Diverted flow 40 948.28 37	j choke to j choke to 26.47 54.8 v via 32/64 24.13 57.5 46.06 59.4 74.76 60.4 56.36 60.8 v via 36/64 55.04 61.1 j choke to 57.67 62.0 v via 40/64 78.25 62.9	28/64". 32/64". 5 6.79 2 5 6.3921 8 6.3933 2 5.9836 5 5.9836 8 adj cho 3 6.3925 40/64". 4 6.3925 1 fixed o 7 9.2535	choke. 10.34 37.35 58.20 50.41 5	Diverted 43.12 39.71 36.92 32.62 31.26 methano] 31.70 35.00	<pre>1 flow \ 0.00 0.00 0.00 0.00 0.00 0.00 0.00 0.</pre>	via test 27.86 27.86 27.86 27.86 27.86 27.86 27.86 27.86 27.86 27.86	sep. 0.00 0.00 0.00 0.00 of ch 0.00 0.00	123.40 123.40 123.40 123.40 123.40 123.40 toke. 123.40 123.40
$\begin{array}{c} 4-Jul-02 & 15:35\\ 4-Jul-02 & 15:35\\ 4-Jul-02 & 15:36\\ 4-Jul-02 & 15:40\\ 4-Jul-02 & 15:40\\ 4-Jul-02 & 15:50\\ 4-Jul-02 & 15:55\\ 4-Jul-02 & 16:00\\ 4-Jul-02 & 16:00\\ 4-Jul-02 & 16:00\\ 4-Jul-02 & 16:03\\ 4-Jul-02 & 16:03\\ 4-Jul-02 & 16:05\\ 4-Jul-02 & 16:07\\ 4-Jul-02 & 16:10\\ 4-Jul-02 & 16:15\\ \end{array}$	Increased adj Increased adj 32 973.43 2 Diverted flow 32 962.39 22 32 960.14 34 32 959.52 37 32 960.14 36 Diverted flow 36 959.11 26 Increased adj Increased adj 44 945.21 28 Diverted flow 40 948.28 37 40 943.78 37	j choke to j choke to 26.47 54.8 v via 32/64 24.13 57.5 46.06 59.4 74.76 60.4 56.36 60.8 v via 36/64 55.04 61.1 j choke to 57.67 62.0 v via 40/64 78.25 62.9 78.19 64.02	28/64". 32/64". 32/64". 5 6.3921 6 3933 2 5.9836 5 3933 2 5.9836 3 6.3925 40/64". 4 6.3925 40/64". 4 6.3925 5 fixed c 7 9.2535 2 7.2135	choke. 10.34 37.35 58.20 50.41 5	Diverted 43.12 39.71 36.92 32.62 31.26 methanol 31.70 35.00 34.73	<pre>4 flow v 0.00 0.00 0.00 0.00 0.00 . inject 0.00 0.00 0.00</pre>	ria test 27.86 27.86 27.86 27.86 27.86 27.86 27.86 27.86 27.86 27.86 27.86	sep. 0.00 0.00 0.00 0.00 of ch 0.00 0.00 0.00	123.40 123.40 123.40 123.40 123.40 123.40 123.40 123.40 123.40 123.40
$\begin{array}{c} 4-Jul-02 & 15:35\\ 4-Jul-02 & 15:35\\ 4-Jul-02 & 15:36\\ 4-Jul-02 & 15:40\\ 4-Jul-02 & 15:40\\ 4-Jul-02 & 15:50\\ 4-Jul-02 & 15:50\\ 4-Jul-02 & 16:00\\ 4-Jul-02 & 16:00\\ 4-Jul-02 & 16:00\\ 4-Jul-02 & 16:03\\ 4-Jul-02 & 16:03\\ 4-Jul-02 & 16:05\\ 4-Jul-02 & 16:07\\ 4-Jul-02 & 16:10\\ 4-Jul-02 & 16:15\\ 4-Jul-02 & 16:20\\ \end{array}$	Increased adj Increased adj 32 973.43 2 Diverted flow 32 962.39 22 32 960.14 34 32 959.52 37 32 960.14 36 Diverted flow 36 959.11 26 Increased adj Increased adj 44 945.21 28 Diverted flow 40 948.28 37 40 943.78 37 40 943.37 38	j choke to j choke to 26.47 54.8 v via 32/64 24.13 57.5 46.06 59.4 74.76 60.4 56.36 60.8 v via 36/64 55.04 61.1 j choke to 57.67 62.0 v via 40/64 78.25 62.9 8.19 64.0 34.08 64.4	28/64". 32/64". 32/64". 56.792 56.3921 36.3933 25.9836 5.9836 36.3925 40/64". 44/64". 46.3925 51.9836 5.9	choke. 10.34 37.35 58.20 50.41 5	Diverted 43.12 39.71 36.92 32.62 31.26 methanol 31.70 35.00 34.73 35.15	<pre>4 flow v 0.00 0.00 0.00 0.00 0.00 . inject 0.00 0.00 0.00 6.17</pre>	via test 27.86 27.86 27.86 27.86 27.86 27.86 27.86 27.86 27.86 27.86 27.86 27.86 27.86	sep. 0.00 0.00 0.00 0.00 of ch 0.00 0.00 0.00 0.00 0.00	123.40 123.40 123.40 123.40 123.40 noke. 123.40 123.40 123.40 123.40 123.40
$\begin{array}{c} 4-Jul-02 & 15:35\\ 4-Jul-02 & 15:35\\ 4-Jul-02 & 15:36\\ 4-Jul-02 & 15:40\\ 4-Jul-02 & 15:40\\ 4-Jul-02 & 15:50\\ 4-Jul-02 & 15:50\\ 4-Jul-02 & 16:00\\ 4-Jul-02 & 16:00\\ 4-Jul-02 & 16:00\\ 4-Jul-02 & 16:03\\ 4-Jul-02 & 16:03\\ 4-Jul-02 & 16:05\\ 4-Jul-02 & 16:05\\ 4-Jul-02 & 16:10\\ 4-Jul-02 & 16:10\\ 4-Jul-02 & 16:10\\ 4-Jul-02 & 16:10\\ 4-Jul-02 & 16:15\\ 4-Jul-02 & 16:20\\ 4-Jul-02 & 16:20\\ 4-Jul-02 & 16:25\\ \end{array}$	Increased adj Increased adj Increased adj 32 973.43 2 Diverted flow 32 962.39 22 32 960.14 34 32 959.52 37 32 960.14 36 Diverted flow 36 959.11 26 Increased adj Increased adj 44 945.21 28 Diverted flow 40 948.28 37 40 943.78 37 40 943.37 38 40 942.96 38	j choke to j choke to 26.47 54.8 v via 32/64 24.13 57.5 46.06 59.4 74.76 60.4 56.36 60.8 v via 36/64 55.04 61.1 j choke to 37.67 62.04 via 40/64 78.25 62.9 78.19 64.02 34.08 64.42 34.63 64.82	28/64". 32/64". 32/64". 5 6.3921 6 .3933 2 5.9836 5 5.9836 1 adj cho 3 6.3925 40/64". 4 6.3925 40/64". 4 6.3925 5 fixed of 7 9.2535 2 7.2135 2 7.6136 3 7.6156 3 7.6156 3 7.6156	choke. 10.34 37.35 58.20 50.41 5	Diverted 43.12 39.71 36.92 32.62 31.26 methanol 31.70 35.00 34.73 35.15 35.50	<pre>4 flow v 0.00 0.00 0.00 0.00 0.00 0.00 0.00 0.</pre>	ria test 27.86 27.86 27.86 27.86 27.86 27.86 27.86 27.86 27.86 27.86 27.86	sep. 0.00 0.00 0.00 0.00 of ch 0.00 0.00 0.00 0.00 0.00	123.40 123.40 123.40 123.40 123.40 123.40 123.40 123.40 123.40 123.40
$\begin{array}{c} 4-Jul-02 & 15:35\\ 4-Jul-02 & 15:35\\ 4-Jul-02 & 15:36\\ 4-Jul-02 & 15:40\\ 4-Jul-02 & 15:40\\ 4-Jul-02 & 15:50\\ 4-Jul-02 & 15:50\\ 4-Jul-02 & 16:00\\ 4-Jul-02 & 16:00\\ 4-Jul-02 & 16:00\\ 4-Jul-02 & 16:03\\ 4-Jul-02 & 16:03\\ 4-Jul-02 & 16:05\\ 4-Jul-02 & 16:10\\ 4-Jul-02 & 16:10\\ 4-Jul-02 & 16:10\\ 4-Jul-02 & 16:10\\ 4-Jul-02 & 16:25\\ 4-Jul-02 & 16:20\\ 4-Jul-02 & 16:25\\ 4-Jul-02 & 16:26\\ 4-Jul$	Increased adj Increased adj 32 973.43 2 Diverted flow 32 962.39 22 32 960.14 34 32 959.52 37 32 960.14 36 Diverted flow 36 959.11 26 Increased adj 1ncreased adj 44 945.21 28 Diverted flow 40 948.28 37 40 943.78 37 40 943.37 38 40 942.96 38 40 943.17 38	j choke to j choke to 26.47 54.8 v via 32/64 24.13 57.5 46.06 59.4 74.76 60.4 56.36 60.8 v via 36/64 55.04 61.1 j choke to 37.67 62.04 via 40/64 78.25 62.9 78.19 64.02 84.08 64.42 34.63 64.82 55.04	28/64". 32/64". 32/64". 5 6.3921 6 .3933 2 5.9836 5 5.9836 3 6.3925 40/64". 4 6.3925 40/64". 4 6.3925 5 fixed c 7 9.2535 2 7.2135 2 7.6136 3 7.6136	choke. 10.34 37.35 58.20 50.41 5	Diverted 43.12 39.71 36.92 32.62 31.26 methanol 31.70 35.00 34.73 35.15 35.50	<pre>4 flow v 0.00 0.00 0.00 0.00 0.00 . inject 0.00 0.00 0.00 6.17</pre>	via test 27.86 27.86 27.86 27.86 27.86 27.86 27.86 27.86 27.86 27.86 27.86 27.86 27.86	sep. 0.00 0.00 0.00 0.00 of ch 0.00 0.00 0.00 0.00 0.00 0.00 0.00	123.40 123.40 123.40 123.40 123.40 noke. 123.40 123.40 123.40 123.40 123.40 123.40 123.40 123.40
$\begin{array}{c} 4-Jul-02 & 15:35\\ 4-Jul-02 & 15:35\\ 4-Jul-02 & 15:36\\ 4-Jul-02 & 15:40\\ 4-Jul-02 & 15:40\\ 4-Jul-02 & 15:50\\ 4-Jul-02 & 15:50\\ 4-Jul-02 & 16:00\\ 4-Jul-02 & 16:00\\ 4-Jul-02 & 16:00\\ 4-Jul-02 & 16:03\\ 4-Jul-02 & 16:05\\ 4-Jul-02 & 16:05\\ 4-Jul-02 & 16:10\\ 4-Jul-02 & 16:20\\ 4-Jul-02 & 16:20\\ 4-Jul-02 & 16:25\\ 4-Jul-02 & 16:30\\ 4-Jul-02 & 16:30\\ 4-Jul-02 & 16:30\\ 4-Jul-02 & 16:35\\ \end{array}$	Increased adj Increased adj 32 973.43 2 Diverted flow 32 962.39 22 32 960.14 34 32 959.52 37 32 960.14 36 Diverted flow 36 959.11 26 Increased adj 1ncreased adj 44 945.21 28 Diverted flow 40 948.28 37 40 943.78 37 40 943.77 38 40 942.96 38 40 942.55 38	j choke to j choke to 26.47 54.8 v via 32/64 24.13 57.5 46.06 59.4 74.76 60.4 56.36 60.8 v via 36/64 55.04 61.1 j choke to 7.67 62.04 via 40/64 78.25 62.9 78.19 64.02 8.19 64.02 8.10 64.82 8.10 65.03 8.10	28/64". 32/64". 32/64". 5 6.3921 6 .3933 2 5.9836 5 5.9836 3 6.3925 40/64". 4 6.3925 40/64". 4 6.3925 5 7.2135 2 7.6136 3	choke. 10.34 37.35 58.20 50.41 5	Diverted 43.12 39.71 36.92 32.62 31.26 methanol 31.70 35.00 34.73 35.15 35.50 35.86	<pre>4 flow v 0.00 0.00 0.00 0.00 0.00 0.00 0.00 0.</pre>	ria test 27.86 27.86 27.86 27.86 27.86 27.86 27.86 27.86 27.86 27.86 27.86 27.86 27.88 27.88 27.88	sep. 0.00 0.00 0.00 0.00 of ch 0.00 0.00 0.00 0.00 0.00 0.00 0.00	123.40 123.40 123.40 123.40 123.40 noke. 123.40 123.40 123.40 123.40 123.40 123.40 123.40
$\begin{array}{c} 4-Jul-02 & 15:35\\ 4-Jul-02 & 15:35\\ 4-Jul-02 & 15:36\\ 4-Jul-02 & 15:40\\ 4-Jul-02 & 15:40\\ 4-Jul-02 & 15:50\\ 4-Jul-02 & 15:50\\ 4-Jul-02 & 16:00\\ 4-Jul-02 & 16:00\\ 4-Jul-02 & 16:01\\ 4-Jul-02 & 16:03\\ 4-Jul-02 & 16:03\\ 4-Jul-02 & 16:03\\ 4-Jul-02 & 16:15\\ 4-Jul-02 & 16:10\\ 4-Jul-02 & 16:20\\ 4-Jul-02 & 16:20\\ 4-Jul-02 & 16:30\\ 4-Jul-02 & 16:30\\ 4-Jul-02 & 16:35\\ 4-Jul-02 & 16:40\\ \end{array}$	Increased adj Increased adj 32 973.43 2 Diverted flow 32 962.39 22 32 960.14 34 32 959.52 37 32 960.14 34 32 959.52 37 32 960.14 36 Diverted flow 36 959.11 26 Increased adj 14 945.21 28 Diverted flow 40 948.28 37 40 943.78 37 40 943.37 38 40 942.96 38 40 942.55 38 40 942.76 38	j choke to j choke to 26.47 54.8 v via 32/64 24.13 57.5 16.06 59.4 74.76 60.4 56.36 60.8 v via 36/64 55.04 61.1 j choke to via 40/64 78.25 62.9 78.19 64.0 34.08 64.42 34.63 64.8 34.88 65.0 34.94 65.6	28/64". 32/64". 32/64". 5 6.3921 6 .3933 2 5.9836 5 5.9836 3 6.3925 40/64". 4 6.3925 40/64". 4 6.3925 5 7.2135 2 7.6136 3	choke. 10.34 37.35 58.20 50.41 5	Diverted 43.12 39.71 36.92 32.62 31.26 methanol 31.70 35.00 34.73 35.15 35.50 35.50 35.86 36.04	<pre>4 flow v 0.00 0.00 0.00 0.00 0.00 0.00 0.00 0.</pre>	ria test 27.86 27.86 27.86 27.86 27.86 27.86 27.86 27.86 27.86 27.86 27.86 27.86 27.88 27.88 27.92 27.95	sep. 0.00 0.00 0.00 0.00 of ch 0.00 0.00 0.00 0.00 0.00 0.00 0.00 0.	123.40 123.40 123.40 123.40 123.40 noke. 123.40 123.40 123.40 123.40 123.40 123.40 123.40 123.40
$\begin{array}{c} 4-Jul-02 & 15:35\\ 4-Jul-02 & 15:35\\ 4-Jul-02 & 15:36\\ 4-Jul-02 & 15:40\\ 4-Jul-02 & 15:40\\ 4-Jul-02 & 15:50\\ 4-Jul-02 & 15:50\\ 4-Jul-02 & 16:00\\ 4-Jul-02 & 16:00\\ 4-Jul-02 & 16:00\\ 4-Jul-02 & 16:03\\ 4-Jul-02 & 16:05\\ 4-Jul-02 & 16:05\\ 4-Jul-02 & 16:10\\ 4-Jul-02 & 16:20\\ 4-Jul-02 & 16:20\\ 4-Jul-02 & 16:25\\ 4-Jul-02 & 16:30\\ 4-Jul-02 & 16:30\\ 4-Jul-02 & 16:30\\ 4-Jul-02 & 16:35\\ \end{array}$	Increased adj Increased adj 32 973.43 2 Diverted flow 32 962.39 22 32 960.14 34 32 959.52 37 32 960.14 34 32 959.52 37 32 960.14 36 Diverted flow 36 959.11 26 Increased adj 14 945.21 28 Diverted flow 40 948.28 37 40 943.78 37 40 943.37 38 40 942.96 38 40 942.55 38 40 942.76 38	j choke to j choke to 26.47 54.8 v via 32/64 24.13 57.5 16.06 59.4 74.76 60.4 56.36 60.8 v via 36/64 55.04 61.1 j choke to via 40/64 78.25 62.9 78.19 64.0 34.08 64.42 34.63 64.8 34.88 65.0 34.94 65.6	28/64". 32/64". 32/64". 5 6.3921 6 .3933 2 5.9836 5 3.9836 3 6.3925 40/64". 4 6.3925 40/64". 4 6.3925 40/64". 4 6.3925 5 7.2135 2 7.6136 3 7.6136 8.0336 1 8.0336	choke. 10.34 37.35 58.20 50.41 5	Diverted 43.12 39.71 36.92 32.62 31.26 methanol 31.70 35.00 34.73 35.15 35.50 35.86 36.04 36.31	<pre>4 flow v 0.00 0.00 0.00 0.00 0.00 0.00 0.00 0.</pre>	ria test 27.86 27.86 27.86 27.86 27.86 27.86 27.86 27.86 27.86 27.86 27.86 27.86 27.88 27.88 27.92 27.95 27.98	sep. 0.00 0.00 0.00 0.00 of ch 0.00 0.00 0.00 0.00 0.00 0.00 0.00 0.	123.40 123.40 123.40 123.40 123.40 123.40 123.40 123.40 123.40 123.40 123.40 123.40 123.40 123.40 123.40 123.40
$\begin{array}{c} 4-Jul-02 & 15:35\\ 4-Jul-02 & 15:35\\ 4-Jul-02 & 15:36\\ 4-Jul-02 & 15:40\\ 4-Jul-02 & 15:40\\ 4-Jul-02 & 15:50\\ 4-Jul-02 & 15:50\\ 4-Jul-02 & 16:00\\ 4-Jul-02 & 16:00\\ 4-Jul-02 & 16:01\\ 4-Jul-02 & 16:03\\ 4-Jul-02 & 16:03\\ 4-Jul-02 & 16:03\\ 4-Jul-02 & 16:10\\ 4-Jul-02 & 16:10\\ 4-Jul-02 & 16:10\\ 4-Jul-02 & 16:20\\ 4-Jul-02 & 16:20\\ 4-Jul-02 & 16:30\\ 4-Jul-02 & 16:30\\ 4-Jul-02 & 16:35\\ 4-Jul-02 & 16:40\\ \end{array}$	Increased adj Increased adj 32 973.43 2 Diverted flow 32 962.39 22 32 960.14 34 32 959.52 37 32 960.14 34 32 959.52 37 32 960.14 36 Diverted flow 36 959.11 26 Increased adj 1ncreased adj 44 945.21 28 Diverted flow 40 948.28 37 40 943.37 38 40 943.37 38 40 942.96 38 40 942.55 38 40 942.55 38	j choke to j choke to 26.47 54.8 v via 32/64 24.13 57.5 16.06 59.4 74.76 60.4 56.36 60.8 v via 36/64 55.04 61.1 j choke to 7.67 62.0 via 40/64 78.25 62.9 78.19 64.0 34.08 64.42 34.63 64.82 34.88 65.08 34.75 65.38 34.94 65.65 34.45 65.76 34.45 6	28/64". 32/64". 32/64". 5 6.3921 8 6.3933 2 5.9836 5 3.9836 9 adj cho 3 6.3925 40/64". 4 6.3925 40/64". 4 6.3925 2 7.6136 2 7.6136 3 7.6136 3 7.6136 4 8.0336 5 8.0336	choke. 10.34 37.35 58.20 50.41 5	Diverted 43.12 39.71 36.92 32.62 31.26 methanol 31.70 35.00 34.73 35.15 35.50 35.50 35.86 36.04 36.31 36.58	<pre>4 flow x 0.00 0.00 0.00 0.00 0.00 0.00 0.00 0.</pre>	ria test 27.86 27.86 27.86 27.86 27.86 27.86 27.86 27.86 27.86 27.86 27.86 27.86 27.86 27.86 27.86 27.86 27.92 27.95 27.95 27.95 27.98 28.02 28.05	sep. 0.00 0.00 0.00 0.00 of ch 0.00 0.00 0.00 0.00 0.00 0.00 0.00 0.	123.40 123.40 123.40 123.40 123.40 noke. 123.40 123.40 123.40 123.40 123.40 123.40 123.40 123.40 123.40 123.40 123.40 123.40
$\begin{array}{c} 4-Jul-02 & 15:35\\ 4-Jul-02 & 15:35\\ 4-Jul-02 & 15:36\\ 4-Jul-02 & 15:40\\ 4-Jul-02 & 15:40\\ 4-Jul-02 & 15:50\\ 4-Jul-02 & 15:50\\ 4-Jul-02 & 16:00\\ 4-Jul-02 & 16:00\\ 4-Jul-02 & 16:00\\ 4-Jul-02 & 16:03\\ 4-Jul-02 & 16:03\\ 4-Jul-02 & 16:05\\ 4-Jul-02 & 16:05\\ 4-Jul-02 & 16:55\\ 4-Jul-02 & 16:25\\ 4-Jul-02 & 16:30\\ 4-Jul-02 & 16:35\\ 4-Jul-02 & 16:35\\ 4-Jul-02 & 16:35\\ 4-Jul-02 & 16:40\\ -Jul-02 & 16:45\\ \end{array}$	Increased adj Increased adj 32 973.43 2 Diverted flow 32 962.39 22 32 960.14 34 32 959.52 37 32 960.14 34 32 959.52 37 32 960.14 36 Diverted flow 36 959.11 26 Increased adj 44 945.21 28 Diverted flow 40 948.28 37 40 943.78 37 40 943.78 37 40 943.17 38 40 942.96 38 40 942.55 38 40 942.55 38 40 942.55 38	j choke to j choke to 26.47 54.8 v via 32/64 24.13 57.5 16.06 59.4 74.76 60.4 56.36 60.8 v via 36/64 55.04 61.1 j choke to v via 40/64 78.25 62.9 78.19 64.02 34.08 64.42 34.88 65.08 34.75 65.38 34.94 65.65 34.33 65.88 34.33 65.88 35.85 36.35 85 36.35 85	28/64". 32/64". 32/64". 5 6.3921 5 6.3923 2 5.9836 5 3.9836 5 3.9836 5 3.9836 5 3.9836 6 3.3925 40/64". 4 6.3925 7 .6136 2 7.6136 3 7.6136 3 7.6136 3 7.6136 3 8.0336 8 8.0336 3 8.0356 3 8.0356 3 8.0356 3	choke. 10.34 37.35 58.20 50.41 5	Diverted 43.12 39.71 36.92 32.62 31.26 methanol 31.70 35.00 34.73 35.15 35.50 35.86 36.04 36.31 36.58 36.66	<pre>4 flow x 0.00 0.00 0.00 0.00 0.00 0.00 0.00 0.</pre>	ria test 27.86 27.86 27.86 27.86 27.86 27.86 27.86 27.86 27.86 27.86 27.86 27.86 27.86 27.86 27.86 27.86 27.92 27.95 27.95 27.95 27.95 28.02 28.05 28.08	sep. 0.00 0.00 0.00 0.00 of ch 0.00 0.00 0.00 0.00 0.00 0.00 0.00 0.	123.40 123.40 123.40 123.40 123.40 123.40 123.40 123.40 123.40 123.40 123.40 123.40 123.40 123.40 123.40 123.40 123.40 123.40 123.40
$\begin{array}{c} 4-Jul-02 & 15:35\\ 4-Jul-02 & 15:35\\ 4-Jul-02 & 15:36\\ 4-Jul-02 & 15:40\\ 4-Jul-02 & 15:40\\ 4-Jul-02 & 15:50\\ 4-Jul-02 & 15:50\\ 4-Jul-02 & 16:00\\ 4-Jul-02 & 16:00\\ 4-Jul-02 & 16:01\\ 4-Jul-02 & 16:03\\ 4-Jul-02 & 16:03\\ 4-Jul-02 & 16:03\\ 4-Jul-02 & 16:50\\ 4-Jul-02 & 16:50\\ 4-Jul-02 & 16:35\\ 4-Jul-02 & 16:35\\ 4-Jul-02 & 16:35\\ 4-Jul-02 & 16:45\\ 4-Jul-02 & 16:55\\ 4-Jul$	Increased adj Increased adj 32 973.43 2 Diverted flow 32 962.39 22 32 960.14 34 32 959.52 37 32 960.14 36 Diverted flow 36 959.11 26 Increased adj 14 945.21 28 Diverted flow 40 948.28 37 40 943.78 37 40 943.78 37 40 943.77 38 40 942.96 38 40 942.96 38 40 942.55 38 40 942.55 38 40 942.55 38 40 942.14 38	j choke to j choke to 26.47 54.8 v via 32/64 24.13 57.5 16.06 59.4 74.76 60.4 56.36 60.8 v via 36/64 55.04 61.1 j choke to v via 40/64 78.25 62.9 78.19 64.02 24.08 64.42 24.63 64.82 24.63 65.08 24.75 65.38 24.45 65.76 24.33 65.88 24.75 66.05 24.75 66.05 25.76	28/64". 32/64". 32/64". 5 6.3921 5 6.3933 2 5.9836 5 5.9836 7 adj cho 3 6.3925 40/64". 4 6.3925 40/64". 4 6.3925 2 7.6136 2 7.6136 3 7.6136	choke. 10.34 37.35 58.20 50.41 5	Diverted 43.12 39.71 36.92 32.62 31.26 methanol 31.70 35.00 34.73 35.15 35.50 35.86 36.04 36.31 36.58 36.66 36.79	<pre>4 flow x 0.00 0.00 0.00 0.00 0.00 0.00 0.00 0.</pre>	ria test 27.86 27.86 27.86 27.86 27.86 27.86 27.86 27.86 27.86 27.86 27.86 27.86 27.86 27.86 27.86 27.86 27.92 27.95 27.95 27.95 27.98 28.02 28.05	sep. 0.00 0.00 0.00 0.00 of ch 0.00 0.00 0.00 0.00 0.00 0.00 0.00 0.	123.40 123.40 123.40 123.40 123.40 noke. 123.40 123.40 123.40 123.40 123.40 123.40 123.40 123.40 123.40 123.40 123.40 123.40
$\begin{array}{c} 4-Jul-02 & 15:35\\ 4-Jul-02 & 15:35\\ 4-Jul-02 & 15:36\\ 4-Jul-02 & 15:40\\ 4-Jul-02 & 15:40\\ 4-Jul-02 & 15:50\\ 4-Jul-02 & 15:50\\ 4-Jul-02 & 16:00\\ 4-Jul-02 & 16:00\\ 4-Jul-02 & 16:01\\ 4-Jul-02 & 16:03\\ 4-Jul-02 & 16:03\\ 4-Jul-02 & 16:05\\ 4-Jul-02 & 16:10\\ 4-Jul-02 & 16:55\\ 4-Jul-02 & 16:25\\ 4-Jul-02 & 16:35\\ 4-Jul-02 & 16:35\\ 4-Jul-02 & 16:45\\ 4-Jul-02 & 16:55\\ 4-Jul-02 & 17:00\\ \end{array}$	Increased adj Increased adj 32 973.43 2 Diverted flow 32 962.39 22 32 960.14 34 32 959.52 37 32 960.14 36 Diverted flow 36 959.11 26 Increased adj 14 945.21 28 Diverted flow 40 948.28 37 40 943.78 37 40 943.78 37 40 943.78 37 40 943.27 38 40 942.96 38 40 942.96 38 40 942.55 38 40 942.55 38 40 942.55 38 40 942.14 38 BS&W = 100% b	j choke to j choke to 26.47 54.8 v via 32/64 24.13 57.5 46.06 59.4 74.76 60.4 56.36 60.8 v via 36/64 55.04 61.1 j choke to v via 40/64 78.25 62.9 78.19 64.02 34.08 64.42 34.63 64.82 34.75 65.38 34.94 65.65 34.75 65.65 34.75 66.05 prine pH =	28/64". 32/64". 32/64". 5 6.3921 5 6.3933 2 5.9836 5 5.9836 7 adj cho 3 6.3925 40/64". 4 6.3925 40/64". 4 6.3925 2 7.6136 3 7.6136 3 7.6136 3 7.6136 3 7.6136 3 7.6136 3 7.6136 3 8.0336 4 8.0336 4 8.0336 4 8.0336 5 8.0356 5 8.0556 5 8.0556	choke. 10.34 37.35 58.20 50.41 5	Diverted 43.12 39.71 36.92 32.62 31.26 methanol 31.70 35.00 34.73 35.15 35.50 35.86 36.04 36.31 36.58 36.66 36.79	<pre>4 flow x 0.00 0.00 0.00 0.00 0.00 0.00 0.00 0.</pre>	ria test 27.86 27.86 27.86 27.86 27.86 27.86 27.86 27.86 27.86 27.86 27.86 27.86 27.86 27.86 27.86 27.86 27.92 27.95 27.95 27.95 27.95 28.02 28.05 28.08	sep. 0.00 0.00 0.00 0.00 of ch 0.00 0.00 0.00 0.00 0.00 0.00 0.00 0.	123.40 123.40 123.40 123.40 123.40 123.40 123.40 123.40 123.40 123.40 123.40 123.40 123.40 123.40 123.40 123.40 123.40 123.40 123.40
$\begin{array}{c} 4-Jul-02 & 15:35\\ 4-Jul-02 & 15:35\\ 4-Jul-02 & 15:36\\ 4-Jul-02 & 15:40\\ 4-Jul-02 & 15:40\\ 4-Jul-02 & 15:50\\ 4-Jul-02 & 15:50\\ 4-Jul-02 & 16:00\\ 4-Jul-02 & 16:00\\ 4-Jul-02 & 16:01\\ 4-Jul-02 & 16:03\\ 4-Jul-02 & 16:03\\ 4-Jul-02 & 16:03\\ 4-Jul-02 & 16:50\\ 4-Jul-02 & 16:50\\ 4-Jul-02 & 16:35\\ 4-Jul-02 & 16:35\\ 4-Jul-02 & 16:35\\ 4-Jul-02 & 16:45\\ 4-Jul-02 & 16:55\\ 4-Jul$	Increased adj Increased adj 32 973.43 2 Diverted flow 32 962.39 22 32 960.14 34 32 959.52 37 32 960.14 36 Diverted flow 36 959.11 26 Increased adj Increased adj 44 945.21 28 Diverted flow 40 948.28 37 40 943.78 37 40 943.78 37 40 943.78 37 40 943.296 38 40 942.55 38 40 942.55 38 40 942.55 38 40 942.55 38 40 942.14 38 BS&W = 100% b Gas SG 0.582.	j choke to j choke to 26.47 54.8 v via 32/64 24.13 57.5 46.06 59.4 74.76 60.4 56.36 60.8 v via 36/64 55.04 61.1 j choke to v via 40/64 78.25 62.9 78.19 64.02 40.8 64.8 44.63 64.8 44.63 64.8 44.63 64.8 44.63 64.8 44.63 64.8 55.08 55.08 65.08 56.38 56.	28/64". 32/64". 32/64". 5 6.3921 5 6.3933 2 5.9836 5 5.9836 5 3.9836 5 3.9836 5 3.9836 5 3.9836 5 3.9836 5 40/64". 4 6.3925 4 7.6136 2 7.6136 3 7.6166 3 7.6166 3 7.6166 3 7.6166 3 7.616	choke. 10.34 37.35 58.20 50.41 5	Diverted 43.12 39.71 36.92 32.62 31.26 methanol 31.70 35.00 34.73 35.15 35.50 35.50 35.86 36.04 36.31 36.58 36.66 36.79 rac 110,0	<pre>4 flow x 0.00 0.00 0.00 0.00 0.00 0.00 0.00 0.</pre>	ria test 27.86 27.86 27.86 27.86 27.86 27.86 27.86 27.86 27.86 27.86 27.86 27.86 27.88 27.92 27.95 27.95 27.95 27.95 27.98 28.02 28.05 28.08 28.11	sep. 0.00 0.00 0.00 0.00 of ch 0.00 0.00 0.00 0.00 0.00 0.00 0.00 0.	123.40 123.40 123.40 123.40 123.40 noke. 123.40 123.40 123.40 123.40 123.40 123.40 123.40 123.40 123.40 123.40 123.40 123.40 123.40

4 1											
4-1111-	02 17:05	40 942.14	385.18	66.32	8.84365	25	37 06	9.51	28.18	0 00	123.40
)2 17:10			66.44	9.25364			9.52	28.21		123.40 123.40
)2 17:10			66.50							
					8.84363			9.52	28.25		123.40
)2 17:20			66.37				9.53	28.28		123.40
4-Jul-)2 17:25	40 942.35	384.33	66.38	10.06365	.19	37.27	9.53	28.31	0.00	123.40
4-Jul-0)2 17:30	Exal commen	iced tak	ing 1st	: PVT sam	ple	No. 1	-19 (gas	bottle	# 2357	-C1-F).
~4-Jul-(02 17:30	40 942.35	385 25	66 39	10.06365	50	37 30	9.52	28.35		123.40
)2 17:35										
					10.88365			9.50	28.38		123.40
)2 17:40				10.48363	.78	37.16	9.49	28.41	0.00	123.40
4-Jul-0)2 17:45	Completed t	aking 1	st PVT	sample.						
4-Jul-()2 17:45	Exal commen	iced tak	ing 2nd	l PVT sam	ple	No. 1	-20 (gas	bottle	# 3416-	-C1-F)
	2 17:45		38/ 51		10.88365			9.50	28.44		123.40
)2 17:50										
					10.48364			9.50	28.48		123.40
	2 17:55				10.88365	.50	37.10	9.50	28.51	0.00	123.40
4-Jul-()2 18:00	Completed t	aking 2	nd PVT	sample.						
	2 18:00				11.70364	15	37.10	9.50	28.54	0 00	123.40
	2 18:05				11.70363			9.48	28.58		123.40
	12 18:10										
			303.10		11.70363			9.48	28.61		123.40
	2 18:15				11.30365			9.47	28.64		123.40
4-Jul-(2 18:20	40 940.72	383.47	66.50	12.12363	.11	36.94	9.52	28.67	0.00	123.40
4-Jul-(2 18:25			66.45	12.52364	27	37 05	9.47	28.71		123.40
	2 18:30				12.12362			9.57	28.74		
											123.40
	2 18:35				12.52364			9.43	28.77		123.40
4-Ju1-(2 18:40			66.10	12.52363	.84	36.88	9.50	28.81	0.00	123.40
4-Jul-(2 18:45	40 940.51	382.98	66.28	12.52363	.17	36.92	9.44	28.84	0.00	123.40
	2 18:50				12.52362			9.46	28.87		123.40
	2 18:55	40 940.51									
				00.91	13.34363	•41	37.11	9.45	28.90	0.00	123.40
		BS&W showed									
4-Jul-0	2 19:00			67.06	12.93363	.41 🔅	37.32	9.46	28.94	0.00	123.40
4-Jul-(2 19:05	40 940.51	383.47	67.20	13.34363	.47	37.49	9.43	28.97	0.00	123.40
4 - 111 - 0	2 19:10				13.34362			9.44	29.00		123.40
	2 19:15	40 938.87									
					12.93364			9.54	29.04		123.40
	2 19:20				12.93364			9.41	29.07		123.40
4-Jul-(2 19:25	40 938.46	381.26	67.25	12.93361	.27	37.97	9.44	29.10	0.00	123.40
4-Jul-0	2 19:30	40 938.67	383.90	67.25	12.93363	.78	37.97	9.34	29.13		123.40
	2 19:35	40 938.46			12.93363			9.47	29.17		123.40
	2 19:40	40 938.46			12.93362			9.49	29.20		123.40
	2 19:45				13.34365			9.45	29.23	0.00	123.40
人 /Jul-C	2 19:50	40 938.87	383.71	66.94	13.34365	.01 :	37.80	9.46	29.27	0.00	123.40
	2 19:55										
		40 939 28	383 71	66.79		39 '	37.71				
		40 939.28 Raised orif		66.79	13.75364	.39 :	37.71	9.49	29.30		123.40
4-Ju1-0	2 20:00	Raised orif	ice plat	te.	13.75364						
4-Jul-0 4-Jul-0	2 20:00 2 20:00	Raised orif	ice plat ow throu	te. Jgh 44/	13.75364 64'' adj	chol	ke.	9.49	29.30	0.00	123.40
4-Jul-0 4-Jul-0 4-Jul-0	2 20:00 2 20:00 2 20:00	Raised orif Diverted fl 40 938.67	ice plat ow throu 379.36	te. ugh 44/ 66.77	13.75364 64'' adj 13.75359	chol	ke.			0.00	
4-Jul-0 4-Jul-0 4-Jul-0	2 20:00 2 20:00 2 20:00	Raised orif	ice plat ow throu 379.36	te. ugh 44/ 66.77	13.75364 64'' adj 13.75359	chol	ke.	9.49	29.30	0.00	123.40
4-Jul-0 4-Jul-0 4-Jul-0 4-Jul-0	2 20:00 2 20:00 2 20:00 2 20:01	Raised orif Diverted fl 40 938.67 Increased a	ice plat ow throw 379.36 dj choke	te. ugh 44/ 66.77 e to 48	13.75364 64'' adj 13.75359 /64".	chol	ke.	9.49	29.30	0.00	123.40
4-Jul-0 4-Jul-0 4-Jul-0 4-Jul-0 4-Jul-0	2 20:00 2 20:00 2 20:00 2 20:01 2 20:03	Raised orif Diverted fl 40 938.67 Increased a Increased a	ice plat ow throu 379.36 dj choke dj choke	te. ugh 44/ 66.77 e to 48 e to 50	13.75364 64'' adj 13.75359 /64". /64".	chol	ke.	9.49	29.30	0.00	123.40
4-Jul-0 4-Jul-0 4-Jul-0 4-Jul-0 4-Jul-0 4-Jul-0 4-Jul-0	2 20:00 2 20:00 2 20:00 2 20:01 2 20:03 2 20:05	Raised orif Diverted fl 40 938.67 Increased a Increased a Increased a	ice plat ow throw 379.36 dj choke dj choke dj choke	te. Jgh 44/ 66.77 e to 48 e to 50 e to 56	13.75364 64'' adj 13.75359 /64". /64". /64".	chol .92	ke. 37.60	9.49 7.56	29.30 29.32	0.00	123.40 123.40
4-Jul-0 4-Jul-0 4-Jul-0 4-Jul-0 4-Jul-0 4-Jul-0 4-Jul-0 4-Jul-0	2 20:00 2 20:00 2 20:00 2 20:01 2 20:03 2 20:05 2 20:05	Raised orif Diverted fl. 40 938.67 Increased a Increased a Increased a 56 881.84	ice plat ow throu 379.36 dj choke dj choke dj choke 324.10	te. 1gh 44/ 66.77 e to 48 e to 50 e to 56 66.49	13.75364 64'' adj 13.75359 /64". /64". 14.16254	chol .92	ke. 37.60	9.49 7.56	29.30	0.00	123.40
4-Jul-0 4-Jul-0 4-Jul-0 4-Jul-0 4-Jul-0 4-Jul-0 4-Jul-0 4-Jul-0	2 20:00 2 20:00 2 20:00 2 20:01 2 20:03 2 20:05 2 20:05 2 20:05 2 20:07	Raised orif Diverted fl. 40 938.67 Increased a Increased a 56 881.84 Increased a	ice plat ow throu 379.36 dj choke dj choke dj choke 324.10 dj choke	te. ugh 44/ 66.77 to 48 to 50 to 56 66.49 to 60	13.75364 64'' adj 13.75359 /64". /64". 14.16254 /64".	chol .92 :	ke. 37.60 34.29	9.49 7.56 0.00	29.30 29.32 29.32	0.00	123.40 123.40 123.40
4-Jul-0 4-Jul-0 4-Jul-0 4-Jul-0 4-Jul-0 4-Jul-0 4-Jul-0 4-Jul-0 4-Jul-0	2 20:00 2 20:00 2 20:00 2 20:01 2 20:03 2 20:05 2 20:05 2 20:07 2 20:10	Raised orif Diverted fl. 40 938.67 Increased a Increased a 56 881.84 Increased a 60 821.74	ice plat ow throw 379.36 dj choke dj choke dj choke 324.10 dj choke 359.79	te. ugh 44/ 66.77 to 48 to 50 to 56 66.49 to 60 68.06	13.75364 64'' adj 13.75359 /64". /64". 14.16254 /64". 13.75232	chol .92 :	ke. 37.60 34.29	9.49 7.56	29.30 29.32	0.00	123.40 123.40
4-Jul-0 4-Jul-0 4-Jul-0 4-Jul-0 4-Jul-0 4-Jul-0 4-Jul-0 4-Jul-0 4-Jul-0	2 20:00 2 20:00 2 20:00 2 20:01 2 20:03 2 20:05 2 20:05 2 20:07 2 20:10	Raised orif Diverted fl. 40 938.67 Increased a Increased a 56 881.84 Increased a 60 821.74	ice plat ow throw 379.36 dj choke dj choke dj choke 324.10 dj choke 359.79	te. ugh 44/ 66.77 to 48 to 50 to 56 66.49 to 60 68.06	13.75364 64'' adj 13.75359 /64". /64". 14.16254 /64". 13.75232	chol .92 :	ke. 37.60 34.29	9.49 7.56 0.00	29.30 29.32 29.32	0.00	123.40 123.40 123.40
4-Jul-0 4-Jul-0 4-Jul-0 4-Jul-0 4-Jul-0 4-Jul-0 4-Jul-0 4-Jul-0 4-Jul-0 4-Jul-0	2 20:00 2 20:00 2 20:00 2 20:01 2 20:03 2 20:05 2 20:05 2 20:07 2 20:10 2 20:11	Raised orif Diverted fl. 40 938.67 Increased a Increased a 56 881.84 Increased a 60 821.74 Increased a	ice plat ow throw 379.36 dj choke dj choke 324.10 dj choke 359.79 dj choke	te. ugh 44/ 66.77 to 48 to 50 to 56 66.49 to 60 68.06 to 62	13.75364 64'' adj 13.75359 /64". /64". 14.16254 /64". 13.75232 /64".	chol .92 :	ke. 37.60 34.29	9.49 7.56 0.00	29.30 29.32 29.32	0.00	123.40 123.40 123.40
4-Jul-0 4-Jul-0 4-Jul-0 4-Jul-0 4-Jul-0 4-Jul-0 4-Jul-0 4-Jul-0 4-Jul-0 4-Jul-0 4-Jul-0	2 20:00 2 20:00 2 20:00 2 20:01 2 20:03 2 20:05 2 20:05 2 20:07 2 20:10 2 20:11 2 20:12	Raised orif Diverted fl. 40 938.67 Increased a Increased a 56 881.84 Increased a 60 821.74 Increased a Increased a Increased a	ice plat ow throw 379.36 dj choke dj choke 324.10 dj choke 359.79 dj choke dj choke	te. ugh 44/ 66.77 to 48 to 50 to 56 66.49 to 60 68.06 to 62 to 66 to 62 to 66	13.75364 64'' adj 13.75359 /64". /64". 14.16254 /64". 13.75232 /64". /64".	chol .92 : .25 :	ke. 37.60 34.29 39.01	9.49 7.56 0.00 0.00	29.30 29.32 29.32 29.32 29.32	0.00 0.00 0.00 0.00	123.40 123.40 123.40
4-Jul-0 4-Jul-0 4-Jul-0 4-Jul-0 4-Jul-0 4-Jul-0 4-Jul-0 4-Jul-0 4-Jul-0 4-Jul-0 4-Jul-0 4-Jul-0	2 20:00 2 20:00 2 20:00 2 20:01 2 20:03 2 20:05 2 20:05 2 20:07 2 20:10 2 20:11 2 20:12 2 20:15	Raised orif Diverted fl. 40 938.67 Increased a Increased a 56 881.84 Increased a 60 821.74 Increased a Increased a Brine return	ice plat ow throw 379.36 dj choke dj choke 324.10 dj choke 359.79 dj choke dj choke ns at su	te. ugh 44/ 66.77 to 48 to 50 to 56 66.49 to 60 68.06 to 62 to 66 urge ta	13.75364 64'' adj 13.75359 /64". /64". 14.16254 /64". 13.75232 /64". /64". nk 124.2	chol .92 : .25 : .66 :	ke. 37.60 34.29 39.01 (calc [.]	9.49 7.56 0.00 0.00 ulated ra	29.30 29.32 29.32 29.32 29.32 te 77b/	0.00 0.00 0.00 0.00 d).	123.40 123.40 123.40 123.40
4-Jul-0 4-Jul-0 4-Jul-0 4-Jul-0 4-Jul-0 4-Jul-0 4-Jul-0 4-Jul-0 4-Jul-0 4-Jul-0 4-Jul-0 4-Jul-0 4-Jul-0	2 20:00 2 20:00 2 20:00 2 20:01 2 20:03 2 20:05 2 20:05 2 20:07 2 20:10 2 20:11 2 20:11 2 20:12 2 20:15 2 20:15	Raised orif Diverted fl. 40 938.67 Increased a Increased a 56 881.84 Increased a 60 821.74 Increased a Increased a Brine return 66 778.60	ice plat ow throw 379.36 dj choke dj choke 324.10 dj choke 359.79 dj choke dj choke ns at sw 415.54	te. ugh 44/ 66.77 to 48 to 50 to 56 66.49 to 60 68.06 to 62 to 66 urge ta 69.06	13.75364 64'' adj 13.75359 /64". /64". 14.16254 /64". 13.75232 /64". /64". nk 124.23 13.75277	chol .92 : .25 : .66 : .061s	ke. 37.60 34.29 39.01 (calc [.]	9.49 7.56 0.00 0.00	29.30 29.32 29.32 29.32 29.32 te 77b/	0.00 0.00 0.00 0.00	123.40 123.40 123.40 123.40
4-Jul-0 4-Jul-0 4-Jul-0 4-Jul-0 4-Jul-0 4-Jul-0 4-Jul-0 4-Jul-0 4-Jul-0 4-Jul-0 4-Jul-0 4-Jul-0 4-Jul-0 4-Jul-0 4-Jul-0	2 20:00 2 20:00 2 20:00 2 20:01 2 20:03 2 20:05 2 20:05 2 20:05 2 20:07 2 20:10 2 20:11 2 20:11 2 20:12 2 20:15 2 20:18	Raised orif Diverted fl. 40 938.67 Increased a Increased a 56 881.84 Increased a 60 821.74 Increased a Increased a Brine return 66 778.60 Diverted fla	ice plat ow throw 379.36 dj choke dj choke 324.10 dj choke 359.79 dj choke dj choke ns at sw 415.54 ow via 6	te. ugh 44/ 66.77 e to 48 e to 50 e to 56 66.49 e to 60 68.06 e to 62 e to 66 urge ta 69.06 54/64"	13.75364 64'' adj 13.75359 /64". /64". 14.16254 /64". 13.75232 /64". /64". nk 124.2 13.75277 fixed cho	chol .92 : .25 : .66 : .061s .18 4	ke. 37.60 34.29 39.01 (calc [.] 41.83	9.49 7.56 0.00 0.00 ulated ra 0.00	29.30 29.32 29.32 29.32 29.32 te 77b/ 29.32	0.00 0.00 0.00 0.00 d). 77.00	123.40 123.40 123.40 123.40 123.20
4-Jul-0 4-Jul-0 4-Jul-0 4-Jul-0 4-Jul-0 4-Jul-0 4-Jul-0 4-Jul-0 4-Jul-0 4-Jul-0 4-Jul-0 4-Jul-0 4-Jul-0 4-Jul-0 4-Jul-0 4-Jul-0 4-Jul-0	2 20:00 2 20:00 2 20:00 2 20:01 2 20:03 2 20:05 2 20:05 2 20:07 2 20:10 2 20:11 2 20:11 2 20:12 2 20:15 2 20:15 2 20:18 2 20:20	Raised orif Diverted fl. 40 938.67 Increased a Increased a 56 881.84 Increased a 60 821.74 Increased a Increased a Brine return 66 778.60 Diverted fl 64 794.34	ice plat ow throw 379.36 dj choke dj choke 324.10 dj choke 359.79 dj choke dj choke dj choke 415.54 ow via 6 424.93	te. ugh 44/ 66.77 e to 48 e to 50 e to 56 66.49 e to 60 68.06 e to 62 e to 66 urge ta 69.06 54/64" 70.33	13.75364 64'' adj 13.75359 /64". /64". 14.16254 /64". 13.75232 /64". /64". nk 124.2 13.75277 fixed cho 14.98293	chol .92 : .25 : .66 : .051s .18 : .18 : .07 :	ke. 37.60 34.29 39.01 (calc [.] 41.83	9.49 7.56 0.00 0.00 ulated ra 0.00 0.00	29.30 29.32 29.32 29.32 29.32 te 77b/	0.00 0.00 0.00 0.00 d). 77.00	123.40 123.40 123.40 123.40
4-Jul-0 4-Jul-0 4-Jul-0 4-Jul-0 4-Jul-0 4-Jul-0 4-Jul-0 4-Jul-0 4-Jul-0 4-Jul-0 4-Jul-0 4-Jul-0 4-Jul-0 4-Jul-0 4-Jul-0 4-Jul-0 4-Jul-0	2 20:00 2 20:00 2 20:00 2 20:01 2 20:03 2 20:05 2 20:05 2 20:07 2 20:10 2 20:11 2 20:11 2 20:12 2 20:15 2 20:15 2 20:18 2 20:20	Raised orif Diverted fl. 40 938.67 Increased a Increased a 56 881.84 Increased a 60 821.74 Increased a Increased a Brine return 66 778.60 Diverted fl 64 794.34	ice plat ow throw 379.36 dj choke dj choke 324.10 dj choke 359.79 dj choke dj choke dj choke 415.54 ow via 6 424.93	te. ugh 44/ 66.77 e to 48 e to 50 e to 56 66.49 e to 60 68.06 e to 62 e to 66 urge ta 69.06 54/64" 70.33	13.75364 64'' adj 13.75359 /64". /64". 14.16254 /64". 13.75232 /64". /64". nk 124.2 13.75277 fixed cho 14.98293	chol .92 : .25 : .66 : .051s .18 : .18 : .07 :	ke. 37.60 34.29 39.01 (calc [.] 41.83	9.49 7.56 0.00 0.00 ulated ra 0.00 0.00	29.30 29.32 29.32 29.32 29.32 te 77b/ 29.32	0.00 0.00 0.00 0.00 d). 77.00	123.40 123.40 123.40 123.40 123.20
4-Jul-0 4-Jul-0 4-Jul-0 4-Jul-0 4-Jul-0 4-Jul-0 4-Jul-0 4-Jul-0 4-Jul-0 4-Jul-0 4-Jul-0 4-Jul-0 4-Jul-0 4-Jul-0 4-Jul-0 4-Jul-0 4-Jul-0 4-Jul-0	2 20:00 2 20:00 2 20:00 2 20:01 2 20:03 2 20:05 2 20:05 2 20:07 2 20:10 2 20:10 2 20:11 2 20:12 2 20:15 2 20:15 2 20:18 2 20:20 2 20:23	Raised orif Diverted fl. 40 938.67 Increased a Increased a 56 881.84 Increased a 60 821.74 Increased a Increased a Brine return 66 778.60 Diverted fl 64 794.34 Installed 3	ice plat ow throw 379.36 dj choke dj choke 324.10 dj choke 359.79 dj choke dj choke dj choke 15.54 ow via 6 424.93 .000 " or	te. ugh 44/ 66.77 to 48 to 50 to 56 66.49 to 60 68.06 to 62 to 66 urge ta 69.06 54/64" 70.33 cifice	13.75364 64'' adj 13.75359 /64". /64". 14.16254 /64". 13.75232 /64". /64". nk 124.2 13.75277 fixed cho 14.98293	chol .92 : .25 : .66 : .051s .18 : .18 : .07 :	ke. 37.60 34.29 39.01 (calc [.] 41.83	9.49 7.56 0.00 0.00 ulated ra 0.00 0.00	29.30 29.32 29.32 29.32 29.32 te 77b/ 29.32	0.00 0.00 0.00 0.00 d). 77.00	123.40 123.40 123.40 123.40 123.20
$\begin{array}{c} 4 - Jul - 0\\ 4 - Jul - 0$	$\begin{array}{cccccccccccccccccccccccccccccccccccc$	Raised orif Diverted fl. 40 938.67 Increased a Increased a 56 881.84 Increased a 60 821.74 Increased a Increased a Brine return 66 778.60 Diverted fl 64 794.34 Installed 3 Raised orif:	ice plat ow throw 379.36 dj choke dj choke 324.10 dj choke 359.79 dj choke dj choke dj choke 15.54 ow via 6 424.93 .000 " or ice plat	te. ugh 44/ 66.77 to 48 to 50 to 56 66.49 to 60 68.06 to 62 to 66 urge ta 69.06 54/64" 70.33 cifice	13.75364 64'' adj 13.75359 /64". /64". 14.16254 /64". 13.75232 /64". /64". nk 124.2 13.75277 fixed cho 14.98293 plate int	chol .92 : .25 : .66 : .18 4 .18 4 .07 4 .07 4	ke. 37.60 34.29 39.01 (calc 41.83 43.27 eter ru	9.49 7.56 0.00 0.00 ulated ra 0.00 0.00 un.	29.30 29.32 29.32 29.32 te 77b/ 29.32 29.32	0.00 0.00 0.00 0.00 d). 77.00 77.00	123.40 123.40 123.40 123.40 124.20 124.20
$\begin{array}{c} 4 - Jul - 0\\ 4 - Jul - 0$	$\begin{array}{cccccccccccccccccccccccccccccccccccc$	Raised orif Diverted fl. 40 938.67 Increased a Increased a 56 881.84 Increased a 60 821.74 Increased a Brine return 66 778.60 Diverted fl 64 794.34 Installed 3 Raised orif: 64 797.41	ice plat ow throw 379.36 dj choke dj choke 324.10 dj choke 359.79 dj choke dj choke dj choke 15.54 ow via 6 424.93 .000 or ice plat 433.14	te. ugh 44/ 66.77 to 48 to 50 to 56 66.49 to 60 68.06 to 62 to 66 urge ta 69.06 54/64" 70.33 cifice 71.09	13.75364 64'' adj 13.75359 /64". /64". 14.16254 /64". 13.75232 /64". /64". nk 124.2 13.75277 fixed cho 14.98293 plate int 14.57308	chol .92 : .25 : .66 : .18 4 .08 4 .07 4 .07 4	ke. 37.60 34.29 39.01 (calc 41.83 43.27 eter r 43.96	9.49 7.56 0.00 0.00 ulated ra 0.00 un. 4.74	29.30 29.32 29.32 29.32 te 77b/ 29.32 29.32	0.00 0.00 0.00 0.00 d). 77.00	123.40 123.40 123.40 123.40 124.20 124.20
$\begin{array}{c} 4 - Jul - 0\\ 4 - Jul - 0$	$\begin{array}{cccccccccccccccccccccccccccccccccccc$	Raised orif Diverted fl. 40 938.67 Increased a Increased a 56 881.84 Increased a 60 821.74 Increased a Brine return 66 778.60 Diverted fl 64 794.34 Installed 3 Raised orif: 64 797.41 Installed 3	ice plat ow throw 379.36 dj choke dj choke 324.10 dj choke 359.79 dj choke dj choke dj choke 15.54 ow via 6 424.93 .000" or ice plat 433.14 .25" ori	te. ugh 44/ 66.77 to 48 to 50 to 50 to 50 to 66.49 to 60 68.06 to 62 to 66 urge to 66 urge to 66 urge to 66 54/64" 70.33 cifice 71.09 ufice p	13.75364 64'' adj 13.75359 /64". /64". 14.16254 /64". 13.75232 /64". nk 124.2} 13.75277 fixed chc 14.98293 plate int 14.57308. late into	chol .92 : .25 : .66 : .18 4 oke. .07 4 .07 4 .77 4	ke. 37.60 39.01 (calc 41.83 43.27 eter ru 43.96 ter ru	9.49 7.56 0.00 0.00 ulated ra 0.00 un. 4.74	29.30 29.32 29.32 29.32 29.32 te 77b/ 29.32 29.32 29.34	0.00 0.00 0.00 0.00 d). 77.00 77.00 77.00	123.40 123.40 123.40 123.40 124.20 124.20
$\begin{array}{c} 4 - Jul - 0\\ 4 - Jul - 0$	$\begin{array}{cccccccccccccccccccccccccccccccccccc$	Raised orif Diverted fla 40 938.67 Increased au Increased au 56 881.84 Increased au 60 821.74 Increased au Brine return 66 778.60 Diverted fla 64 794.34 Installed 3 Raised orif: 64 797.41 Installed 3 Brine return	ice plat ow throw 379.36 dj choke dj choke 324.10 dj choke 359.79 dj choke dj choke dj choke 15.54 ow via 6 424.93 .000" or ice plat 433.14 .25" orj ns at su	te. ugh 44/ 66.77 to 48 to 50 to 50 to 50 to 50 66.49 to 60 68.06 to 62 to 66 urge to 66 170.33 cifice 71.09 lifice purge ta	13.75364 64'' adj 13.75359 /64". /64". 14.16254 /64". 13.75232 /64". 13.75232 /64". nk 124.2 13.75270 fixed ch 14.98293 plate int 14.57308 late into nk 125bb	chol .92 : .25 : .66 : .18 4 oke. .07 4 co met .77 4 co met Ls (co	ke. 37.60 34.29 39.01 (calc 41.83 43.27 eter ru 43.96 ter ru calcula	9.49 7.56 0.00 0.00 ulated ra 0.00 un. 4.74	29.30 29.32 29.32 29.32 29.32 te 77b/ 29.32 29.32 29.34	0.00 0.00 0.00 0.00 d). 77.00 77.00 77.00	123.40 123.40 123.40 123.40 124.20 124.20
$\begin{array}{c} 4 - Jul - 0\\ 4 - Jul - 0$	$\begin{array}{c} 2 & 20:00\\ 2 & 20:00\\ 2 & 20:00\\ 2 & 20:01\\ 2 & 20:05\\ 2 & 20:05\\ 2 & 20:05\\ 2 & 20:05\\ 2 & 20:07\\ 2 & 20:10\\ 2 & 20:10\\ 2 & 20:11\\ 2 & 20:15\\ 2 & 20:15\\ 2 & 20:15\\ 2 & 20:15\\ 2 & 20:20\\ 2 & 20:23\\ 2 & 20:25\\ 2 & 20:28\\ 2 & 20:30\\ \end{array}$	Raised orif Diverted fla 40 938.67 Increased au Increased au 56 881.84 Increased au 60 821.74 Increased au Brine return 66 778.60 Diverted fla 64 794.34 Installed 3 Raised orif: 64 797.41 Installed 3 Brine return	ice plat ow throw 379.36 dj choke dj choke 324.10 dj choke 359.79 dj choke dj choke dj choke 15.54 ow via 6 424.93 .000" or ice plat 433.14 .25" orj ns at su	te. ugh 44/ 66.77 to 48 to 50 to 50 to 50 to 50 66.49 to 60 68.06 to 62 to 66 urge to 66 170.33 cifice 71.09 lifice purge ta	13.75364 64'' adj 13.75359 /64". /64". 14.16254 /64". 13.75232 /64". 13.75232 /64". nk 124.2 13.75270 fixed ch 14.98293 plate int 14.57308 late into nk 125bb	chol .92 : .25 : .66 : .18 4 oke. .07 4 co met .77 4 co met Ls (co	ke. 37.60 34.29 39.01 (calc 41.83 43.27 eter ru 43.96 ter ru calcula	9.49 7.56 0.00 0.00 ulated ra 0.00 0.00 un. 4.74 n. ated rate	29.30 29.32 29.32 29.32 te 77b/ 29.32 29.32 29.32 29.34 77b/d)	0.00 0.00 0.00 0.00 d). 77.00 77.00 77.00	123.40 123.40 123.40 123.40 124.20 124.20 124.20
$\begin{array}{c} 4 - Jul - 0\\ 4 - Jul - 0$	$\begin{array}{c} 2 & 20:00\\ 2 & 20:00\\ 2 & 20:00\\ 2 & 20:01\\ 2 & 20:05\\ 2 & 20:05\\ 2 & 20:05\\ 2 & 20:05\\ 2 & 20:07\\ 2 & 20:10\\ 2 & 20:10\\ 2 & 20:11\\ 2 & 20:15\\ 2 & 20:15\\ 2 & 20:15\\ 2 & 20:15\\ 2 & 20:20\\ 2 & 20:23\\ 2 & 20:25\\ 2 & 20:28\\ 2 & 20:30\\ 2 & 20:30\\ \end{array}$	Raised orif Diverted fla 40 938.67 Increased au Increased au 56 881.84 Increased au 60 821.74 Increased au Brine return 66 778.60 Diverted fla 64 794.34 Installed 3 Raised orif: 64 797.41 Installed 3 Brine return 64 800.07	ice plat ow throw 379.36 dj choke dj choke 324.10 dj choke 359.79 dj choke dj choke dj choke 424.93 .000" or ice plat 433.14 .25" orj ns at su 432.71	te. ugh 44/ 66.77 to 48 to 50 to 50 to 56 66.49 to 60 68.06 to 62 to 66 urge ta 69.06 54/64" 70.33 cifice 71.09 urge ta 71.48	13.75364 64'' adj 13.75359 /64". /64". 14.16254 /64". 13.75232 /64". 13.75232 /64". nk 124.2 13.7527 fixed cho 14.98293 plate into 14.57308 late into nk 125bbl 15.80304.	chol .92 : .25 : .66 : .18 4 .07 4	ke. 37.60 34.29 39.01 (calc ⁻¹ 41.83 43.27 eter ru 43.96 ter ru calcula 44.41	9.49 7.56 0.00 0.00 ulated ra 0.00 un. 4.74 n. ated rate 12.26	29.30 29.32 29.32 29.32 29.32 te 77b/ 29.32 29.32 29.34 77b/d) 29.38	0.00 0.00 0.00 0.00 d). 77.00 77.00 77.00	123.40 123.40 123.40 123.40 124.20 124.20 124.20 124.20
$\begin{array}{c} 4 - Jul - 0\\ 4 - Jul - 0$	$\begin{array}{cccccccccccccccccccccccccccccccccccc$	Raised orif Diverted fla 40 938.67 Increased au Increased au 56 881.84 Increased au 60 821.74 Increased au Brine return 66 778.60 Diverted fla 64 794.34 Installed 3 Raised orif: 64 797.41 Installed 3 Brine return 64 800.07 64 799.66	ice plat ow throw 379.36 dj choke dj choke 324.10 dj choke 359.79 dj choke dj choke dj choke dj choke 424.93 .000" or ice plat 433.14 .25" orj ns at su 432.71 424.86	te. ugh 44/ 66.77 to 48 to 50 to 50 to 56 66.49 to 60 68.06 to 62 to 66 urge to 66 170.33 cifice 71.09 urge ta 71.48 71.91	13.75364 64'' adj 13.75359 /64". /64". 14.16254 /64". 13.75232 /64". 13.75232 /64". nk 124.2 13.75270 fixed ch 14.98293 plate into nk 125bbl 15.80304 14.98295	chol .92 : .25 : .66 : .07 4 .07 4	ke. 37.60 34.29 39.01 (calc 41.83 43.27 eter ru 43.96 ter ru calcula 44.41 44.46	9.49 7.56 0.00 0.00 ulated ra 0.00 un. 4.74 n. ated rate 12.26 20.59	29.30 29.32 29.32 29.32 29.32 te 77b/ 29.32 29.32 29.34 77b/d) 29.38 29.46	0.00 0.00 0.00 0.00 d). 77.00 77.00 77.00 77.00 77.00	123.40 123.40 123.40 123.40 124.20 124.20 124.20 125.00 125.00
$\begin{array}{c} 4 - Jul - 0\\ 4 - Jul - 0$	$\begin{array}{c} 2 & 20:00\\ 2 & 20:00\\ 2 & 20:00\\ 2 & 20:03\\ 2 & 20:05\\ 2 & 20:05\\ 2 & 20:05\\ 2 & 20:05\\ 2 & 20:07\\ 2 & 20:10\\ 2 & 20:11\\ 2 & 20:12\\ 2 & 20:15\\ 2 & 20:15\\ 2 & 20:15\\ 2 & 20:23\\ 2 & 20:23\\ 2 & 20:25\\ 2 & 20:23\\ 2 & 20:23\\ 2 & 20:23\\ 2 & 20:30\\ 2 & 20:35\\ 2 & 20:40\\ \end{array}$	Raised orif Diverted fla 40 938.67 Increased au Increased au 56 881.84 Increased au 60 821.74 Increased au Brine return 66 778.60 Diverted fla 64 794.34 Installed 3 Raised orif 64 797.41 Installed 3 Brine return 64 800.07 64 799.66 64 799.45	ice plat ow throw 379.36 dj choke dj choke 324.10 dj choke 359.79 dj choke dj choke dj choke dj choke 424.93 .000" or ice plat 433.14 .25" ori ns at su 432.71 424.86 424.43	te. ugh 44/ 66.77 to 48 to 50 to 56 66.49 to 60 68.06 to 62 to 66 17ge ta 69.06 54/64" 70.33 cifice 71.09 lifice part 171.48 71.91 72.20	13.75364 64' adj 13.75359 /64". /64". 14.16254 /64". 13.75232 /64". 13.75277 fixed cho 14.98293 plate int 14.57308 late into nk 125bbl 15.80304. 14.98295. 14.57293.	chol .92 : .25 : .66 : .07 4 .07 4	ke. 37.60 34.29 39.01 (calc 41.83 43.27 eter ru 43.96 ter ru calcula 44.41 44.46 44.64	9.49 7.56 0.00 0.00 ulated ra 0.00 0.00 un. 4.74 n. ated rate 12.26 20.59 20.58	29.30 29.32 29.32 29.32 29.32 te 77b/ 29.32 29.32 29.34 77b/d) 29.38 29.46 29.53	0.00 0.00 0.00 0.00 d). 77.00 77.00 77.00 77.00 77.00 77.00 77.00	123.40 123.40 123.40 123.40 124.20 124.20 124.20 125.00 125.00 125.00
$\begin{array}{c} 4 - Jul - 0\\ 4 - Jul - 0$	$\begin{array}{cccccccccccccccccccccccccccccccccccc$	Raised orif Diverted fla 40 938.67 Increased au Increased au 56 881.84 Increased au 60 821.74 Increased au Brine return 66 778.60 Diverted fla 64 794.34 Installed 3 Raised orif 64 797.41 Installed 3 Brine return 64 800.07 64 799.66 64 799.45 64 798.43	ice plat ow throw 379.36 dj choke dj choke 324.10 dj choke 359.79 dj choke dj choke dj choke dj choke 15.54 ow via 6 424.93 .000" or ice plat 433.14 .25" ori ns at su 432.71 424.86 424.43 424.13	te. ugh 44/ 66.77 to 48 to 50 to 56 66.49 to 60 68.06 to 62 to 66 69.06 54/64" 70.33 cifice 71.09 ifice parts 71.48 71.91 72.20 72.28	13.75364 64' adj 13.75359 /64". /64". 14.16254 /64". 13.75232 /64". 13.75277 fixed cho 14.98293 plate int 14.57308 late into nk 125bbl 15.80304. 14.98295. 14.98293.	chol .92 : .25 : .66 : .07 4 .07 4	ke. 37.60 34.29 39.01 (calc 41.83 43.27 eter ru calcula 43.96 ter run calcula 44.41 44.46 44.89	9.49 7.56 0.00 0.00 ulated ra 0.00 0.00 un. 4.74 n. ated rate 12.26 20.59 20.58 20.56	29.30 29.32 29.32 29.32 29.32 te 77b/ 29.32 29.32 29.34 77b/d) 29.38 29.46 29.53 29.60	0.00 0.00 0.00 0.00 d). 77.00 77.00 77.00 77.00 77.00 77.00 77.00 77.00	123.40 123.40 123.40 123.40 124.20 124.20 124.20 125.00 125.00 125.00 125.00
$\begin{array}{c} 4 - Jul - 0\\ 4 - Jul - 0$	2 20:00 2 20:00 2 20:00 2 20:01 2 20:05 2 20:05 2 20:05 2 20:05 2 20:07 2 20:10 2 20:11 2 20:12 2 0:15 2 20:23 2 20:23 2 20:25 2 20:25 2 20:20 2 20:30 2 20:35 2 20:45	Raised orif Diverted fla 40 938.67 Increased au Increased au 56 881.84 Increased au 60 821.74 Increased au Brine return 66 778.60 Diverted fla 64 794.34 Installed 3 Raised orifi 64 797.41 Installed 3 Brine return 64 800.07 64 799.66 64 799.45 64 798.43	ice plat ow throw 379.36 dj choke dj choke 324.10 dj choke 359.79 dj choke dj choke dj choke dj choke 15.54 ow via 6 424.93 .000" or ice plat 433.14 .25" ori ns at su 432.71 424.86 424.43 424.13	te. ugh 44/ 66.77 to 48 to 50 to 56 66.49 to 60 68.06 to 62 to 66 69.06 54/64" 70.33 cifice 71.09 ifice parts 71.48 71.91 72.20 72.28	13.75364 64' adj 13.75359 /64". /64". 14.16254 /64". 13.75232 /64". 13.75277 fixed cho 14.98293 plate int 14.57308 late into nk 125bbl 15.80304. 14.98295. 14.98293.	chol .92 : .25 : .66 : .07 4 .07 4	ke. 37.60 34.29 39.01 (calc 41.83 43.27 eter ru calcula 43.96 ter run calcula 44.41 44.46 44.89	9.49 7.56 0.00 0.00 ulated ra 0.00 0.00 un. 4.74 n. ated rate 12.26 20.59 20.58	29.30 29.32 29.32 29.32 29.32 te 77b/ 29.32 29.32 29.34 77b/d) 29.38 29.46 29.53	0.00 0.00 0.00 0.00 d). 77.00 77.00 77.00 77.00 77.00 77.00 77.00 77.00	123.40 123.40 123.40 123.40 124.20 124.20 124.20 125.00 125.00 125.00
$\begin{array}{c} 4 - Jul - 0\\ 4 - Jul - 0$	$\begin{array}{c} 2 & 20:00\\ 2 & 20:00\\ 2 & 20:00\\ 2 & 20:03\\ 2 & 20:05\\ 2 & 20:05\\ 2 & 20:05\\ 2 & 20:05\\ 2 & 20:07\\ 2 & 20:10\\ 2 & 20:11\\ 2 & 20:12\\ 2 & 20:15\\ 2 & 20:15\\ 2 & 20:15\\ 2 & 20:23\\ 2 & 20:23\\ 2 & 20:25\\ 2 & 20:23\\ 2 & 20:30\\ 2 & 20:35\\ 2 & 20:40\\ 2 & 20:50\\ \end{array}$	Raised orif Diverted fla 40 938.67 Increased au Increased au 56 881.84 Increased au 60 821.74 Increased au Brine return 66 778.60 Diverted fla 64 794.34 Installed 3 Raised orif 64 797.41 Installed 3 Brine return 64 800.07 64 799.66 64 799.45 64 798.43 64 798.63	ice plat ow throw 379.36 dj choke dj choke 324.10 dj choke 359.79 dj choke 359.79 dj choke 415.54 ow via 6 424.93 .000" or ice plat 433.14 .25" ori ns at su 432.71 424.86 424.43 424.13	te. ugh 44/ 66.77 to 48 to 50 to 50 to 56 66.49 to 60 68.06 to 62 to 66 69.06 54/64" 70.33 cifice 71.09 lifice part 1.48 71.91 72.20 72.28 72.68	13.75364 64' adj 13.75359 /64". /64". 14.16254 /64". 13.75232 /64". 13.75277 fixed chd 14.98293 plate int 14.57308 late intconk 14.98293 late intconk 15.80304. 14.98293 14.57293	chol .92 : .25 : .66 : .07 4 .07 4	ke. 37.60 34.29 39.01 (calc 41.83 43.27 eter ru 43.96 ter ru calcula 44.41 44.46 44.64 44.89 45.17	9.49 7.56 0.00 0.00 ulated ra 0.00 0.00 un. 4.74 n. ated rate 12.26 20.59 20.58 20.56 20.55	29.30 29.32 29.32 29.32 29.32 te 77b/ 29.32 29.32 29.34 77b/d) 29.38 29.46 29.53 29.60 29.67	0.00 0.00 0.00 0.00 d). 77.00 77.00 77.00 77.00 77.00 77.00 77.00 77.00 77.00	123.40 123.40 123.40 123.40 123.40 124.20 124.20 124.20 125.00 125.00 125.00 125.00 125.00
$\begin{array}{c} 4 - Jul - 0\\ 4 - Jul - 0$	$\begin{array}{c} 2 & 20:00\\ 2 & 20:00\\ 2 & 20:00\\ 2 & 20:03\\ 2 & 20:05\\ 2 & 20:05\\ 2 & 20:05\\ 2 & 20:07\\ 2 & 20:10\\ 2 & 20:12\\ 2 & 20:12\\ 2 & 20:15\\ 2 & 20:15\\ 2 & 20:15\\ 2 & 20:23\\ 2 & 20:23\\ 2 & 20:25\\ 2 & 20:23\\ 2 & 20:30\\ 2 & 20:35\\ 2 & 20:55\\ \end{array}$	Raised orif Diverted fla 40 938.67 Increased au Increased au 56 881.84 Increased au 60 821.74 Increased au Brine return 66 778.60 Diverted fla 64 794.34 Installed 3 Raised orif 64 797.41 Installed 3 Brine return 64 800.07 64 799.66 64 799.45 64 798.63 64 798.63	ice plat ow throw 379.36 dj choke dj choke 324.10 dj choke 359.79 dj choke dj choke dj choke dj choke ns at su 415.54 ow via 6 424.93 .000" or ice plat 432.71 424.86 424.43 424.13 424.01	te. ugh 44/ 66.77 to 48 to 50 to 50 to 56 66.49 to 60 68.06 to 62 to 66 urge ta 69.06 54/64" 70.33 cifice 71.09 lifice ta 71.48 71.91 72.20 72.28 72.68 72.63	13.75364 64' adj 13.75359 /64". /64". 14.16254 /64". 13.75232 /64". 13.75232 /64". 13.75277 fixed cho 14.98293 plate int 14.57308 late inton k 125bb1 15.80304 14.98295 14.57293 14.98293 14.57293	chol .92 : .25 : .66 : .07 4 .07 4	ke. 37.60 34.29 39.01 (calc ⁻¹ 41.83 43.27 eter ru calcula 44.41 44.46 44.64 44.64 44.89 45.17 45.29	9.49 7.56 0.00 0.00 ulated ra 0.00 0.00 un. 4.74 n. ated rate 12.26 20.59 20.58 20.56 20.55 20.54	29.30 29.32 29.32 29.32 29.32 te 77b/ 29.32 29.32 29.34 77b/d) 29.38 29.46 29.53 29.60	0.00 0.00 0.00 0.00 d). 77.00 77.00 77.00 77.00 77.00 77.00 77.00 77.00 77.00	123.40 123.40 123.40 123.40 124.20 124.20 124.20 125.00 125.00 125.00 125.00
$\begin{array}{c} 4 - Jul - 0\\ 4 - Jul - 0$	2 20:00 2 20:00 2 20:00 2 20:00 2 20:05 2 20:05 2 20:07 2 20:10 2 20:10 2 20:11 2 20:15 2 20:15 2 20:23 2 20:23 2 20:25 2 20:30 2 20:30 2 20:35 2 20:55 2 21:00	Raised orif Diverted fla 40 938.67 Increased au Increased au 56 881.84 Increased au 60 821.74 Increased au Brine return 66 778.60 Diverted fla 64 794.34 Installed 3 Raised orif 64 797.41 Installed 3 Brine return 64 797.41 Stalled 3 Brine return 64 799.66 64 799.45 64 798.63 64 798.63 65 78.63 65 788.63 65 788.63 66 788.63 66 788.63 66 788.63 66 788.63 67 788.63 66 798.63 66 798.63 66 798.63 66 798.63 66 798.63 66 798.63 66 798.63 66 798.63 66 798.63 66 798.63 67 788.63 67 788.63 68 798.63 68 798.63 68 798.63 69 788.63 60 788.63	ice plat ow throw 379.36 dj choke dj choke 324.10 dj choke 359.79 dj choke dj choke dj choke dj choke 15.54 ow via 6 424.93 .000" or ice plat 433.14 .25" orj ns at su 432.71 424.86 424.43 424.13 424.01 424.86 brine p	te. ugh 44/ 66.77 to 48 to 50 to 50 to 56 66.49 to 60 68.06 to 62 to 66 urge ta 69.06 54/64" 70.33 cifice 71.09 lifice ta 71.48 71.91 72.20 72.28 72.68 72.63	13.75364 64' adj 13.75359 /64". /64". 14.16254 /64". 13.75232 /64". 13.75232 /64". 13.75277 fixed cho 14.98293 plate int 14.57308 late inton k 125bb1 15.80304 14.98295 14.57293 14.98293 14.57293	chol .92 : .25 : .66 : .07 4 .07 4	ke. 37.60 34.29 39.01 (calc ⁻¹ 41.83 43.27 eter ru calcula 44.41 44.46 44.64 44.64 44.89 45.17 45.29	9.49 7.56 0.00 0.00 ulated ra 0.00 0.00 un. 4.74 n. ated rate 12.26 20.59 20.58 20.56 20.55 20.54	29.30 29.32 29.32 29.32 29.32 te 77b/ 29.32 29.32 29.34 77b/d) 29.38 29.46 29.53 29.60 29.67	0.00 0.00 0.00 0.00 d). 77.00 77.00 77.00 77.00 77.00 77.00 77.00 77.00 77.00	123.40 123.40 123.40 123.40 123.40 124.20 124.20 124.20 125.00 125.00 125.00 125.00 125.00
$\begin{array}{c} 4 - Jul - 0\\ 4 - Jul - 0$	2 20:00 2 20:00 2 20:00 2 20:00 2 20:05 2 20:05 2 20:07 2 20:10 2 20:10 2 20:11 2 20:15 2 20:23 2 20:23 2 20:25 2 20:30 2 20:30 2 20:35 2 20:55 2 21:00 2 21:00 2 21:00	Raised orif Diverted fla 40 938.67 Increased au Increased au Increased au 56 881.84 Increased au 60 821.74 Increased au Brine return 66 778.60 Diverted fla 64 794.34 Installed 3 Raised orif 64 797.41 Installed 3 Brine return 64 800.07 64 799.66 64 799.66 64 799.45 64 798.63 64 798.63 64 798.63 63 SG 0.586	ice plat ow throw 379.36 dj choke dj choke 324.10 dj choke 359.79 dj choke dj choke dj choke dj choke dj choke 1415.54 ow via 6 424.93 .000" or ice plat 433.14 424.86 424.43 424.13 424.13 424.61 brine p 6.	te. ugh 44/ 66.77 to 48 to 50 to 50 to 56 66.49 to 60 68.06 to 62 to 66 179 to 66 170 1.09 151 1.48 71.91 72.20 72.28 72.68 72.63 DH = 7	13.75364 64' adj 13.75359 /64". /64". 14.16254 /64". 13.75232 /64". 13.75232 /64". 13.75277 fixed cho 14.98293 plate int 14.57308 late int 14.57293	chol .92 : .25 : .66 : .07 4 .07 4	ke. 37.60 34.29 39.01 (calc: 41.83 43.27 eter run calcula 44.41 44.46 44.46 44.49 45.17 45.29 rac 100	9.49 7.56 0.00 0.00 ulated ra 0.00 0.00 un. 4.74 n. ated rate 12.26 20.59 20.58 20.55 20.55 20.54 0,000ppm.	29.30 29.32 29.32 29.32 29.32 29.32 29.32 29.32 29.34 77b/d) 29.38 29.34 77b/d) 29.38 29.46 29.53 29.60 29.67 29.74	0.00 0.00 0.00 0.00 d). 77.00 77.00 77.00 77.00 77.00 77.00 77.00 77.00 77.00 77.00	123.40 123.40 123.40 123.40 124.20 124.20 124.20 125.00 125.00 125.00 125.00 125.00
$\begin{array}{c} 4 - Jul - 0\\ 4 - Jul - 0$	$\begin{array}{c} 2 & 20:00\\ 2 & 20:00\\ 2 & 20:00\\ 2 & 20:03\\ 2 & 20:05\\ 2 & 20:05\\ 2 & 20:05\\ 2 & 20:07\\ 2 & 20:10\\ 2 & 20:12\\ 2 & 20:12\\ 2 & 20:15\\ 2 & 20:15\\ 2 & 20:15\\ 2 & 20:23\\ 2 & 20:23\\ 2 & 20:23\\ 2 & 20:25\\ 2 & 20:23\\ 2 & 20:25\\ 2 & 20:30\\ 2 & 20:35\\ 2 & 20:55\\ 2 & 20:55\\ 2 & 21:00\\ 2 & 21:00\\ 2 & 21:00\\ \end{array}$	Raised orif Diverted fla 40 938.67 Increased au Increased au 56 881.84 Increased au 60 821.74 Increased au Brine return 66 778.60 Diverted fla 64 794.34 Installed 3 Raised orif 64 797.41 Installed 3 Brine return 64 800.07 64 799.65 64 799.45 64 798.63 64 798.63 64 798.63 64 798.04 64 799.04	ice plat ow throw 379.36 dj choke dj choke 324.10 dj choke 359.79 dj choke dj choke dj choke dj choke dj choke 1415.54 ow via 6 424.93 .000" or ice plat 433.14 .25" orj ns at su 432.71 424.86 424.43 424.13 424.61 brine p 6.	te. ugh 44/ 66.77 to 48 to 50 to 50 to 56 66.49 to 60 68.06 to 62 to 66 17ge ta 69.06 54/64" 70.33 cifice 71.09 lifice ta 71.48 71.91 72.20 72.69	13.75364 64' adj 13.75359 /64". /64". 14.16254 /64". 13.75232 /64". 13.75232 /64". /64". 13.75277 fixed chd 14.98293 plate int 14.57308 late int nk 125bbl 15.80304 14.98295 14.57293 14.98293 14.57293	chol .92 : .25 : .66 : .07 4 .07 4 .07 4 .07 4 .07 4 .07 4 .18 4 .07 4 .07 4 .18 4 .07 4 .18 4 .07 4 .07 4 .18 4 .07 4	ke. 37.60 34.29 39.01 (calc: 41.83 43.27 eter ru 43.96 ter ru calcula 44.41 44.46 44.46 44.49 45.17 45.29 rac 100 45.45	9.49 7.56 0.00 0.00 ulated ra 0.00 0.00 un. 4.74 n. ated rate 12.26 20.59 20.58 20.55 20.55 20.54 0,000ppm. 20.56	29.30 29.32 29.32 29.32 29.32 29.32 29.32 29.32 29.34 77b/d) 29.38 29.34 29.34 29.34 29.34 29.34 29.53 29.60 29.67 29.74 29.81	0.00 0.00 0.00 0.00 d). 77.00 77.00 77.00 77.00 77.00 77.00 77.00 77.00 77.00	123.40 123.40 123.40 123.40 124.20 124.20 124.20 125.00 125.00 125.00 125.00 125.00
$\begin{array}{c} 4 - Jul - 0\\ 4 - Jul - 0$	$\begin{array}{c} 2 & 20:00\\ 2 & 20:00\\ 2 & 20:00\\ 2 & 20:03\\ 2 & 20:05\\ 2 & 20:05\\ 2 & 20:05\\ 2 & 20:07\\ 2 & 20:10\\ 2 & 20:12\\ 2 & 20:12\\ 2 & 20:15\\ 2 & 20:15\\ 2 & 20:15\\ 2 & 20:23\\ 2 & 20:23\\ 2 & 20:23\\ 2 & 20:25\\ 2 & 20:23\\ 2 & 20:25\\ 2 & 20:30\\ 2 & 20:35\\ 2 & 20:55\\ 2 & 20:55\\ 2 & 21:00\\ 2 & 21:00\\ 2 & 21:00\\ \end{array}$	Raised orif Diverted fla 40 938.67 Increased au Increased au Increased au 56 881.84 Increased au 60 821.74 Increased au Brine return 66 778.60 Diverted fla 64 794.34 Installed 3 Raised orif 64 797.41 Installed 3 Brine return 64 800.07 64 799.66 64 799.66 64 799.45 64 798.63 64 798.63 64 798.63 63 SG 0.586	ice plat ow throw 379.36 dj choke dj choke 324.10 dj choke 359.79 dj choke dj choke dj choke dj choke dj choke 1415.54 ow via 6 424.93 .000" or ice plat 433.14 .25" orj ns at su 432.71 424.86 424.43 424.13 424.61 brine p 6.	te. ugh 44/ 66.77 to 48 to 50 to 50 to 56 66.49 to 60 68.06 to 62 to 66 17ge ta 69.06 54/64" 70.33 cifice 71.09 lifice ta 71.48 71.91 72.20 72.69	13.75364 64' adj 13.75359 /64". /64". 14.16254 /64". 13.75232 /64". 13.75232 /64". 13.75277 fixed cho 14.98293 plate int 14.57308 late int 14.57293	chol .92 : .25 : .66 : .07 4 .07 4 .07 4 .07 4 .07 4 .07 4 .18 4 .07 4 .07 4 .18 4 .07 4 .18 4 .07 4 .07 4 .18 4 .07 4	ke. 37.60 34.29 39.01 (calc: 41.83 43.27 eter ru 43.96 ter ru calcula 44.41 44.46 44.46 44.49 45.17 45.29 rac 100 45.45	9.49 7.56 0.00 0.00 ulated ra 0.00 0.00 un. 4.74 n. ated rate 12.26 20.59 20.58 20.55 20.55 20.54 0,000ppm.	29.30 29.32 29.32 29.32 29.32 29.32 29.32 29.32 29.34 77b/d) 29.38 29.34 77b/d) 29.38 29.46 29.53 29.60 29.67 29.74	0.00 0.00 0.00 0.00 d). 77.00 77.00 77.00 77.00 77.00 77.00 77.00 77.00 77.00	123.40 123.40 123.40 123.40 124.20 124.20 124.20 125.00 125.00 125.00 125.00 125.00
$\begin{array}{c} 4 - Jul - 0\\ 4 - Jul - 0$	2 20:00 2 20:00 2 20:00 2 20:00 2 20:00 2 20:05 2 20:05 2 20:07 2 20:10 2 20:11 2 20:12 2 20:15 2 20:23 2 20:23 2 20:25 2 20:25 2 20:25 2 20:30 2 20:55 2 21:00 2 21:00 2 21:00 2 21:05	Raised orif Diverted fla 40 938.67 Increased au Increased au 56 881.84 Increased au 60 821.74 Increased au Brine return 66 778.60 Diverted fla 64 794.34 Installed 3 Raised orif 64 797.41 Installed 3 Brine return 64 800.07 64 799.66 64 799.45 64 798.63 64 798.63 64 798.63 64 799.04 64 798.04 64 798.04 64 799.04 64 798.84	ice plat ow throw 379.36 dj choke dj choke 324.10 dj choke 359.79 dj choke dj choke dj choke dj choke ns at su 415.54 ow via 6 424.93 .000" or ice plat 433.14 .25" orj ns at su 432.71 424.86 424.43 424.13 424.61 brine p 6. 425.66	te. ugh 44/ 66.77 to 48 to 50 to 50 to 56 66.49 to 60 68.06 to 62 to 66 17ge ta 69.06 54/64" 70.33 cifice 71.09 lifice pa 71.48 71.99 72.20 72.28 72.69 73.00	13.75364 64' adj 13.75359 /64". /64". 14.16254 /64". 13.75232 /64". 13.75232 /64". /64". nk 124.2 13.75277 fixed cho 14.98293 plate int 14.57308 late int nk 125bb 15.80304 14.98295 14.57293 14.98293 14.57295 14.57295	chol .92 : .92 : .66 : .07 4 .07 4	ke. 37.60 34.29 39.01 (calc ⁻ 41.83 43.27 eter ru calcula 44.41 44.46 44.46 44.64 44.89 45.17 45.29 rac 100 45.45 45.64	9.49 7.56 0.00 0.00 ulated ra 0.00 0.00 un. 4.74 n. ated rate 12.26 20.59 20.58 20.55 20.54 0,000ppm. 20.56 20.52	29.30 29.32 29.32 29.32 29.32 29.32 29.32 29.32 29.32 29.34 77b/d) 29.38 29.46 29.53 29.46 29.53 29.60 29.67 29.74 29.81 29.81	0.00 0.00 0.00 0.00 d). 77.00 77.00 77.00 77.00 77.00 77.00 77.00 77.00 77.00 77.00 77.00 77.00 77.00	123.40 123.40 123.40 123.40 124.20 124.20 124.20 125.00 125.00 125.00 125.00 125.00 125.00
$\begin{array}{c} 4-Jul-0\\ 4-Jul$	2 20:00 2 20:00 2 20:00 2 20:00 2 20:00 2 20:05 2 20:05 2 20:10 2 20:10 2 20:10 2 20:11 2 20:15 2 20:20 2 21:00 2 21:00 2 21:10 2 21:10	Raised orif Diverted fla 40 938.67 Increased au Increased au Increased au 56 881.84 Increased au 60 821.74 Increased au Brine return 66 778.60 Diverted fla 64 794.34 Installed 3 Raised orif 64 797.41 Installed 3 Brine return 64 707.41 64 799.66 64 799.66 64 798.63 64 798.63 64 798.63 64 798.63 64 798.64 64 799.04 64 799.04 64 799.66 64 799.66	ice plat ow throu 379.36 dj choke dj choke 324.10 dj choke 324.10 dj choke 359.79 dj choke dj choke 415.54 ow via 6 424.93 .000" or ice plat 424.93 424.43 424.43 424.43 424.43 424.43 424.43 424.43 424.43 424.43 424.43 424.43 424.5 brine p 6. 425.66 425.85	te. ugh 44/ 66.77 to 48 to 50 to 50 to 56 66.49 to 60 68.06 to 62 to 66 urge ta 69.06 54/64" 70.33 cifice ta 71.09 Urice ta 71.48 71.91 72.20 72.68 72.69 73.00 73.20	13.75364 64' adj 13.75359 /64". /64". 14.16254 /64". 13.75232 /64". 13.75232 /64". /64". 13.75277 fixed chd 14.98293 plate int 14.57308 late int 14.57308 late int 14.57308 late int 14.57308 late int 14.57295 14.57295 14.57295 14.57295	chol .92 : .92 : .66 : .07 4 .07 4	ke. 37.60 34.29 39.01 (calc: 41.83 43.27 eter run calcula 44.40 44.64 44.64 44.64 44.64 44.64 45.17 15.29 rac 100 15.45 15.64 45.78	9.49 7.56 0.00 0.00 ulated ra 0.00 0.00 un. 4.74 n. 4.74 n. 12.26 20.59 20.58 20.55 20.55 20.54 0,000ppm. 20.56 20.52 20.54	29.30 29.32 29.32 29.32 29.32 29.32 29.32 29.32 29.32 29.34 77b/d) 29.38 29.46 29.53 29.46 29.53 29.60 29.67 29.74 29.81 29.88 29.95	0.00 0.00 0.00 0.00 d). 77.00	123.40 123.40 123.40 123.40 124.20 124.20 124.20 125.00 125.00 125.00 125.00 125.00 125.00 125.00 125.00
$\begin{array}{c} 4-Jul-0\\ 4-Jul$	2 20:00 2 20:00 2 20:00 2 20:00 2 20:00 2 20:05 2 20:05 2 20:10 2 20:10 2 20:10 2 20:10 2 20:10 2 20:10 2 20:10 2 20:10 2 20:20 2 21:00 2 21:10 2 21:10 2 21:15	Raised orif Diverted fla 40 938.67 Increased au Increased au 56 881.84 Increased au 60 821.74 Increased au 60 821.74 Increased au Brine return 66 778.60 Diverted fla 64 794.34 Installed 3 Raised orif: 64 797.41 Installed 3 Brine return 64 797.41 Shine return 64 799.66 64 799.66 64 798.63 64 798.63 64 798.63 64 798.63 64 798.63 64 799.04 64 799.66 64 799.66 64 799.66 64 799.66 64 799.66 64 799.66 64 799.66 64 799.66 64 799.66 64 800.07	ice plat ow throu 379.36 dj choke dj choke 324.10 dj choke 359.79 dj choke dj choke	te. ugh 44/ 66.77 to 48 to 50 to 50 to 56 66.49 to 60 68.06 to 62 to 66 urge ta 69.06 54/64" 70.33 cifice 71.09 lifice part 71.48 71.91 72.20 72.68 72.69 73.00 73.20 73.39	13.75364 64' adj 13.75359 /64". /64". 14.16254 /64". 13.75232 /64". 13.75232 /64". 13.75277 fixed chd 14.98293 plate int 14.57308 late int 14.57308 late int 14.57308 late int 14.57308 late int 14.57308 late int 14.57308 late int 14.57295 lat.57295 lat.57295 lat.57295	chol .92 : .25 : .66 : .07 4 .07 4	ke. 37.60 34.29 39.01 (calco 41.83 43.27 eter run calcula 44.41 44.46 44.64 44.64 44.89 45.17 45.29 rac 100 45.45 45.64 45.78 45.96	9.49 7.56 0.00 0.00 ulated ra 0.00 0.00 un. 4.74 n. ated rate 12.26 20.59 20.58 20.55 20.54 0,000ppm. 20.56 20.52 20.54 20.53	29.30 29.32 29.32 29.32 29.32 29.32 29.32 29.32 29.32 29.34 77b/d) 29.38 29.46 29.53 29.60 29.67 29.74 29.81 29.81 29.88 29.95 30.03	0.00 0.00 0.00 0.00 0.00 d). 77.00	123.40 123.40 123.40 123.40 124.20 124.20 124.20 125.00 125.00 125.00 125.00 125.00 125.00 125.00 125.00 125.00 125.00 125.00
$\begin{array}{c} 4-Jul-0\\ 4-Jul$	$\begin{array}{c} 2 & 20:00\\ 2 & 20:00\\ 2 & 20:00\\ 2 & 20:00\\ 2 & 20:05\\ 2 & 20:05\\ 2 & 20:05\\ 2 & 20:05\\ 2 & 20:05\\ 2 & 20:10\\ 2 & 20:10\\ 2 & 20:15\\ 2 & 20:15\\ 2 & 20:15\\ 2 & 20:20\\ 2 & 20:23\\ 2 & 20:23\\ 2 & 20:25\\ 2 & 20:25\\ 2 & 20:30\\ 2 & 20:35\\ 2 & 20:35\\ 2 & 20:35\\ 2 & 20:55\\ 2 & 20:55\\ 2 & 21:00\\ 2 & 21:00\\ 2 & 21:05\\ 2 & 21:10\\ 2 & 21:15\\ 2 & 21:20\\ \end{array}$	Raised orif Diverted fla 40 938.67 Increased au Increased au 56 881.84 Increased au 60 821.74 Increased au 60 821.74 Increased au Brine return 66 778.60 Diverted fla 64 794.34 Installed 3 Raised orif: 64 794.34 Installed 3 Brine return 64 797.41 Installed 3 Brine return 64 797.41 Ga 800.07 64 799.66 64 798.63 64 798.63 64 798.63 64 798.63 64 798.63 64 798.63 64 799.04 64 798.64 64 799.66 64 800.07 64 800.68	ice plat ow throu 379.36 dj choke dj choke 324.10 dj choke 324.10 dj choke 359.79 dj choke 415.54 ow via 415.54 ow via 424.93 .000" or ice plat 424.93 .000" or ice plat 424.43 424.43 424.43 424.43 424.43 424.43 424.43 424.43 424.43 424.43 424.43 424.43 424.43 424.43 424.5 6 425.66 425.85 425.91 426.40	te. ugh 44/ 66.77 to 48 to 50 to 50 to 56 66.49 to 60 68.06 to 62 to 66 urge ta 69.06 54/64" 70.33 cifice 71.09 urge ta 71.48 71.91 72.20 72.68 72.63 0H = 7 72.69 73.00 73.20 73.39 73.58	13.75364 64' adj 13.75359 /64". /64". 14.16254 /64". 13.75232 /64". 13.75232 /64". /64". 13.75277 fixed cho 14.98293 plate int 14.57308 late int 14.57308 late int 14.57308 late int 14.57308 late int 14.57295 14.57293 14.57295 14.57295 14.57295 14.57295 14.57295 14.57295	chol .92 : .25 : .66 : .07 4 .07 4	ke. 37.60 34.29 39.01 (calc: 41.83 43.27 eter run calcula 44.46 44.64 44.64 44.64 44.64 44.64 45.17 15.29 rac 100 15.45 15.64 15.78 15.96 15.96 16.13	9.49 7.56 0.00 0.00 ulated ra 0.00 0.00 un. 4.74 n. ated rate 12.26 20.59 20.58 20.56 20.55 20.54 0,000ppm. 20.56 20.52 20.54 20.53 20.55	29.30 29.32 29.32 29.32 29.32 29.32 29.32 29.32 29.32 29.34 77b/d) 29.38 29.46 29.53 29.60 29.67 29.74 29.81 29.81 29.81 29.81 29.81 29.81 29.95 30.03 30.10	0.00 0.00 0.00 0.00 0.00 0.00 0.00 77.00	123.40 123.40 123.40 123.40 124.20 124.20 124.20 125.00 125.00 125.00 125.00 125.00 125.00 125.00 125.00 125.00 125.00 125.00 125.00 125.00 125.00 125.00 125.00
$\begin{array}{c} 4-Jul-0\\ 4-Jul$	2 20:00 2 20:00 2 20:00 2 20:00 2 20:00 2 20:00 2 20:00 2 20:05 2 20:07 2 20:10 2 20:10 2 20:10 2 20:10 2 20:10 2 20:10 2 20:20 2 21:00 2 21:20 2 21:20	Raised orif Diverted fla 40 938.67 Increased au Increased au 56 881.84 Increased au 60 821.74 Increased au 60 821.74 Increased au Brine return 66 778.60 Diverted fla 64 794.34 Installed 3 Raised orif: 64 797.41 Installed 3 Brine return 64 707.41 Installed 3 Brine return 64 799.66 64 799.66 64 799.65 64 798.63 64 798.63 64 798.63 64 798.63 64 799.04 64 798.64 64 799.66 64 800.07 64 800.68 64 800.68	ice plat ow throu 379.36 dj choke dj choke 324.10 dj choke 324.10 dj choke 359.79 dj choke 415.54 ow via 415.54 ow via 424.93 .000" or ice plat 423.14 .25" or ins at su 424.43 424.43 424.43 424.43 424.43 424.43 424.43 424.43 424.43 424.43 424.43 424.43 424.43 424.43 424.566 425.666 425.85 425.91 426.40 427.44	te. ugh 44/ 66.77 to 48 to 50 to 50 to 56 66.49 to 60 to 62 to 66 urge ta 69.06 54/64" 70.33 cifice ce. 71.09 purge ta 71.48 71.91 72.20 72.68 72.69 73.00 73.20 73.39 73.58 73.60	13.75364 64' adj 13.75359 /64". /64". 14.16254 /64". 13.75232 /64". 13.75232 /64". /64". 13.75277 fixed chd 14.98293 plate inton 14.57308 late inton 14.57308 late inton 14.98293 14.57293 14.98294 ,Cl from 14.57295 14.57295 14.57295 14.57295 14.57295	chol .92 .25 .66 .18 .07 .07 .07 .07 .07 .07 .07 .07 .07 .07	ke. 37.60 34.29 39.01 (calc 41.83 43.27 eter run calcula 44.41 44.46 44.49 45.17 45.29 rac 100 45.45 45.64 45.78 45.78 45.96 15.45 15.64 45.78 45.96 16.13 16.30	9.49 7.56 0.00 0.00 ulated ra 0.00 0.00 un. 4.74 n. 4.74 n. 12.26 20.59 20.58 20.55 20.54 20.55 20.54 20.55 20.54 20.55 20.54 20.55 20.54 20.55 20.55 20.55 20.55 20.55	29.30 29.32 29.32 29.32 29.32 29.32 29.32 29.32 29.32 29.32 29.34 77b/d) 29.38 29.46 29.53 29.60 29.67 29.74 29.81 29.81 29.88 29.95 30.03 30.10 30.17	0.00 0.00 0.00 0.00 0.00 0.00 77.00	123.40 123.40 123.40 123.40 124.20 124.20 124.20 125.00 125.00 125.00 125.00 125.00 125.00 125.00 125.00 125.00 125.00 125.00 125.00 125.00 125.00 125.00 125.00
$\begin{array}{c} 4-Jul-0\\ 4-Jul$	2 20:00 2 20:00 2 20:00 2 20:00 2 20:00 2 20:00 2 20:00 2 20:05 2 20:07 2 20:10 2 20:10 2 20:10 2 20:10 2 20:10 2 20:10 2 20:20 2 21:00 2 21:20 2 21:20	Raised orif Diverted fla 40 938.67 Increased au Increased au 56 881.84 Increased au 60 821.74 Increased au 60 821.74 Increased au Brine return 66 778.60 Diverted fla 64 794.34 Installed 3 Raised orif: 64 794.34 Installed 3 Brine return 64 797.41 Installed 3 Brine return 64 797.41 Ga 800.07 64 799.66 64 798.63 64 798.63 64 798.63 64 798.63 64 798.63 64 798.63 64 799.04 64 798.64 64 799.66 64 800.07 64 800.68	ice plat ow throu 379.36 dj choke dj choke 324.10 dj choke 324.10 dj choke 359.79 dj choke 415.54 ow via 415.54 ow via 424.93 .000" or ice plat 423.14 .25" or ins at su 424.43 424.43 424.43 424.43 424.43 424.43 424.43 424.43 424.43 424.43 424.43 424.43 424.43 424.43 424.566 425.666 425.85 425.91 426.40 427.44	te. ugh 44/ 66.77 to 48 to 50 to 50 to 56 66.49 to 60 to 62 to 66 urge ta 69.06 54/64" 70.33 cifice ce. 71.09 purge ta 71.48 71.91 72.20 72.68 72.69 73.00 73.20 73.39 73.58 73.60	13.75364 64' adj 13.75359 /64". /64". 14.16254 /64". 13.75232 /64". 13.75232 /64". /64". 13.75277 fixed chd 14.98293 plate inton 14.57308 late inton 14.57308 late inton 14.98293 14.57293 14.98294 ,Cl from 14.57295 14.57295 14.57295 14.57295 14.57295	chol .92 .25 .66 .18 .07 .07 .07 .07 .07 .07 .07 .07 .07 .07	ke. 37.60 34.29 39.01 (calc 41.83 43.27 eter run calcula 44.41 44.46 44.49 45.17 45.29 rac 100 45.45 45.64 45.78 45.78 45.96 15.45 15.64 45.78 45.96 16.13 16.30	9.49 7.56 0.00 0.00 ulated ra 0.00 0.00 un. 4.74 n. 4.74 n. 12.26 20.59 20.58 20.55 20.54 20.55 20.54 20.55 20.54 20.55 20.54 20.55 20.54 20.55 20.55 20.55 20.55 20.55	29.30 29.32 29.32 29.32 29.32 29.32 29.32 29.32 29.32 29.32 29.34 77b/d) 29.38 29.46 29.53 29.60 29.67 29.74 29.81 29.81 29.88 29.95 30.03 30.10 30.17	0.00 0.00 0.00 0.00 0.00 0.00 77.00	123.40 123.40 123.40 123.40 124.20 124.20 124.20 125.00 125.00 125.00 125.00 125.00 125.00 125.00 125.00 125.00 125.00 125.00 125.00 125.00 125.00 125.00 125.00

4-Jul-02 21:30 64 801.70 425.97 73.93 14.16296.69 46.45 20.56 30.24 38.00 125.40 4-Jul-02 21:35 64 800.48 425.60 73.93 14.16295.95 46.59 20.56 38.00 125.40 30.31 4-Jul-02 21:40 30.38 64 800.68 425.78 74.02 14.57296.69 46.69 20.53 38.00 125.40 4-Jul-02 21:45 Brine returns at surge tank 126.2bbls (calculated rate 77b/d) 64 800.27 425.91 4-Jul-02 21:45 74.09 14.57297.06 46.78 30.45 77.00 126.20 20.52 4-Jul-02 21:50 64 800.89 426.46 74.24 13.75296.38 46.88 20.49 30.53 77.00 126.20 4-Jul-02 21:55 64 800.48 425.91 74.28 14.16295.95 47.02 20.53 30.60 77.00 126.20 Jul-02 22:00 Brine returns at surge tank 126.7bbls (calculated rate 48b/d). 64 800.89 426.52 74.44 14.16296.07 47.08 30.67 20.52 48.00 126.70 4-Jul-02 22:05 64 800.68 425.85 74.61 14.16296.69 47.30 20.51 30.74 48.00 126.70 4-Jul-02 22:10 64 801.29 425.60 74.71 14.16296.62 47.34 20.51 30.81 48.00 126.70 4-Jul-02 22:15 64 801.29 425.66 74.79 14.16296.38 47.39 30.88 20.51 48.00 126.70 4-Jul-02 22:20 74.85 13.75296.32 47.53 64 801.70 425.78 20.50 30.95 48.00 126.70 4-Jul-02 22:25 64 800.89 425.91 74.80 13.34296.99 47.55 20.52 31.02 48.00 126.70 74.94 13.75296.62 47.61 4-Jul-02 22:30 64 801.70 426.15 20.50 31.09 48.00 126.70 4-Jul-02 22:35 64 802.72 425.91 75.01 13.75296.69 47.67 20.54 31.17 48.00 126.70 4-Jul-02 22:40 64 801.90 425.91 75.09 13.75296.69 47.73 20.51 31.24 48.00 126.70 4-Jul-02 22:45 75.11 13.75296.01 47.73 20.54 64 801.29 425.60 31.31 48.00 126.70 64 801.90 425.29 4-Jul-02 22:50 75.44 13.75295.64 47.95 20.50 31.38 48.00 126.70 4-Jul-02 22:55 64 801.09 424.74 75.42 13.34295.40 47.99 20.48 31.45 48.00 126.70 4-Jul-02 23:00 BS&W = 100% brine pH = 7 ,Cl from refrac 100,000ppm. 4-Jul-02 23:00 Draeger showed 1.5 % CO2 by volume,0ppm H2S. 4-Jul-02 23:00 Exal commenced taking 3rd PVT sample No. 1-21 (gas bottle No. 0687-C1-F). 4-Jul-02 23:00 Sample No. 1-22 (0.5 ltr water) and 1-23 (4 ltr water) taken from sep. 4-Jul-02 23:00 Brine returns at surge tank 127.2bbls (calculated rate 48b/d). 4-Jul-02 23:00 64 801.29 424.93 75.39 13.75295.15 47.99 20.49 31.52 48.00 127.20 4-Jul-02 23:05 64 801.90 425.23 75.45 13.75295.89 48.11 20.47 31.59 48.00 127.20 4-Jul-02 23:10 64 802.52 425.72 75.44 13.75295.77 48.11 20.49 31.66 48.00 127.20 4-Jul-02 23:15 Completed taking 3rd PVT sample. 4-Jul-02 23:15 Brine returns at surge tank 127.4bbls (calculated rate 19b/d). 64 801.90 425.05 75.52 13.34295.71 48.14 4-Jul-02 23:15 31.74 19.00 127.40 20.48 64 801.09 425.23 4-Jul-02 23:20 75.59 12.93295.83 48.25 20.47 31.81 19.00 127.40 4-Jul-02 23:25 64 801.50 425.23 75.70 13.75295.95 48.35 20.44 31.88 19.00 127.40 4-Jul-02 23:30 Brine returns at surge tank 127.5bbls (calculated rate 10b/d). 64 800.48 424.62 4-Jul-02 23:30 75.83 12.93295.64 48.48 20.45 10.00 127.50 31.95 4-Jul-02 23:35 64 800.89 424.56 75.75 12.93295.71 48.51 20.47 32.02 10.00 127.50 64 799.86 423.94 4-Jul-02 23:40 75.83 12.93295.22 48.57 20.43 32.09 10.00 127.50 75.90 12.93295.09 48.69 75.61 12.93295.03 48.52 √-Jul-02 23:45 64 799.66 424.19 20.43 32.16 10.00 127.50 64 800.68 424.37 Jul-02 23:50 20.43 32.23 10.00 127.50 4-Jul-02 23:55 64 799.45 424.01 75.69 12.93295.09 48.57 20.39 32.30 10.00 127.50 5-Jul-02 0:00 BS&W = 100% brine pH = 7 ,Cl from refrac 100,000ppm. 5-Jul-02 0:00 Gas SG 0.586. 5-Jul-02 0:00 Water SG 1.083 @ 52°F. 5-Jul-02 0:00 Brine returns at surge tank 128bbls (calculated rate 48b/d). 64 799.86 424.31 5-Jul-02 0:00 75.80 12.93294.66 48.69 20.39 32.37 48.00 128.00 75.98 12.93295.03 48.76 75.75 12.93295.03 48.81 5-Jul-02 0:05 64 798.63 424.13 20.38 32.44 48.00 128.00 5-Jul-02 64 799.04 423.88 0:10 20.40 32.52 48.00 128.00 0:15 Brine returns at surge tank 128.2bbls (calculated rate 19b/d). 5-Jul-02 0:15 64 798.22 423.52 75.72 12.52294.42 48.64 5-Jul-02 20.35 32.59 19.00 128.20 64 798.84 423.58 76.10 12.12295.15 48.90 75.96 12.12291.66 48.89 5-Jul-02 0:20 20.35 32.66 19.00 128.20 5-Jul-02 0:25 64 797.00 421.12 20.32 32.73 19.00 128.20 5-Jul-02 0:30 Brine returns at surge tank 128.7bbls (calculated rate 48b/d). 0:30 5-Jul-02 64 797.21 421.55 75.99 12.12291.78 48.86 32.80 48.00 128.70 20.34 5-Jul-02 0:35 64 797.82 421.68 76.01 12.52291.96 48.91 20.33 32.87 48.00 128.70 5-Jul-02 0:40 64 796.80 421.37 76.09 12.12291.96 48.99 20.32 32.94 48.00 128.70 5-Jul-02 0:45 Brine returns at surge tank 129.1bbls (calculated rate 38b/d). 64 797.21 421.98 75.99 12.52293.44 49.10 20.27 5-Jul-02 0:45 38.00 129.10 33.01 5-Ju1-02 0:50 64 796.80 423.27 76.07 12.52294.48 49.17 20.30 38.00 129.10 33.08 0:55 64 797.21 423.02 76.19 12.12294.23 49.23 20.26 1:00 BS&W = 100% brine pH = 7 ,Cl from refrac 92,000ppm. 5-Jul-02 38.00 129.10 33.15 5-Jul-02 5-Jul-02 1:00 Gas SG 0.586. 5-Jul-02 1:00 Water SG 1.080 @ 54°F. 5-Jul-02 1:00 Brine returns at surge tank 129.3bbls (calculated rate 19b/d). 64 796.39 423.15 64 796.80 422.90 5-Jul-02 1:00 76.14 12.52293.99 49.23 20.27 33.22 19.00 129.30 5-Jul-02 76.24 12.12294.72 49.32 1:05 20.27 19.00 129.30 33.29 5-Jul-02 1:10 64 796.18 423.45 76.08 12.12294.66 49.25 19.00 129.30 20.27 33.36 5-Jul-02 1:15 Brine returns at surge tank 129.4bbls (calculated rate 10b/d). 64 797.00 422.53 76.26 12.12293.68 49.30 76.15 12.12294.66 49.38 76.29 12.52294.23 49.35 5-Jul-02 1:15 20.29 33.43 10.00 129.40 -Ju1-02 1:20 64 796.18 422.90 20.28 33.50 10.00 129.40)-Jul-02 64 796.80 423.15 1:25 10.00 129.40 20.26 33.57 5-Jul-02 1:30 Brine returns at surge tank 129.8bbls (calculated rate 38b/d). 1:30 5-Jul-02 64 796.80 422.17 76.31 12.12293.68 49.43 20.26 33.64 38.00 129.80 64 797.61 422.78 64 796.59 422.04 76.31 12.12293.37 49.40 76.17 12.52293.50 49.30 5-Jul-02 1:35 20.31 38.00 129.80 33.71 5-Jul-02 1:4020.31 33.78 38.00 129.80 5-Jul-02 1:45 Brine returns at surge tank 130.2bbls (calculated rate 38b/d).

5-Jul-02 1:45 64 796.18 421.25 76.41 12.52292.52 49.39 20.28 33.85 38.00 130.20 64 795.57 421.61 64 796.59 422.59 5-Jul-02 76.56 12.12292.39 49.54 1:50 20.25 33.93 38.00 130.20 1:55 5-Jul-02 76.64 12.52293.99 49.65 20.25 34.00 38.00 130.20 5-Jul-02 1:59 Raised orifice plate. 2:00 BS&W = 100% brine pH = 7 ,Cl from refrac 96,000ppm. 2:00 Diverted flow through 66/64'' adj choke. 5-Jul-02 5-Jul-02 5-Ju1-02 2:00 66 795.77 417.81 76.34 12.12286.94 49.48 34.04 38.00 130.20 12.142:01 Increased adj choke to 70/64". 2:02 Increased adj choke to 74/64". }Jul-02 ວ-Jul-02 5-Jul-02 2:03 Increased adj choke to 78/64". 5-Jul-02 2:04 Increased adj choke to 82/64". 5-Jul-02 2:05 Increased adj choke to 86/64". 86 686.20 520.72 74.41 12.12357.65 53.76 5-Jul-02 2:05 0.00 34.04 38.00 130.20 5-Jul-02 2:07 Increased adj choke to 90/64". 2:08 Increased adj choke to 94/64". 5-Jul-02 2:09 Increased adj choke to 98/64". 2:10 Increased adj choke to 102/64" 5-Jul-02 5-Jul-02 2:10 102 663.51 543.78 74.52 11.30374.88 56.44 5-Ju1-02 0.00 34.04 38.00 130.20 5-Jul-02 2:11 Increased adj choke to 106/64". 2:13 Increased adj choke to 110/64" 2:15 118 637.34 537.53 74.34 11.30 5-Jul-02 74.34 11.30363.90 58.05 5-Jul-02 0.00 34.04 38.00 130.20 2:17 Increased adj choke to 128/64". 5-Jul-02 5-Jul-02 2:19 Opened bypass valve on choke manifold. 2:20 128 617.10 559.97 73.93 10.48381.69 59.20 5-Ju1-02 0.00 34.04 38.00 130.20 2:24 Installed 3.750" orifice plate into meter run. 2:25 128 622.62 567.39 74.19 11.30393.77 60.31 5-Jul-02 5-Jul-02 8.43 34.07 38.00 130.20 5-Jul-02 2:30 Brine returns at surge tank 131.5bbls (calculated rate 125b/d). 2:30 128 619.76 564.14 74.15 11.30388.93 60.51 2:35 128 622.01 565.74 74.47 11.30389.54 60.86 5-Jul-02 27.25 34.16 125.00 131.50 5-Jul-02 27.13 34.26 125.00 131.50 5-Jul-02 2:40 128 623.44 568.07 74.24 10.48392.36 61.14 34.35 125.00 131.50 27.28 5-Jul-02 2:45 Brine returns at surge tank 132.1bbls (calculated rate 58b/d). 27.39 34.45 5-Jul-02 2:45 128 625.07 569.42 74.46 11.30394.26 61.32 58.00 132.10 5-Jul-02 2:50 128 625.28 569.11 74.44 10.48393.22 61.53 27.42 34.54 58.00 132.10 5-Jul-02 2:55 128 625.07 569.66 74.44 10.48393.52 61.57 27.4134.64 58.00 132.10 5-Jul-02 3:00 BS&W = 100% brine pH = 7 ,Cl from refrac 100,000ppm. 3:00 Gas SG 0.586. Water SG 1.082 @ 58°F. 5-Jul-02 3:00 Draeger showed 0.1 % CO2 by volume, 0ppm H2S. 3:00 Brine returns at surge tank 132.9bbls (calculated rate 77b/d). 3:00 128 626.30 570.77 74.58 10.06394.26 61.79 27.46 34.73 77 5-Jul-02 5-Jul-02 Jul-02 74.58 10.06394.26 61.79 77.00 132.90 3:05 128 625.48 570.09 74.61 10.48393.03 61.90 34.83 77.00 132.90 5-Jul-02 27.52 5-Jul-02 3:10 128 625.69 570.52 77.00 132.90 74.79 10.48394.87 62.08 27.48 34.92 3:15 Brine returns at surge tank 133.5bbls (calculated rate 58b/d). 3:15 128 625.89 570.70 74.77 10.06394.32 62.07 27.60 35.02 58 5-Jul-02 5-Jul-02 58.00 133.50 74.73 10.88395.98 62.22 58.00 133.50 5-Jul-02 3:20 128 626.71 571.32 27.58 35.11 5-Jul-02 3:25 128 626.71 571.44 74.83 10.06395.30 62.26 27.59 35.21 58.00 133.50 5-Jul-02 3:30 Brine returns at surge tank 134.3bbls (calculated rate 77b/d). 74.93 10.06395.98 62.33 75.04 11.30396.04 62.54 5-Ju1-02 3:30 128 627.32 571.62 27.64 35.31 77.00 134.30 3:35 128 629.77 574.14 5-Jul-02 27.64 77.00 134.30 35.40 75.11 10.48396.59 62.54 5-Jul-02 3:40 128 627.53 572.11 27.66 35.50 77.00 134.30 5-Jul-02 3:45 Brine returns at surge tank 134.5bbls (calculated rate 19b/d). 75.04 10.06396.96 62.56 74.84 10.48397.33 62.46 3:45 128 627.94 572.30 19.00 134.50 5-Jul-02 27.70 35.59 3:50 128 628.95 573.40 5-Jul-02 27.70 35.69 19.00 134.50 3:55 128 629.77 574.20 74.95 10.06398.31 62.59 5-Jul-02 27.79 35.79 19.00 134.50 4:00 BS&W = 100% brine pH = 7 ,Cl from refrac 100,000ppm. 5-Jul-02 5-Jul-02 4:00 Gas SG 0.586. Water SG 1.078 @ 61°F. 4:00 Brine returns at surge tank 134.8bbls (calculated rate 29b/d). 5-Jul-02 4:00 128 629.98 574.75 75.11 10.48398.92 62.70 $5 - \pi u 1 - 02$ 35.88 27.81 29.00 134.80 5-Jul-02 4:05 128 630.39 575.18 75.26 10.48398.43 62.77 27.86 29.00 134.80 35.98 75.23 10.48399.04 62.89 5-Jul-02 4:10 128 630.18 575.00 27.85 36.08 29.00 134.80 5-Jul-02 4:15 Brine returns at surge tank 135.1bbls (calculated rate 29b/d). 4:15 128 629.98 574.75 5-Jul-02 75.20 10.48398.86 62.87 27.90 36.17 29.00 135.10 29.00 135.10 4:20 128 630.39 575.24 75.16 10.48399.29 62.77 5-Jul-02 27.86 36.27 5-Ju1-02 4:25 128 630.39 574.88 75.09 10.48398.98 62.77 27.85 36.37 29.00 135.10 5-Jul-02 4:30 Brine returns at surge tank 135.4bbls (calculated rate 29b/d). 75.03 10.48399.29 62.73 75.23 10.06399.23 62.86 29.00 135.40 29.00 135.40 5-Jul-02 4:30 128 630.18 575.00 27.87 36.46 4:35 128 631.41 576.41 5-Jul-02 27.88 36.56 5-Jul-02 4:40 128 630.80 575.61 74.98 10.06399.66 62.65 27.93 36.66 29.00 135.40 5-Jul-02 4:45 Brine returns at surge tank 135.9bbls (calculated rate 48b/d). Jul-02 Jul-02 75.33 10.06399.84 62.89 75.18 10.06399.72 62.87 27.94 4:45 128 630.59 575.73 36.75 48.00 135.90 4:50 128 631.21 576.16 48.00 135.90 48.00 135.90 27.98 36.85 27.90 4:55 128 631.62 576.22 75.30 10.48400.33 62.93 5-Ju1-02 36.95 5-Jul-02 5:00 BS&W = 100% brine pH = 7 ,Cl from refrac 100,000ppm. 5-Jul-02 5:00 Brine returns at surge tank 136.3bbls (calculated rate 38b/d). 5:00 128 631.41 576.35 5:05 128 632.02 576.47 75.20 10.88400.27 62.96 75.32 10.48399.66 62.96 5-Jul-02 27.91 37.05 38.00 136.30 5-Jul-02 27.92 37.14 38.00 136.30

5-Jul-02 5:10 128 631.41 576.22 75.25 10.48400.95 62.91 27.90 37.24 38.00 136.30 5-Jul-02 5:15 Brine returns at surge tank 136.9bbls (calculated rate 58b/d). 5-Jul-02 5:15 128 631.41 576.53 75.30 10.48400.70 62.96 37.34 58.00 136.90 27.91 75.22 11.30401.01 62.89 5-Ju1-02 5:20 128 631.62 576.53 27.95 58.00 136.90 37.43 5-Jul-02 5:25 128 631.00 575.98 75.21 10.88400.39 62.93 27.98 37.53 58.00 136.90 5-Ju1-02 5:30 Brine returns at surge tank 137.3bbls (calculated rate 38b/d). 75.33 10.48400.21 62.93 75.33 10.48400.21 63.07 5-Jul-02 5:30 128 631.41 576.35 27.98 37.63 38.00 137.30 -Ju1-02 5:35 128 631.82 576.59 27.91 37.72 38.00 137.30 Jul-02-ک 5:40 128 631.41 576.28 37.82 75.42 10.48400.39 63.10 27.99 38.00 137.30 5-Jul-02 5:45 Brine returns at surge tank 137.8bbls (calculated rate 48b/d). 5-Jul-02 5:45 128 631.82 576.84 75.28 10.48401.01 63.12 28.00 37.92 48.00 137.80 5-Jul-02 5:50 128 631.82 577.02 75.65 10.88400.64 63.27 27.95 38.02 48.00 137.80 5-Jul-02 5:55 128 632.23 576.96 75.54 10.48400.52 63.26 27.97 48.00 137.80 38.11 5-Jul-02 6:00 BS&W = 100% brine pH = 7 ,Cl from refrac 99,000ppm. 5-Jul-02 6:00 Brine returns at surge tank 138.3bbls (calculated rate 38b/d) 75.68 10.06400.64 63.30 75.48 10.48400.58 63.30 5-Ju1-02 6:00 192 631.82 577.02 27.90 38.21 48.00 138.30 6:05 192 632.23 577.02 5-Jul-02 27.93 38.30 48.00 138.30 5-Jul-02 6:10 192 632.02 577.02 48.00 138.30 75.54 10.48401.62 63.32 27.94 38.40 5-Jul-02 6:15 Brine returns at surge tank 138.8bbls (calculated rate 48b/d). 6:15 192 632.64 576.96 6:20 192 632.23 577.08 5-Jul-02 38.50 75.59 10.88401.01 63.30 48.00 138.80 27.93 75.64 10.48401.38 63.40 5-Jul-02 27.96 38.59 48.00 138.80 6:25 192 631.82 577.02 5-Jul-02 75.59 10.06401.38 63.29 28.03 38.69 48.00 138.80 5-Jul-02 6:30 Brine returns at surge tank 139.1bbls (calculated rate 29b/d). 5-Jul-02 6:30 192 631.82 577.08 75.64 10.48401.19 63.46 27.92 38.79 29.00 139.10 5-Jul-02 6:35 192 631.62 577.02 75.65 10.06401.31 63.43 28.01 38.89 29.00 139.10 6:40 192 633.45 578.37 75.66 10.48400.64 63.41 5-Jul-02 27.96 38.98 29.00 139.10 5-Jul-02 6:45 Brine returns at surge tank 139.5bbls (calculated rate 38b/d). 5-Jul-02 6:45 192 631.41 577.02 75.63 10.06401.38 63.39 39.08 28.00 38.00 139.50 5-Jul-02 6:50 192 631.82 576.96 75.66 10.48400.64 63.46 75.66 10.06400.27 63.42 27.98 39.18 38.00 139.50 6:55 192 631.21 576.65 5-Jul-02 28.01 39.27 38.00 139.50 5-Jul-02 7:00 BS&W = 100% brine pH = 6 ,Cl from refrac 100,000ppm. 7:00 Gas SG 0.586. Water SG 1.082 @ 63°F. 5-Jul-02 7:00 Brine returns at surge tank 139.8bbls (calculated rate 29b/d). 7:00 192 631.62 577.02 75.74 10.48400.58 63.41 27.95 39.37 29 5-Jul-02 5-Jul-02 29.00 139.80 5-Jul-02 7:05 192 632.84 578.13 75.59 10.88402.29 63.42 39.47 29.00 139.80 27.99 39.57 5-Jul-02 7:10 192 632.64 577.39 75.53 13.75401.93 63.36 27.99 29.00 139.80 7:15 Brine returns at surge tank 140bbls (calculated rate 19b/d). 5-Jul-02 75.64 12.52401.31 63.35 75.34 12.93401.68 63.34 5-Jul-02 7:15 192 631.82 576.90 28.01 39.66 19.00 140.00)-Jul-02 7:20 192 632.84 577.76 28.03 39.76 19.00 140.00 5-Jul-02 7:25 192 632.43 577.14 75.64 13.34401.31 63.43 19.00 140.00 27.97 39.86 5-Jul-02 7:30 Brine returns at surge tank 142bbls (calculated rate 19b/d). 75.72 13.34401.38 63.46 75.72 12.93400.64 63.46 5-Jul-02 7:30 192 632.64 577.51 19.00 142.00 27.96 39.95 5-Jul-02 7:35 192 632.64 577.33 28.01 40.05 19.00 142.00 5-Jul-02 7:40 192 631.82 577.33 75.71 12.93401.56 63.54 28.04 40.15 19.00 142.00 5-Jul-02 7:45 Brine returns at surge tank 142.4bbls (calculated rate 38b/d). 75.63 12.93401.62 63.41 75.82 12.93401.62 63.53 5-Jul-02 7:45 192 632.43 577.70 28.04 40.25 38.00 142.40 5-Jul-02 7:50 192 632.23 577.33 28.02 40.34 38.00 142.40 38.00 142.40 75.68 12.12401.50 63.45 5-Jul-02 7:55 192 632.84 577.63 28.0340.44 5-Jul-02 8:00 BS&W = 100% brine pH = 7 ,Cl from refrac 100,000ppm. 5-Jul-02 8:00 Brine returns at surge tank 142.8bbls (calculated rate 38b/d). 75.56 12.93401.62 63.46 75.58 12.12401.50 63.52 5-Jul-02 8:00 192 633.04 578.06 28.06 40.54 38.00 142.80 38.00 142.80 5-Jul-02 8:05 192 632.43 577.63 28.00 40.64 5-Jul-02 8:10 192 632.64 577.63 75.79 12.52401.31 63.42 27.89 40.73 38.00 142.80 5-Jul-02 8:15 Brine returns at surge tank 143.2bbls (calculated rate 38b/d). 75.71 12.12401.99 63.57 75.64 12.12401.50 63.51 75.65 12.52401.19 63.50 5-Jul-02 8:15 192 632.64 577.82 28.02 40.83 38.00 143.20 5-Jul-02 8:20 192 632.02 577.27 28.00 40.93 38.00 143.20 5-Jul-02 8:25 192 633.25 578.06 38.00 143.20 28.00 41.02 5-Jul-02 8:30 Brine returns at surge tank 143.5bbls (calculated rate 29b/d). 75.56 12.52401.68 63.43 75.56 12.52403.03 63.43 75.79 12.12402.66 63.46 28.05 5-Jul-02 8:30 192 632.43 577.57 41.12 29.00 143.50 8:35 192 633.25 578.25 29.00 143.50 29.00 143.50 5-Jul-02 28.02 41.22 8:40 192 634.48 580.03 5-Jul-02 28.02 41.32 5-Jul-02 8:45 Brine returns at surge tank 144.1bbls (calculated rate 58b/d). 5-Jul-02 8:45 192 631.41 577.21 75.68 12.12401.01 63.50 28.00 41.41 58.00 144.10 8:50 192 632.64 578.00 8:55 192 633.66 578.74 58.00 144.10 5-Jul-02 75.81 12.12401.31 63.53 27.94 41.51 5-Jul-02 58.00 144.10 75.91 12.12403.21 63.51 28.06 41.61 5-Jul-02 9:00 BS&W = 100% brine pH = 7 ,Cl from refrac 100,000ppm. 5-Jul-02 9:00 Gas SG 0.582. Water SG 1.082 @ 63°F. 9:00 Brine returns at surge tank 144.6bbls (calculated rate 48b/d). 5-Jul-02 75.82 12.52401.38 63.57 76.06 12.52401.31 63.62 `-Jul-02 9:00 192 632.84 577.76 41.71 48.00 144.60 28.06 9:05 192 632.64 577.76 ∕-Ju1-02 48.00 144.60 28.15 41.80 75.86 12.12400.95 63.67 5-Jul-02 9:10 192 631.62 577.21 28.07 41.90 48.00 144.60 5-Jul-02 9:15 Brine returns at surge tank 144.8bbls (calculated rate 19b/d). 5-Jul-02 9:15 192 633.66 578.43 75.85 12.12400.64 63.62 28.02 42.00 19.00 144.80 5-Jul-02 9:20 192 632.43 577.39 75.60 12.52401.31 63.52 28.09 42.10 19.00 144.80 5-Jul-02 9:25 192 632.84 577.88 75.85 11.70401.99 63.63 28.15 42.19 19.00 144.80

7 00								.		
5-Ju1-02	9:30	Brine retur	ms at s	urge ta	ank 145	.2bbls	s (calc			
5-Ju1-02		192 632.64						28.07	42.29	38.00 145.20
5-Ju1-02		192 633.04						28.10	42.39	38.00 145.20
5-Jul-02		192 634.07			12.124			28.14	42.49	38.00 145.20
5-Jul-02	9:45	Brine retur	ms at s	urge ta	ank 145	.7bbls	s (calc			
5-Jul-02		192 633.04						28.17	42.58	19.00 145.70
-5-Jul-02		192 633.25			12.124			28.12	42.68	19.00 145.70
-Jul-02		Sample No.								
		192 632.23						28.20	42.78	19.00 145.70
5-Ju1-02	10:00	BS & W = 100 %	brine	pH = 7	,Cl fr	om ref	Erac 10	0,000ppm.		
		Well shut i								
5-Jul-02		0 641.43			15.804			22.55	42.86	0.00 145.70
5-Jul-02		0 958.09	0.16	78.78			38.88	0.00	42.86	0.00 145.70
5-Jul-02		0 959.73	0.16	74.79			45.08	0.00	42.86	0.00 145.70
5-Jul - 02		0 960.34	0.47	72.50	12.12	2.68	48.51	0.00	42.86	0.00 145.70
5-Jul-02		0 961.57	0.47	70.63			50.57	0.00	42.86	0.00 145.70
5-Jul-02		0 962.79	0.65	68.81			51.86	0.00	42.86	0.00 145.70
5-Jul-02		0 963.41	0.16	66.98		3.11	52.81	0.00	42.86	0.00 145.70
5-Jul-02	10:35	0 963.41	0.10	65.47	11.70	2.68	53.43	0.00	42.86	0.00 145.70
5-Jul-02		0 963.61	0.00	64.13	11.30	2.61	53.96	0.00	42.86	0.00 145.70
5-Jul-02	10:45	0 964.43	0.10	63.08	11.30	2.68	54.48	0.00	42.86	0.00 145.70
5-Jul-02		0 964.84	0.00	62.05	10.88	2.49	54.81	0.00	42.86	0.00 145.70
5-Jul-02	10:55	0 964.23	0.00	61.39	11.30		55.17	0.00	42.86	0.00 145.70
5-Jul-02	11:00	0 964.02	0.00	61.04	11.30	2.55	55.69	0.00	42.86	0.00 145.70
5-Jul-02	11:05	0 966.68	0.00	60.88	11.70	2.61	56.43	0.00	42.86	0.00 145.70
5-Jul-02	11:10	0 967.09	0.22	60.45	10.48	2.98	56.93	0.00	42.86	0.00 145.70
5-Jul-02	11:15	0 967.49	0.22	60.09	10.88	2.92	57.19	0.00	42.86	0.00 145.70
5-Jul-02	11:20	0 966.88	0.10	59.69	10.48	2.86	57.46	0.00	42.86	0.00 145.70
5-Jul-02	11:25	0 967.09	0.16	59.42		2.74	57.71	0.00	42.86	0.00 145.70
5-Jul-02	11:30	0 967.70	0.41	59.18	10.48	2.92	57.91	0.00	42.86	0.00 145.70
5-Ju1-02	11:35	0 967.90	0.41	58.97		2.80	58.02	0.00	42.86	0.00 145.70
5-Jul-02	11:40	0 968.11	0.28	58.76	10.88	2.86	58.06	0.00	42.86	0.00 145.70
5-Jul-02		0 966.88	0.16	58.74	10.88	2.92	58.34	0.00	42.86	0.00 145.70
5-Jul-02	11:50	0 967.49	0.00	59.02	10.88	2.86	59.02	0.00	42.86	0.00 145.70
5-Jul-02		0 968.31	0.10	59.40	11.30	2.92	59.77	0.00	42.86	0.00 145.70
5-Jul-02	12:00	0 969.13	0.00	59.64	10.88	2.68	60.53	0.00	42.86	0.00 145.70
5-Jul-02	12:05	0 969.75	0.00	59.79	10.48	2.61	61.14	0.00	42.86	0.00 145.70
/~~~Jul-02		0 969.75	0.16	59.90	10.48	2.61	61.73	0.00	42.86	0.00 145.70
)-Jul-02	12:15	0 970.36	0.00	60.05	11.30	2.68	62.31	0.00	42.86	0.00 145.70
5-Jul-02		0 969.95	0.04	60.20	10.48	2.92	62.77	0.00	42.86	0.00 145.70
5-Jul-02		0 969.75	0.00	60.38	11.30	2.68	63.21	0.00	42.86	0.00 145.70
5-Jul-02	12:30	0 969.75	0.00	60.49	10.48	2.68	63.58	0.00	42.86	0.00 145.70
5-Jul-02	12:35	0 970.77	0.00	60.63	11.30	2.68	63.81	0.00	42.86	0.00 145.70
5-Jul-02		0 969.95	0.00	60.70	10.06	2.92	63.92	0.00	42.86	0.00 145.70
5-Jul-02		0 969.54	0.00	60.77	10.06	2.68	63.81	0.00	42.86	0.00 145.70
5-Jul-02	12:50	0 970.16	0.00	60.82	10.88	2.61	63.69	0.00	42.86	0.00 145.70
5-Jul-02		0 970.16	0.00	60.81	10.88	2.92	63.62	0.00	42.86	0.00 145.70
5-Jul-02		0 969.95	0.00	60.80		2.68	63.57	0.00	42.86	0.00 145.70
5-Jul-02		0 969.95	0.00	60.81		2.68	63.45	0.00	42.86	0.00 145.70
5-Jul-02		0 970.77	0.00	60.91			63.23	0.00	42.86	0.00 145.70
5-Ju1-02		0 971.58	0.00	61.07			62.97	0.00	42.86	0.00 145.70
5-Ju1-02		0 971.99	0.00	61.18			62.98	0.00	42.86	0.00 145.70
5-Jul-02	13:24	BJ coiled t	ubing c	ommence	d pull	ing ou	t of ho	ole.		

()



APPENDIX B

Bottomhole Pressure/Temperature Gauge Data (digital format)

✓ Disk 1 : P2 Gauge-Expro Data.zip

P2 EMR.txt	Master Memory Gauge (pressure - psia, temp - °F)
P2 Interface.txt	SRO Interface Gauge (pressure - psia, temp - °F)
P2 SRO-Mem.txt	SRO Memory Gauge (pressure - psia, temp - ºF)

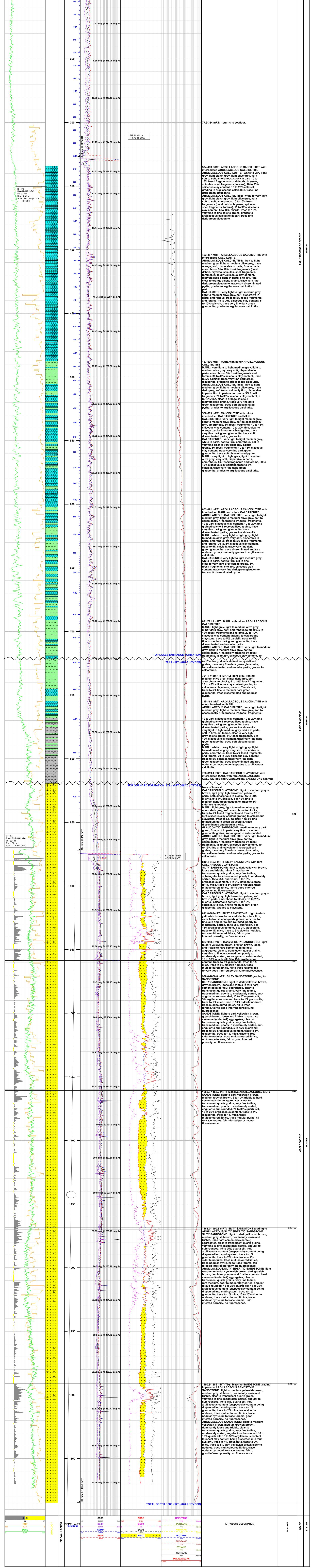
Disk 2 : P2 Temperature Log.zip

P2 Temperature Log.txt

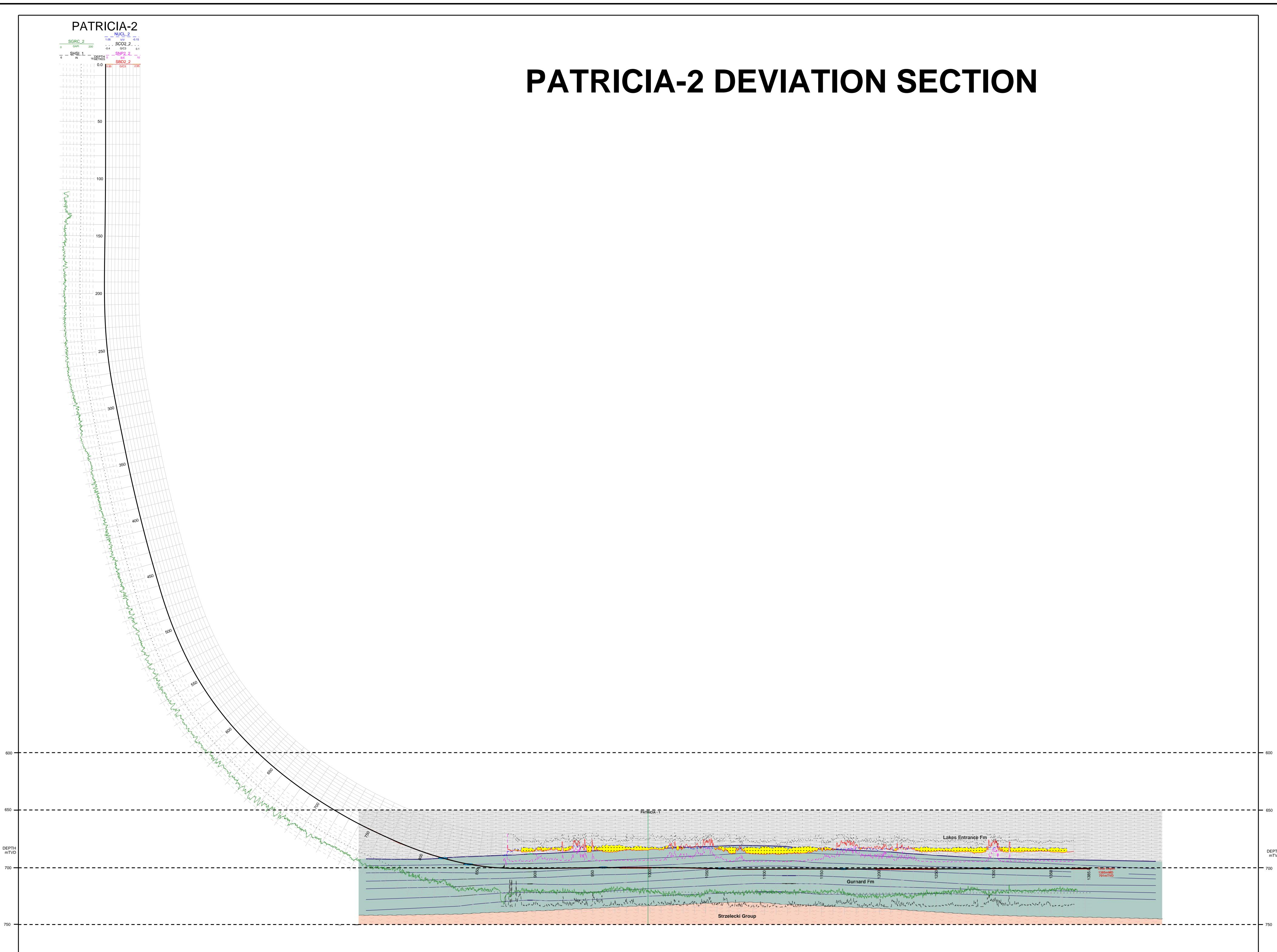
Temperature Log Data (temp - °C)



		COMPOSITE PATR	WELL LOG				
BASIN : OFFSHORE GIPPSLAND BASIN	ATER DEPTH : 52.5 m (BLAT) 53.1 m (MSL) ROTARY TABLE : 25 m (LAT) NB: LAT is 0.6 BMSL	TD REACHED : RIG RELEASE : TOTAL DEPTH :	16:00hrs, 20 June 2002 D1:00hrs, 28 June 2002 D0:45hrs, 09 July 2002 1385 mRT (Driller) 676.2 mTVDSS (Driller) Completed - Production Well	RIG : DRILLING CONTRACTOR : WIRELINE LOGS : MWD : MUD LOGGING : DRILLING METHOD :	Ocean Bounty Diamond Offshore Sperry Sun Baker Hughes Inteq Horizontal Development		
SEISMIC STATION : SURFACE: Baleen 3D 2000, Inline 403, Xline 3688 WELLSITE GEOLOGISTS : P. Boothby/R. Tolliday		DRAFTED BY :	C.Ellis/M.Gunson	cc	OMPILED / INTERPRETED BY : R.Tolliday/M.G FILENAME:	iunson/M.Adamson	
SUITE RUN No. LOG	DATE	FEV INTERVAL (m)	VD LOGS MUD TYPE SALINITY (mg/l) DENSITY (g/cm) VISCOSITY (sec/qt)	Rm (ohmm) at Deg C	Rmf (ohmm) Rmc (ohmm) MAX BHT at Deg C TEMP °C	CIRC TIME (mins) TIME SINCE CIRC (hrs)	
1 DGR/EWRP4/DM/DDS (8") 2 DGR/EWRP4/DM/DDS (8") 3 DGR/EWRP4/SLD/CNP/PM (6-3/4")	21/06/02 25/06/02 28/06/02	334 - 884 KCI / I	Atter / Hi-Vis /1.06/100 PHPA / Glycol 35000/1.08/154 Flo-Pro 72000/1.12/60 // // // //	n/a 0.18 @ 22 0.10 @ 19.4 (n/a n/a 17 0.12 @ 22 0.28 @ 22 53 0.09 @ 19.4 0.06 @ 19.4 47	n/a n/a n/a	
	IID SAMPLES VOLUME RECOVERY			NG RECORD	FORMATION SAMPLES TYPE (mRT)	SAMPLING INTERVAL (m)	
SUITE/RUN - SAMPLE NO. DEPTH (mRT) TYPE n/a			BIT SIZE (mm) INTERVAL (mm) SIZE (mm) 914 77.5 - 111.5 761 x 508 444 111.5 - 334 340 311 334 - 884 244 216 884 - 1385 168	SHOE DEPTH (mRT) 111.5 327.1 872.4 1384.51	Cuttings 334 - 500 Cuttings 500 - 620 Cuttings 620 - 640 Cuttings 640 - 670 Cuttings 670 - 850 Cuttings 850 - 890	5 - 10 5 10 5 10 5 10 5	
No. CHOKE DEPTH (mm) OIL	DUCTION TEST RECOVERY / FLOW GAS COND. WATER	GOR	CONVENTIONAL CORES Number INTERVAL CUT (m) n/a	(m) (%)	Cuttings 890 - 1380 Cuttings 1380 - 1389 SIDEWALL CORING SUMMAR Due Nu Shet	5 5	
1 no choke, max. flow 896.91 - 1385 n/a <td>28.2 MMscf/d n/a n/a</td> <td>n/a LITHOLOGY ACCESSORIES</td> <td>FOSSILS HYDROCARBON INDICATIONS</td> <td></td> <td>Run No. Shot Recovered N/a Sample Empty</td> <td>Lost Misfired</td> <td>]</td>	28.2 MMscf/d n/a n/a	n/a LITHOLOGY ACCESSORIES	FOSSILS HYDROCARBON INDICATIONS		Run No. Shot Recovered N/a Sample Empty	Lost Misfired]
CONGLOMERATE SANDSTONE SITSTONE CLAYSTONE/SHALE MARL SIDERITE DOLOMITE		G GLAUCONITE ↔ PYRITE C CHERT COAL / -C CARBONACEOUS MATTER MICACEOUS © Q QUARTZ F FELDSPAR L LITHIC FRAGMENTS	FORAMINIFERA (GENERAL) IVE OIL SHOW IN CORE, CUTTINGS, MUD INOCERAMUS HYDROCARBON CUT OLITHS / ODIDS (GENERAL) HYDROCARBON FLUORESCENCE RADIOLARIA US	 SIDEWALL CORE NO RECOVERY ■ MECHANICAL SIDEWALL CORE ■ MO RECOVERY CASING SHOE CASING CEMENT PLUG 	L LOST SEAL INTERV S SUPERCHARGE	LE SS JCTION TEST	
SGRC SGRC <th< th=""><th>SEMP 0.2 OHIMM 2000 0 SESP 0.2 OHIMM 2000 0.95 0.2 OHIMM 2000 0.95 0.2 OHIMM 2000 0.95</th><th>NUCL VW SCO2 G/C3 SBD2 G/C3</th><th>TOTALAVEGAS 0.0001 % 10 METHANE 1 00000 1 - ETHANE 1 - - 1 - - 1 - - 1 - - 1 - - 0.1 - - 0.1 - - 0.1 - - 10 - - 10 - - 10 - - 10 - - 10 - - 10 - - 10 - - 10 - - 10 - - 10 - - 10 - - 10 - - 10 - - 10 - - 10 -<</th><th></th><th>DLOGY DESCRIPTION</th><th>BIOZONE</th><th>System</th></th<>	SEMP 0.2 OHIMM 2000 0 SESP 0.2 OHIMM 2000 0.95 0.2 OHIMM 2000 0.95 0.2 OHIMM 2000 0.95	NUCL VW SCO2 G/C3 SBD2 G/C3	TOTALAVEGAS 0.0001 % 10 METHANE 1 00000 1 - ETHANE 1 - - 1 - - 1 - - 1 - - 1 - - 0.1 - - 0.1 - - 0.1 - - 10 - - 10 - - 10 - - 10 - - 10 - - 10 - - 10 - - 10 - - 10 - - 10 - - 10 - - 10 - - 10 - - 10 - - 10 -<		DLOGY DESCRIPTION	BIOZONE	System
BIT #1RR SMITH DSJC Iv:: 77.5 m Ru:: 34 m 508 mm (26') bit - W/761 mm (36') H.O. 70 - BIT #2 56curity DBSxTIC In:: 11.5 m Ru:: 22.5 m Size: 444 mm (17.5'') 100 100 110 100 110 100 110 100 110 120 - 110 120 - 110 120 - 110 120 - 110 120 - 110 120 - 110 120 - 110 120 - 110 120 - 110 120 - 110 120 - 110 120 - 110 120 - 120 130 - 140 150 150 100 -	Line 2007 Line 2007						







PATRICIA-2 DEVIATION SECTION

Gurnard Fm www.whater / m/m www. Ma NN ANLAN MANNA MANA MANA MAN Strzelecki Grou

